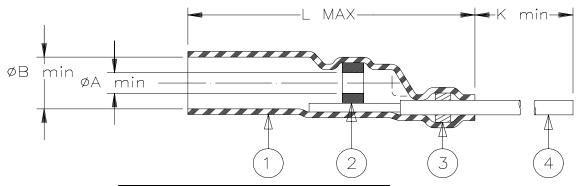
SPECIFICATION CONTROL DRAWING



		"XY" Wire Gauge (AWG)							
Product Revisions		Product Dimensions					Cable Dimensions		
Product Names		L	А	В	K		D	F	M±0.5
		max	min	min	min				(M±0.02)
							0.6	0.3	
B-801-62	F	17.5	1.4	2.8	150	22	(0.025)	(0.015)	5
B-801-64	F	(0.690)	(0.055)	(0.110)	(5.900)	24	to	to	(0.200)
B-801-66	G					26	2.4	1.3	
							(0.095)	(0.050)	

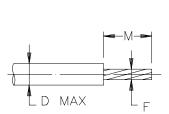
MATERIAL

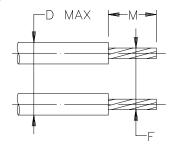
- 1. INSULATION SLEEVE: Heat-shrinkable, radiation cross-linked modified polyvinylidene fluoride. Transparent blue.
- 2. SOLDER PREFORM WITH FLUX:
 - SOLDER: TYPE Sn63 per ANSI J-STD-006.
 - FLUX: TYPE ROL1 per ANSI J-STD-004.
- 3. MELTABLE RING: Thermally stabilized thermoplastic. Color: red.
- 4. CONDUCTOR LEAD: Raychem 55A0111-XY in accordance with MIL-W-22759/32 AWGXY (see table) stranded tin plated copper wire. Color: white.

APPLICATION

- 1. These controlled soldering devices are designed to terminate with a stranded extension lead:
 - -A metallic pin or
 - -the primary of a coaxial cable or
 - -one or several tin or silver plated wire(s), having an insulation rated for at least +125°C.
- 2. Temperature range: -55°C to +150°C.
- 3. Install using Raychem-approved convection or infrared tools in accordance with Raychem installation procedure RPIP-825-00.

For best results, prepare the wire(s) as shown:





Rovcham		DEVICES	200 Constitution Daine		TITLE: SOLDERSLEEVE* DEVICE EXTENSION				
		D DIMENSIONS ARE BETWEEN BRACKET		DOCUMENT NO	DOCUMENT NO.: B-801-6X				
TOLERANCES: 0.00 N/A 0.0 N/A 0 N/A	drawing		eserves the right to amend this any time. Users should e suitability of the product for ation.	D	DCR NUMBER: D981701		REPLACES: B8016X		
		DATE: 16-Oct-98	REV.: SEE TABLE	DOC ISSUE: 3	SCALE: NONE	SIZE: A	SHEET: 1 of 1		

If this document is printed it becomes uncontrolled. Check for the latest revision.

SPECIFICATION CONTROL DRAWING

*A trademark of Raychem Corporation.

Raychem THERMOI DEVICE			$\begin{array}{c} 3 \\ N \end{array}$	Raychem Corporation 00 Constitution Drive Menlo Park, CA 94025 JSA	EVICE EX	TENSION		
UNLESS OTHERWISE SPECIFIED DIMENSIONS ARE IN MILLIMETERS. INCHES DIMENSIONS ARE IN BETWEEN BRACKETS.				DOCUMENT NO.: B-801-6X				
TOLERANCES: 0.00 N/A 0.0 N/A 0 N/A	ANGLES: N ROUGHNE: MICRON	drawing at any time. Users should		D	DCR NUMBER: D981701		REPLACES: B8016X	
DRAWN BY: DAT R. MAPALO 1		E: 6-Oct-98	REV.: SEE TABLE	DOC ISSUE:	SCALE: NONE	SIZE: A	SHEET: 1 of 1	

If this document is printed it becomes uncontrolled. Check for the latest revision.

X-ON Electronics

Largest Supplier of Electrical and Electronic Components

Click to view similar products for Solder & Shield Tubing category:

Click to view products by TE Connectivity manufacturer:

Other Similar products are found below :

CTC-0062-20-9/5-9 CTC-0062-22-9/5-9 650076N001 680441-000 D-150-0331CS2902 D-181-1222-90/9CS2800 D-300-01CS1108 982127-1 D-436-0127CS391 D-436-0182CS246 D-436-37CS2651 D-436-58CS246 D-436-61CS246 D-436-82-CS2621 D-659-0087 D-750-0005CS2493 E53797N001 S200-2-01 S200-4-00CS2904 LSS-81-16AA-CS5575 S063-2-9036-22CS2677 S063-3-01CS293 S063-3-9036-20CS2677 S063-3-9036-22CS2677 S063-4-9036-20CS2677 S063-5-9036-22CS2677 CC1525-000 CTA-0025 CTA-0025CS072 D-108-01CS227 D-108-07CS436 D-128-0010 D-141-0108CS404 D-142-51-202-7754 D-144-41CS1371 D-150-0231-NRCS2896 B-801-18-01 B-801-58 515-9 C67137-000 D-436-36CS2908 D-436-37CS2908 D-436-52CS246 D-436-83CS2705 D-438-0102 LSS-26-8A 427243-000 D-106-2012 D-300-08CS1108 UWCS-2U/7.6-1C/5.8