"TnT" - Thinnet Transceiver

Complete "On-Board" Thinnet Solution











Product Features:

- Compliant with ANSI/IEEE802.3 and ISO8802-3 Standards for Thin Net
- Low Power Transceiver Chip and High Efficiency DC/DC Converter.
- Contains all Thin Net Transceiver Functions in a Single 20-pin Package.
- Squelch Circuits on All Signal Inputs to Eliminate Noise
- Heartbeat Function Enable/Disable
- Wide Variety of Input Voltages

Part Number	Input Voltage	Vee Ripple (Max. @ 20MHz)	Input Current (max)	Operating Temp.	Storage Temp.	Enable Feature
MD-001HRL	5V ±5%	100mVpp	225mA	0 to 70°C	-40 to +125°C	No
MD-002HRL	5V ±5%	100mVpp	235mA	0 to 70°C	-40 to +125°C	Yes
MD-003HRL	3.3V ±5%	100mVpp	340mA	0 to 70°C	-40 to +125°C	No
MD-004HRL	3.3V ±5%	100mVpp	340mA	0 to 70°C	-40 to +125°C	Yes
MD-012HRL	12V ±5%	100mVpp	110mA	0 to 70°C	-40 to +125°C	No
MD-013HRL	12V ±5%	100mVpp	115mA	0 to 70°C	-40 to +125°C	Yes
MDQ-001HRL	5V ±5%	40mVpp	225mA	0 to 70°C	-40 to +125°C	No

Notes:

- 1. Please contact the factory or representative for individual datasheets or additional information.
- 2. Surface mount options also available.

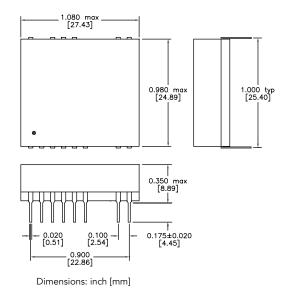
HALO's Commitment to Long Term Availability

The transceiver chip inside of the HALO TnT module is the H83C92. Over the years, the IC industry has either discontinued or announced End of Life (EOL) of the 83C92 ICs traditionally used in Thinnet applications. The IEEE802.3 compliant H83C92 transceiver chip has been developed by HALO to provide long term availability of the TnT module family.

HALO's "TnT" Thin Net Transceiver Modules

Typical Applications:

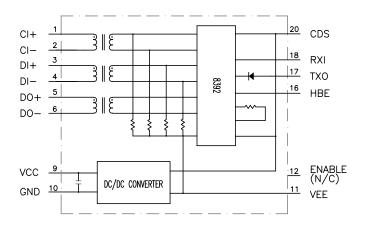
- Backplane Applications
- Network Interface Cards
- 10BASE-T Hub with 10BASE2 Interface
- 10BASE2 Repeaters
- Thin Net Transceivers
- Print Servers
- Applications Requiring "Optional" 10BASE2 Ports



Description of Pin Functions

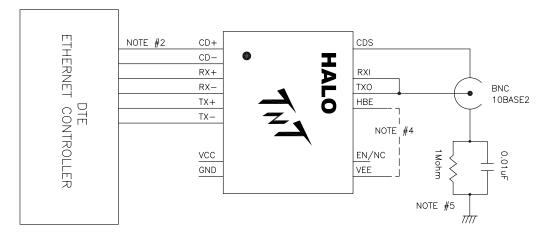
- Pins 1 2 CD± Collision. A balanced 10MHz differential output from the module to the station equipment when a collision is detected, when excessive data occurs (jabber) or during the SQE Test (Heartbeat Test).
- Pins 3 4 RX± Receive Data. A balanced line driver output from the module to the station equipment providing received data detected on the network.
- Pins 5 6 TX± Transmit Data. A balanced line receiver input to the module from the station equipment to drive transmit data onto the network.
 - **Pin 9 VCC ±5%** *Input Supply*. (Please refer to the Module Descriptions)
 - **Pin 10 GND** *Ground*. Ground is referenced to the VCC. (Do not connect this ground to CABLE SHIELD since the COAX SHIELD must be isolated from the station equipment).
 - **Pin 11 VEE Negative Supply**. Nominally -9 volts referenced to coax shield ground.
 - Pin 12 NC No Connection. (Optional Enable feature Module is off when a "0" signal is supplied. Unit is on when floating or a "1" signal is supplied).
 - Pin 16 HBE Heartbeat Enable. This input enables the SQE (also called Heartbeat) Test when connected to (isolated) ground and disables the test when connected to VEE. This pin must be connected to VEE for repeater applications.

- **Pin 17 TXO Network Signal Transmitter.** Connects to the network COAX center conductor through an internal 1N916 diode, and transmits all signals from the MCC to the network.
- **Pin 18 RXI Network Signal Receiver**. Connects to the network COAX center conductor, and receives packet data and detects the collision voltage levels.
- **Pin 20 CDS** *Collision Detect Sense*. Connects directly to the network shield and references the collision detection voltage level.



"TNT" Application Notes

- 1. The HALO Electronics "TNT" family of modules is available with 3.3V, 5V, 8V or 12V input voltages. Care should be taken to connect the module to the correct supply voltage.
- 2. The standard MD series incorporates $1.5k\Omega$ pull-down resistors internally, designed specifically for "on board" applications, not driving a 78Ω load. For applications requiring a 78Ω load the MDQ series is recommended. This series incorporates $1K\Omega$ pull down resistors capable of driving terminated RX and CD lines.
- 3. RXI and TXO (Pins 17 and 18) must be tied together externally at the BNC connector. The 1N916 diode is contained within the TNT module.
- 4. For repeater applications, the SQE Test (Heartbeat Test) must be disabled. This is accomplished by connecting Pin 16 (HBE) to Pin 11 (VEE). For non-repeater applications Pin 16 (HBE) should be connected to isolated ground (CDS). It is not recommended to leave HBE floating.



- 5. A $1M\Omega$, 750 volt minimum resistor to provide a static discharge path from the trunk of the coaxial cable and each DTE is required. Please see paragraph 10.7.2.4 of the IEEE 802.3 standard for more information. A $.01\mu$ F, 500 VAC rms minimum capacitor is also recommended for safety considerations.
- 6. The TNT module should be located as close to the BNC connector as possible. This will assure the lowest shunt capacitance. IEEE 802.3 requires a maximum of 8pF shunt capacitance. Please see paragraph 10.6.3 and Appendix C3.
- 7. A de-coupling capacitor between VCC and GND is helpful to minimize noise on the supply line. A low ESR 0.1µF, 50 volt capacitor is recommended. For repeater applications or noise sensitive applications a simple Pi filter is suggested. For additional Pi filter information please consult the factory.
- 8. Additional surge protection components are recommended for applications where higher voltage static surge is a concern. Please contact the factory for additional information.



HALO® Electronics is a leading supplier of high quality communication magnetics including signal transformers, filters, CMR chokes, PoE power transformers, DC/DC converters, and integrated Ethernet connectors. HALO's leading edge technology solutions are manufactured in ISO9001 and ISO14001 factories offering high quality products at a competitive price.

X-ON Electronics

Largest Supplier of Electrical and Electronic Components

Click to view similar products for LIN Transceivers category:

Click to view products by HALO manufacturer:

Other Similar products are found below:

MC34910G5AC MC34911G5AC MC34912BAC BCM54685EB2KPBG BCM8727CIFBG BCM8742BKFBG MC33911BAC MCH3308TL-E TLE7257SJ BCM54210SB0KMLG CS5536AD B1 MAX13021ASA/V+T BCM8747BKFBG BCM54980C1KFBG
BCM54811SA2IFBG B50210EB1KMLG MC34911BAC MLX80004KLW-BAA-001-SP BCM54210B0IMLG NCV7422MW0R2G
NCV7329MW0R2G MC33662JEFR2 MCP2003B-H/MC MCP2021T-500E/MD MCP2021A-500EMD MCP2050-330E/MQ MCP2050500E/MQ TLE7257SJXUMA1 TLE7259-3GE BCM5248UA4KQMG AMIS30600LIN11RG ATA6614Q-PLQW ATA6625C-GAQW
ATA6626C-PGPW TLE8457ASJXUMA1 TPCA8053-H(T2L1,VM MC33399PEFR2 MC33399PEF MC1488MELG NCN5150DR2G
MAX13021ASA/V+ MAX13020ASA+ NCV7425DW0R2G DF3052BF25V TJA1021T/20/CM,118 TJA1028T/5V0/20,11
NCV7321D12R2G MCP2021P-330E/MD MCP2003B-H/SN MCP2021P-330E/SN