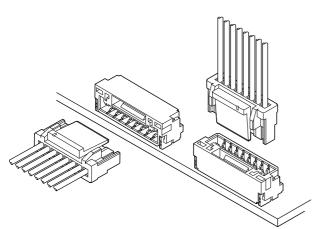


# GH CONNECTOR



# 1.25mm pitch/Disconnectable Crimp style connectors



Developed for PDP, LCD or small electronics equipment.

This low insertion force type connector realizes easier mating operation. The basic concept of the contact part of this connector is equivalent to the performance proven SHL connector.

- Secure locking structure
- Contact lock structure
- Prevention of contact deformation
- Clear engagement click sounds

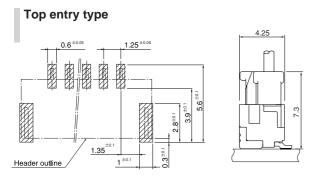
# Specifications —

- Current rating: 1.0 A AC, DC (AWG #26)
- Voltage rating: 50 V AC, DC
- Temperature range: -25°C to +85°C
  - (including temperature rise in applying
  - electrical current)
- Contact resistance: Initial value/ 30 m $\Omega$  max.
  - After environmental tests/ 50 m $\Omega$  max.
- Insulation resistance: 100 MΩ min.
- Withstanding voltage: 500 VAC/minute
- Applicable wire: Conductor size/ AWG #30 to #26
  - Insulation O.D./ 0.76 to 1.0 mm
- \* Refer to "General Instruction and Notice when using Terminals and Connectors" at the end of this catalog.
- \* Contact JST for details.
- \* Compliant with RoHS.

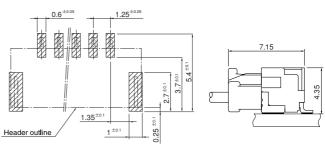
### Standards -

Recognized E60389

### PC board layout and Assembly layout

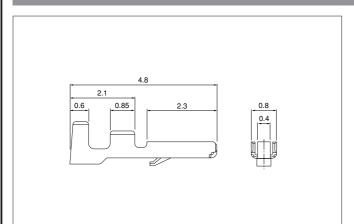


# Side entry type



- Note: 1. The above figure is the figure viewed from the connector mounting side.
  - 2. Tolerances are non-cumulative: ±0.05 mm for all centers.
  - 3. The dimensions above should serve as a guideline. Contact JST for details.

### Contact



Model No.	Applica	ble wire	Insulation O.D.	Q'ty/reel	
Model No.	mm²	AWG#	(mm)	Q ty/reer	
SSHL-002T-P0.2	0.05~0.13	30~26	0.76~1.0	35,000	

### Material and Finish

Phosphor bronze, tin-plated (reflow treatment)

#### RoHS compliance

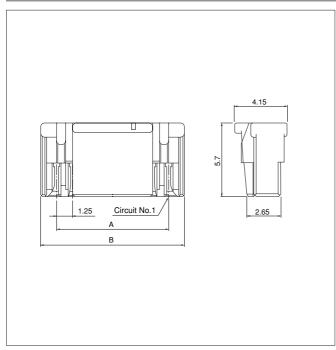
Note: 1. Contact JST for gold-plated product.

2. This contact can be applied only for the GH connector. SSHL-003( )-P0.2 cannot be applied for the GH connector.

Contact	Crimping		Applicator	
Contact	machine	Crimp applicator	Dies	Crimp applicator with dies
SSHL-002T-P0.2	AD KON	MKS-L-10-3	MK/SSHL-002-02	APLMK SSHL002-02
33HL-0021-P0.2	AF-NZIN	_	_	_

# **GH CONNECTOR**

# Housing



	M. J.IN.	Dimensio	Q'ty/	
Circuits	Model No.	Α	В	bag
2	GHR-02V-S	1.25	3.75	3,000
3	GHR-03V-S	2.50	5.00	3,000
4	GHR-04V-S	3.75	6.25	3,000
5	GHR-05V-S	5.00	7.50	3,000
6	GHR-06V-S	6.25	8.75	3,000
7	GHR-07V-S	7.50	10.00	3,000
8	GHR-08V-S	8.75	11.25	3,000
9	GHR-09V-S	10.00	12.50	3,000
10	GHR-10V-S	11.25	13.75	3,000
11	GHR-11V-S	12.50	15.00	3,000
12	GHR-12V-S	13.75	16.25	3,000
13	GHR-13V-S	15.00	17.50	3,000
14	GHR-14V-S	16.25	18.75	3,000
15	GHR-15V-S	17.50	20.00	3,000

#### Material

PBT, UL94V-0, natural (white)

### RoHS compliance

<For reference> As the color identification, the following alphabet shall be put in the underlined part.

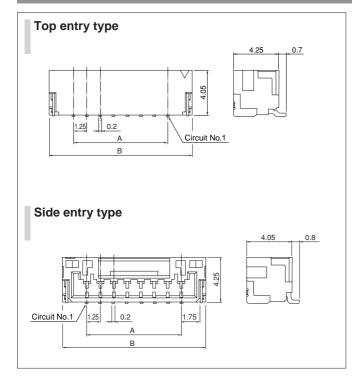
the following alphabet shall be put in the underlined part.

For availability, delivery and minimum order quantity, contact JST.

#### GHR-04V-S

S...natural (white) LE...light blue TR...tomato red K...black
E...blue O...orange L...lemon yellow MG...moss green
DPK...dark pink

### Shrouded header



Circuits	Model No.		Dimensions (mm)		Q'ty/
Circuits	Top entry type	Side entry type	Α	В	reel
2	BM02B-GHS-TBT	SM02B-GHS-TB	1.25	5.75	2,500
3	BM03B-GHS-TBT	SM03B-GHS-TB	2.50	7.00	2,500
4	BM04B-GHS-TBT	SM04B-GHS-TB	3.75	8.25	2,500
5	BM05B-GHS-TBT	SM05B-GHS-TB	5.00	9.50	2,500
6	BM06B-GHS-TBT	SM06B-GHS-TB	6.25	10.75	2,500
7	BM07B-GHS-TBT	SM07B-GHS-TB	7.50	12.00	2,500
8	BM08B-GHS-TBT	SM08B-GHS-TB	8.75	13.25	2,500
9	BM09B-GHS-TBT	SM09B-GHS-TB	10.00	14.50	2,500
10	BM10B-GHS-TBT	SM10B-GHS-TB	11.25	15.75	2,500
11	BM11B-GHS-TBT	SM11B-GHS-TB	12.50	17.00	2,500
12	BM12B-GHS-TBT	SM12B-GHS-TB	13.75	18.25	2,500
13	BM13B-GHS-TBT	SM13B-GHS-TB	15.00	19.50	2,500
14	BM14B-GHS-TBT	SM14B-GHS-TB	16.25	20.75	2,500
15	BM15B-GHS-TBT	SM15B-GHS-TB	17.50	22.00	2,500

### Material and Finish

Contact: Phosphor bronze, copper-undercoated, tin-plated (reflow treatment) Housing: PA 9T, UL94V-0, natural (ivory) Reinforcement: Brass, copper-undercoated, tin-plated

**RoHS compliance** This product displays (LF)(SN) on a label. Note: Contact JST for gold-plated product.

<For reference> As the color identification,

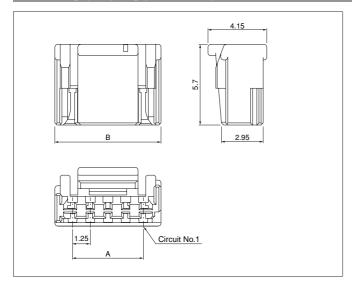
the following alphabet shall be put in the underlined part. For availability, delivery and minimum order quantity, contact JST.

### ex. BM04B-GHS-TBT

S...natural (ivory) LE...light blue TR...tomato red K...black E...blue O...orange L...lemon yellow MG...moss green DPK...dark pink

# **GH CONNECTOR**

## Housing (Keying pattern A)



Circuits	Model No.	Dimensio	Q'ty/	
Circuits		Α	В	bag
2	GHR-02V-2P	1.25	3.75	3,000
4	GHR-04V-2P	3.75	6.25	3,000
5	GHR-05V-2P	5.00	7.50	3,000

Material

PBT, UL94V-0, purple

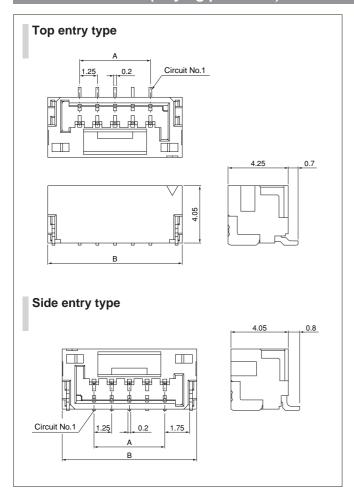
### RoHS compliance

For reference> As the color identification, the following alphabet shall be put in the underlined part. <For reference> For availability, delivery and minimum order quantity, contact JST.

### ex. **GHR-04V-2**P

P...purple (for keying pattern A) HD...dark gray (for keying pattern B)

# Shrouded header (Keying pattern A)



Circuits	Model No.		Dimensions (mm)		Q'ty/
Circuits	Top entry type	Side entry type	Α	В	reel
2	BM02B-GHP-A-TBT	SM02B-GHP-A-TB	1.25	5.75	2,500
4	BM04B-GHP-A-TBT	SM04B-GHP-A-TB	3.75	8.25	2,500
5	BM05B-GHP-A-TBT	SM05B-GHP-A-TB	5.00	9.50	2,500

### Material and Finish

Contact: Phosphor bronze, copper-undercoated, tin-plated (reflow treatment) Housing: PA 9T, UL94V-0, purple

Reinforcement: Brass, copper-undercoated, tin-plated

RoHS compliance This product displays (LF)(SN) on a label.

<For reference> As the color identification,

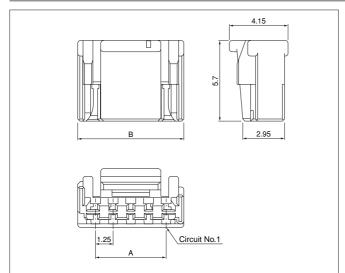
the following alphabet shall be put in the underlined part.

For availability, delivery and minimum order quantity, contact JST.

### BM04B-GHP-A-TBT

P...purple (for keying pattern A) HD...dark gray (for keying pattern B)

# Housing (Keying pattern B)



Circuits	Model No.	Dimension	Q'ty/	
Circuits		Α	В	bag
2	GHR-02V-3HD	1.25	3.75	3,000
4	GHR-04V-3HD	3.75	6.25	3,000
5	GHR-05V-3HD	5.00	7.50	3,000

Material PBT, UL94V-0, dark gray

### RoHS compliance

<For reference> As the color identification,

the following alphabet shall be put in the underlined part.

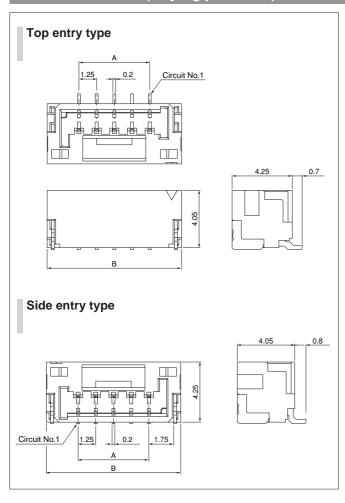
For availability, delivery and minimum order quantity, contact JST.

### GHR-02V-3<u>HD</u>

P...purple (for keying pattern A)

HD...dark gray (for keying pattern B)

# Shrouded header (Keying pattern B)



Circuits	Model No.		Dimensions (mm)		Q'ty/	
	Oircuits	Top entry type	Side entry type	Α	В	reel
	2	BM02B-GHHD-B-TBT	SM02B-GHHD-B-TB	1.25	5.75	2,500
	4	BM04B-GHHD-B-TBT	SM04B-GHHD-B-TB	3.75	8.25	2,500
	5	BM05B-GHHD-B-TBT	SM05B-GHHD-B-TB	5.00	9.50	2,500

### Material and Finish

Contact: Phosphor bronze, copper-undercoated, tin-plated (reflow treatment) Housing: PA 9T, UL94V-0, dark gray Reinforcement: Brass, copper-undercoated, tin-plated

RoHS compliance This product displays (LF)(SN) on a label.

Note: Contact JST for gold-plated products.

As the color identification, <For reference>

the following alphabet shall be put in the underlined part.

For availability, delivery and minimum order quantity, contact JST.

### ex. BM04B-GHHD-B-TBT

P...purple (for keying pattern A)

HD...dark gray (for keying pattern B)

# **X-ON Electronics**

Largest Supplier of Electrical and Electronic Components

Click to view similar products for Headers & Wire Housings category:

Click to view products by JST manufacturer:

Other Similar products are found below:

95000-104TRLF 10135584-644402LF DF62W-EP2022PCA 95000-106TRLF DF62W-2022SCA DF62W-EP2022PC 2203348 DF62W-2022SC 1084018 1029039 1084017 802-10-012-10-002000 1112640 1112639 891-007-9SS-BST1T 000-34000 0008550134 0009482033 0009507031 57102-F02-18ULF 57102-S06-03LF 57202-S52-04LF PCN6-15S-2.5E 0039019024 58102-G61-06LF 582553-1 0009485154 0009508121 0022285053 0050291907 018731A LY20-4P-DT1-P1E-BR 02.125.8002.8 60101931 60598-1 (Cut Strip) M1625-3R/100 61062-3 61082-181009 CSU011177004 636-1427 638009-1 641938-9 641991-4 644168-1 644827-2 647662-1 65039-019ELF 65692-001LF 65781-018 65781-047