SynJet® 48W Downlight Cooler

SynJet cooling technology provides the most reliable thermal management solution available. This LED cooler has been developed by Nuventix for cooling downlight modules and arrays.

- Cools up to 48 W4
- Reliable 100K Hours Lifetime
- **Energy Efficient**

- 5 yr Warranty
- Small Form Factor
- **Quiet Low Acoustics**



Specifications¹

Thermal & Acoustic

Thermal & Acoustic						
SynJet Setting ²	Θs-a ³	TDP ⁴ (W)	SPL (dBA) ⁵	Wire Connections		
High Performance	0.63	48	30	Red to +VDC Black & Blue to Ground	+VDC GND	
Standard	0.75	40	22	Red to +VDC Black only to Ground	+VDC GND	
Silent	0.94	32	19	Red to +VDC Black & Purple to Ground	+VDC GND	
PWM at 100% duty cycle	0.63	48	30	Red to +VDC Black only to Ground Blue to PWM Signal	+VDC GND PWM	

Electrical

2	Voltage	Current (mA) ⁶			Voltage	Current (mA) ⁶				
SynJet Setting ²	(VDC) +/- 10%	lmin	lavg	lpeak	Pavg (mW)	(VDC) +/- 10%	lmin	lavg	lpeak	Pavg (mW)
High Performance	5		90	180	450	12	10	58	116	700
Standard		20	70	140	350			46	92	550
Silent		20	80	160	400			50	100	600
PWM at 100% duty cycle			90	180	450			58	116	700

Environmental

All Settings	Min	Max	Units	Conditions
Operating Temperature	-40	70	°C	Air temperature surrounding cooler
Storage Temperature	-50	95	°C	Air temperature surrounding cooler
Storage Altitude		15K	m	Above sea level
Operating Relative Humidity	5	95	%	Non-condensing
Weight		600	g	SynJet with Heatsink
Reliability		100K	hrs	L10 @ 60°C
Regulatory Compliance				RoHS, UL, FCC Part 15 Class B, CE

All values are typical at 25°C unless otherwise stated.

⁶ The SynJet has a time varying current. The current waveform is sinusoidal and the average current (lavg) is used to calculate the average power consumption (Pavg) at nominal input voltage (VDC). See the Electrical section in the Product Design Guide for a detailed explanation.



Phone: 512-382-8101 www.nuventix.com

MKTG-DOC-00097 Revision

A01 Jan 2011

² The Level Select model should be used for discrete performance settings. Follow the instructions in the Product Design Guide for adjusting settings.

³ Thermal resistance values are given as reference only and are measured in free air without airflow obstructions. Thermal resistance is measured from the bottom middle of the heat sink to ambient air measured at the inlet to the SynJet, with a heat source at least 15cm² using the 48W reference heat sink. Actual thermal performance may vary by application and final product design should be tested to assure proper thermal performance.

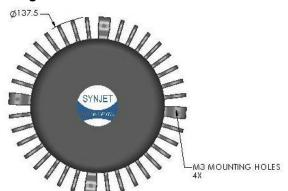
Thermal Design Power is based on a 30°C temperature rise of heat sink mounting surface above ambient temperature around cooler.

⁵ Sound Pressure Level is measured at 1 meter distance per ISO 7779.

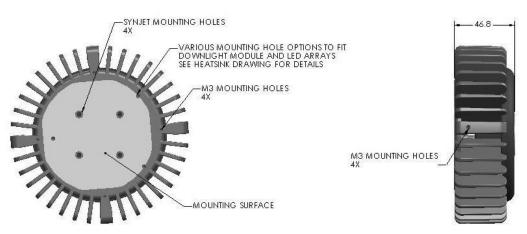
PRODUCT DATASHEET

Mechanical

SynJet Cooling Solution shown with HSSLS-CALCL-008

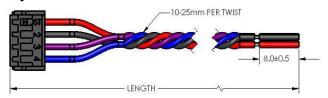






All dimensions are nominal and in mm unless otherwise stated. See product drawings for more detail.

SynJet Wire Harness



Connector Pinout

Pin	Wire Color	Symbol	Description
1	Red	+VDC	5 V or 12 V depending on model
2	Black	GND	Ground
3	Purple	CTRL2	Input for Level Select model Status signal for PWM model
4	Blue	CTRL1	Input for Level Select model PWM input for PWM model

Part Numbers

Part Number	Description	Notes
SSSLS-CM005-008	SynJet, ZFlow 100 Cooler, Level Select, 5V, Black	Configurable to discrete performance settings
SSSLS-CM005-009	SynJet, ZFlow 100 Cooler, PWM, 5V, Black	Use with PWM input to control performance setting
SSSLS-CM012-017	SynJet, ZFlow 100 Cooler, Level Select, 12V, Black	Configurable to discrete performance settings
SSSLS-CM012-018	SynJet, ZFlow 100 Cooler, PWM, 12V, Black	Use with PWM input to control performance setting
HSSLS-CALCL-008	Heatsink, 48W, No Lower Fins, Philips Fortimo and Lexel, Silver	Contact sales for other heatsink options
HSSLS-CALBL-003	Heatsink, 48W, Philips Fortimo and Lexel, Black	Contact sales for other heatsink options
WALLS-C4150-001	Wire Harness, 4-Wire, 150 mm Length	Contact sales for other wire harness options
WALLS-C4600-001	Wire Harness, 4-Wire, 600 mm Length	Contact sales for other wire harness options

Nuventix reserves the right to make changes to the products or information contained herein without notice. No liability is assumed as a result of their use or applications. For additional information, please contact Nuventix directly.



X-ON Electronics

Largest Supplier of Electrical and Electronic Components

Click to view similar products for Heat Sinks - LED category:

Click to view products by Nuventix manufacturer:

Other Similar products are found below:

LMH020-HS00-0000-000002 LRS180150CB LRS200100TW LRS200100TWK LRS285200TW 684S4ST2 LM310-003A99DN LMH020-HS00-0000-0000081 LRS180150CBK LRS285200TWK 098011G ATS-58000-C1-R0 ATS-58001-C1-R0 ATS-58002-C1-R0 ATS-58003-C2-R0 ATSEU-077A2-C1-R1 ATSEU-077A2-C2-R0 ATSEU-077A2-C5-R0 ATSEU-077A-C3-R0 ATSEU-077A-C4-R0 ATSEU-077A-C4-R0 ATSEU-077A-C6-R0 ATSEU-077B-C1-R0 ATSEU-077C-C2-R0 ATSEU-077C-C3-R0 ATSEU-077C-C4-R0 ATSEU-077C-C5-R0 ATSEU-077C-C6-R0 ATSEU-077D-C1-R0 ATSEU-077D-C2-R0 ATSEU-077D-C3-R0 ATSEU-077D-C4-R0 ATSEU-077D-C5-R0 ATSEU-077D-C6-R0 ATSEU-109-C1-R0 ATSEU-109-C2-R0 ATSEU-110-C1-R0 ATSEU-110-C2-R0 LMH020-HS00-0000-0000001 LMH020-HS00-0000-0000001 LMH020-HS00-0000-0000001 LMR020-HS02-0000-0000001 PG1W-12-60-L3BN 45-4586 180289-0000 HSSLS-CALCL-008