

T-1 (3mm) BI-LEVEL LED INDICATOR

P/N: L-710A8EB/1I1GD

HIGH EFFICIENCY RED

GREEN

Features

- •PRE-TRIMMED LEADS FOR PC MOUNTING.
- ●I.C. COMPATIBLE.
- •BLACK CASE ENHANCES CONTRAST RATIO.
- •HIGH RELIABILITY LIFE MEASURED IN YEARS.
- •WIDE VIEWING ANGLE.
- •UL RATING: 94V-0.
- •HOUSING MATERIAL: TYPE 66 NYLON.
- RoHS COMPLIANT.

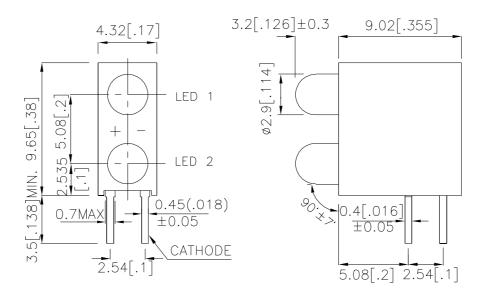
Description

The High Efficiency Red source color devices are made with Gallium Arsenide Phosphide on Gallium Phosphide Orange Light Emitting Diode.

The Green source color devices are made with Gallium Phosphide Green Light Emitting Diode.

Package Dimensions

LED 1: L-710A8ID(RED) LED 2: L-710A8GD(GREEN)



Notes:

- 1. All dimensions are in millimeters (inches).
- 2. Tolerance is $\pm 0.25 (0.01")$ unless otherwise noted.
- 3. Lead spacing is measured where the leads emerge from the package.
- 4. Specifications are subject to change without notice.

SPEC NO: DSAF4353 REV NO: V.3 DATE: APR/10/2006 PAGE: 1 OF 4
APPROVED: J. Lu CHECKED: Allen Liu DRAWN: Y.L.LI

Kingbright

Selection Guide

Part No.	Dice	Lens Type	lv (mcd) [2] @ 10mA		Viewing Angle [1]
			Min.	Тур.	2 θ 1/2
L-710A8EB/1I1GD	HIGH EFFICIENCY RED (GaAsP/GaP)	RED DIFFUSED	12	25	40°
	GREEN (GaP)	GREEN DIFFUSED	8	20	40°

1. 01/2 is the angle from optical centerline where the luminous intensity is 1/2 the optical centerline value. 2.Luminous Intensity / Luminous Flux: +/-15%.

Electrical / Optical Characteristics at Ta=25°C

Symbol	Parameter	Device	Тур.	Max.	Units	Test Conditions
λpeak	Peak Wavelength	High Efficiency Red Green	627 565		nm	IF=20mA
λD[1]	Dominant Wavelength	High Efficiency Red Green	625 568		nm	IF=20mA
Δλ1/2	Spectral Line Half-width	High Efficiency Red Green	45 30		nm	I==20mA
С	Capacitance	High Efficiency Red Green	15 15		pF	VF=0V;f=1MHz
V _F [2]	Forward Voltage	High Efficiency Red Green	2.0 2.2	2.5 2.5	V	I==20mA
lR	Reverse Current	High Efficiency Red Green		10 10	uA	VR = 5V

- Notes: 1. Wavelength: +/-1nm.
- 2. Forward Voltage: +/-0.1V.

Absolute Maximum Ratings at Ta=25°C

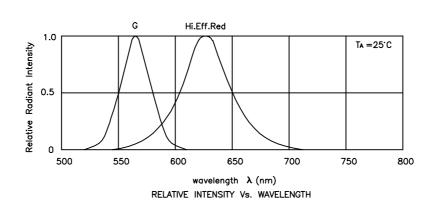
Parameter	High Efficiency Red	Green	Units		
Power dissipation	105	105	mW		
DC Forward Current	30	25	mA		
Peak Forward Current [1]	160	140	mA		
Reverse Voltage	5	V			
Operating/storage Temperature	-40°C To +85°C				
Lead Solder Temperature [2]	260°C For 3 Seconds				
Lead Solder Temperature [3]	260°C For 5 Seconds				

Notes:

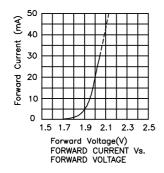
- 1. 1/10 Duty Cycle, 0.1ms Pulse Width.
- 2. 2mm below package base.
- 3. 5mm below package base.

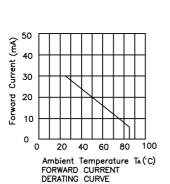
SPEC NO: DSAF4353 **REV NO: V.3** DATE: APR/10/2006 PAGE: 2 OF 4 APPROVED: J. Lu CHECKED: Allen Liu DRAWN: Y.L.LI

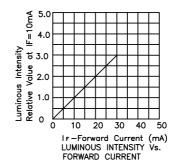
Kingbright

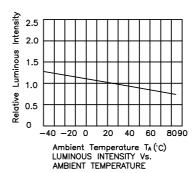


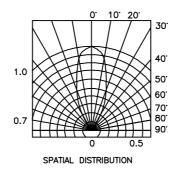
L-710A8EB/1I1GD High Efficiency Red







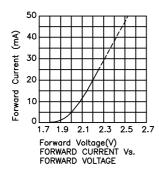


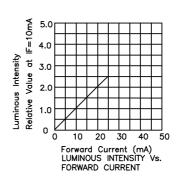


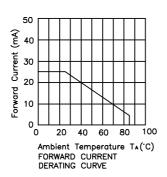
SPEC NO: DSAF4353 REV NO: V.3 DATE: APR/10/2006 PAGE: 3 OF 4
APPROVED: J. Lu CHECKED: Allen Liu DRAWN: Y.L.LI

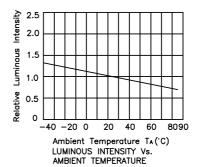
Kingbright

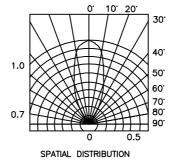
Green











SPEC NO: DSAF4353 **REV NO: V.3** DATE: APR/10/2006 PAGE: 4 OF 4 **CHECKED: Allen Liu** DRAWN: Y.L.LI

APPROVED: J. Lu

X-ON Electronics

Largest Supplier of Electrical and Electronic Components

Click to view similar products for LED Panel Mount Indicators category:

Click to view products by Kingbright manufacturer:

Other Similar products are found below:

607-1312-310F 607-3232-140F 6091M1-24V 6091M5-24V 6091M7-24V 821-0331-503 FL2870C8R FL2950WL7B FL589WL8R

Q6P3BXXB12E H8630FBBA3 MPC5ADW6.0 DX1091GN NL177WL3G NL276C3G NL2950BWL3G NL2950CWL2R NL589WL2R

NL67C3G NL67C3R 2191L1-12V PB22SIOL0RG PB22SPPM41R PB22SPPM61R LE177C5B LH1048BSWL3702 LH1048BWL3702

LH382A LHM62B SSI-LXH387USBD-150 SSI-LXH9ZIC40587 SSP-LXS110818BA FL2950BWL7R FL2950WL7R FL2951WL8G

FL2951WL8R FL589C7R FL67C7R FL67WL8G 2191QU7-24V 2191U1-12V 2191U5-12V 2191U5-6V 2191U7-12V 249-4167-3734-504F Q6P5BXXG02E 3990A7 5110F3-12V MPC5BCW18.0 556-1237-801F