# Conformal Coatings

# Technical Data Sheet





# **DCA**

# **Modified Silicone Conformal Coating (SCC3)**

DCA is a flexible, transparent and unique modified silicone conformal coating specifically designed for the protection of electronic circuitry. It has been formulated to meet the highest defence standards in both Europe and the United States. It holds approvals including the British Ministry of Defence (MOD) DEF-STAN 59/47 Issue 4, and Underwriters Laboratories UL746C-QMJU2.

- Can be cured at ambient or elevated temperatures; optimum properties achieved by heat curing
- Heat-cured coating is resistant to many solvents used within aerospace and automotive industries
- Suitable for use at temperature extremes; very wide operating temperature range
- Can be reworked using specialist removal product, Electrolube CCRG

Approvals RoHS-2 Compliant (2011/65/EU): Yes

UL746C-QMJU2: Approved File Number: E138403

DEF-STAN 59/47 (Issue 4): Yes

IPC-CC-830: Meets approval

NATO Stock Numbers: 6850996642823 (DCA05L) 6850992530057 (DCA200H)

**Liquid Properties** Appearance: Clear Pale Straw

 Density @ 20°C (g/ml):
 0.97 (Bulk), 0.78 (Aerosol)

 VOC Content:
 63% (Bulk) 73% (Aerosol)

 Flash Point:
 27°C (Bulk), <23°C (Aerosol)</td>

 Solids content:
 37% (Bulk), 27% (Aerosol)

Viscosity @ 20°C (mPa s): 180 - 250 (Bulk) Touch Dry: 50 - 55 minutes

Recommended Curing Schedule\*: 2 Hours @ 20°C followed by: 2 - 24 Hours @ 90°C to 120°C

\*(Maximum Solvent Resistance Achieved @ 120°C; Ambient Curing Schedule: 24 Hours @ 20-25°C)

Coverage @ 25 µm: 14.8m² per litre (Bulk), 2.16m² (200ml Aerosol)

Cured Film Coating Colour: Colourless

Operating Temperature Range: -70°C to +200°C

Flammability: UL94 V-1

Thermal Cycling (IPC-CC-830): Meets approval

Coefficient of Expansion: 90ppm
Dielectric Strength: 90 kV/mm
Dielectric Constant: 3.95 @\_1 MHz

Insulation Resistance: 1 x 10 Ohm (DEF-STAN 59/47)

Dissipation Factor (@1 MHz, 25°C): 0.037

Moisture Resistance (IPC-CC-830): Meets approval

#### Copyright Electrolube 2013

All information is given in good faith but without warranty. Properties are given as a guide only and should not be taken as a specification.

Electrolube cannot be held responsible for the performance of its products within any application determined by the customer, who must satisfy themselves as to the suitability of the product.

Ashby Park, Coalfield Way, Ashby de la Zouch, Leicestershire LE65 1JR T +44 (0)1530 419 600 F +44 (0)1530 416 640 BS EN ISO 9001:2008 Certificate No. FM 32082





<u>Description</u>	<u>Packaging</u>	Order Code	Shelf Life
DCA Conformal Coating	200ml Aerosol	DCA200ML	36 Months
	1 Litre Bulk	DCA01L	48 Months
	5 Litre Bulk	DCA05L	48 Months
Conformal Coating Thinners	1 Litre	DCT01L	36 Months
	5 Litre Bulk	DCT05L	36 Months
Conformal Coating Removal Gel	1 Litre Bulk	CCRG01L	36 Months

# **Directions for Use**

DCA can be sprayed, dipped or brushed. The thickness of the coating depends on the method of application (typically 25-75 microns). Temperatures of less than 16°C or relative humidity in excess of 75% are unsuitable for the application of DCA. As is the case for all solvent based conformal coatings, adequate extraction should be used (refer to MSDS for further information).


Substrates should be thoroughly cleaned before coating. This is required to ensure that satisfactory adhesion to the substrate is achieved. Also, all flux residues must be removed as they may become corrosive if left on the PCB. Electrolube manufacture a range of cleaning products using both hydrocarbon solvent and aqueous technology. Electrolube cleaning products produce results within Military specification.

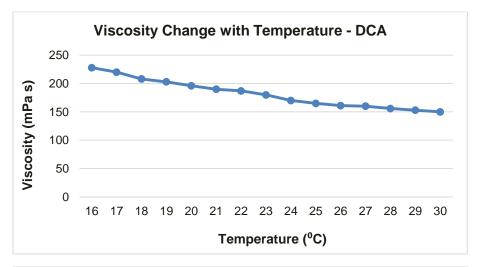
## Spraying - Bulk

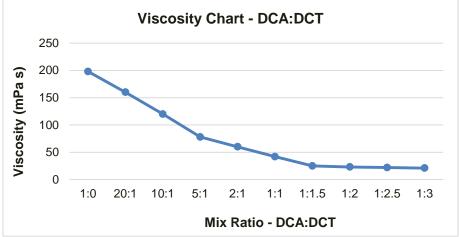
DCA needs to be diluted with the appropriate thinners (DCT) before spraying. The optimum viscosity to give coating quality and thickness depends on the spray equipment and conditions, but normally a dilution ratio of 2:1 (DCA:DCT) is required. Suitable spray viscosity is typically 50-80mPa s. If bulk coating material has been agitated, allow to stand until air bubbles have dispersed. DCA is suitable both for use in manual spray guns and selective coating equipment.

The selected nozzle should enable a suitable even spray to be applied in addition to suiting the prevailing viscosity. The normal spray gun pressure required is 274 to 413 kPa (40 - 60 lbs/sq.inch). After spraying, the boards should be placed in an air-circulating drying cabinet following the curing schedule highlighted on page 4/5.









## **Spraying - Aerosol**

When applying DCA in aerosol form care must be taken to ensure the can is not shaken before use. Shaking the can will introduce excessive air bubbles and will give a poor coating finish.

The can should be held at 45°, and 200mm from the substrate to be coated. The valve should then be depressed when the can is pointing slightly off target and moved at about 100mm/s across the target. To ensure the best coating results are achieved try to use a smooth sweeping motion with small overlap for successive rows.

## Copyright Electrolube 2013

All information is given in good faith but without warranty. Properties are given as a guide only and should not be taken as a specification.

Electrolube cannot be held responsible for the performance of its products within any application determined by the customer, who must satisfy themselves as to the suitability of the product.

Ashby Park, Coalfield Way, Ashby de la Zouch, Leicestershire LE65 1JR T +44 (0)1530 419 600 F +44 (0)1530 416 640 BS EN ISO 9001:2008 Certificate No. FM 32082





To ensure penetration of the coating beneath the components and in confined spaces, spray the assembly from all directions to give an even coating. After spraying, the boards should be placed in an air-circulating drying cabinet following the curing schedule highlighted on page 4/5.

# **Dip Coating**

Ensure that the coating material in the container has been agitated thoroughly and has been allowed to stand for at least 2 hours for all the air bubbles to disperse.

Conformal Coating Thinners (DCT) should be used to keep the DCA coating at a suitable viscosity for dipping (180 – 250mPa s @ 20°C). DCT is added periodically as the solvent evaporates. The viscosity should be checked using a viscosity meter or "flow cup". The board assemblies should be immersed in the DCA dipping tank in the vertical position, or at an angle as close to the vertical as possible. Connectors should not be immersed in the liquid unless they are very carefully masked. Electrolube Peelable Coating Masks (PCM/PCS) are ideal for this application.

Leave submerged for approximately 10 seconds until the air bubbles have dispersed. The board or boards should then be withdrawn slowly (1 to 2s/mm) so that an even film covers the surface. After withdrawing, the boards should be left to drain over the tank or drip tray until the majority of residual coating has left the surface. After the draining operation is complete, the boards should be placed in an air-circulating drying cabinet following the curing schedule (shown below).

### **Brushing**

Ensure that the coating material has been agitated thoroughly and has been allowed to settle for at least 2 hours. The coating should be kept at ambient temperature.

When the brushing operation is complete, the boards should be placed in an air-circulating drying cabinet following the curing schedule (shown below).

#### **Drying Times and Curing Conditions**

The properties gained from DCA are dependent on the curing schedule employed. It is essential that the coating be allowed a minimum of two hours drying time at ambient temperature prior to any heat curing. This is necessary to allow the solvent system to evaporate.

#### **Ambient**

Ambient curing is via solvent evaporation only. Eliminating the heat curing step will reduce solvent resistance. Other properties, such as resistance to humid and corrosive environments, may also reduce but still meet the requirements of many industry standards. Coated boards should be left at room temperature for the solvent to evaporate; extraction is required in the curing area.

#### Copyright Electrolube 2013

All information is given in good faith but without warranty. Properties are given as a guide only and should not be taken as a specification.

Electrolube cannot be held responsible for the performance of its products within any application determined by the customer, who must satisfy themselves as to the suitability of the product.

Ashby Park, Coalfield Way, Ashby de la Zouch, Leicestershire LE65 1JR T +44 (0)1530 419 600 F +44 (0)1530 416 640 BS EN ISO 9001:2008 Certificate No. FM 32082





#### Commercial

Most commercial users will gain satisfactory performance from this coating by curing for two hours at 90°C after the two-hour ambient cure. This will give limited resistance to solvents.

### **Military**

If the assemblies are to be used under conditions of high temperature or be exposed to extremes of thermal cycling, the coating should be cured for 12 hours at ambient followed by 24 hours at 90°C. For maximum solvent resistance cure at 2 hours at ambient following by 24 hours @ 120°C. This curing schedule will give resistance to the more aggressive solvents.

It is recommended that the coating be thoroughly cured on circuits, which have design areas of very high impedance that require adjustment after application.

## **Inspection**

DCA contains a UV trace, which allows inspection of the PCB after coating to ensure complete and even coverage; the stronger the reflected UV light, the thicker the coating layer is. Fluorescence emission will occur between 400-500nm; peak emission is around 440nm.

Revision 1: Oct 2013

# **X-ON Electronics**

Largest Supplier of Electrical and Electronic Components

Click to view similar products for PPE Safety Equipment / Lockout Tagout category:

Click to view products by Electrolube manufacturer:

Other Similar products are found below:

S-920S GPSL-7KAMK GPSL-6LSKA GPSL-6MK GPSL-7LSKA GPSL-7MK GPSL-8MK 50585 GPSL-8MK-E 740053624 GPSL
12MK GPSL-8KAMK-P GPSL-13AKA GPSL-13BKA GPSL-16AKA GPSL-13CKA GPSL-16BKA GPSL-13DKA GPSL-13D-LSKA

GPSL-16CKA GPSL-16C-LSKA GPSL-16DKA GPSL-6ABUKA GPSL-14ABLKA GPSL-13EKA GPSL-6ABU-LSKA GPSL-6BUKA

GPSL-16EKA GPSL-14BYLKA GPSL-14BYL-LSKA GPSL-6CBUKA GPSL-6BU-LSKA GPSL-6ABUMK GPSL-6CBU-LSKA GPSL
15ABUKA GPSL-6BUMK GPSL-6DBUKA GPSL-17BBLKA GPSL-16FKA GPSL-6CBUMK GPSL-6BU-LSMK GPSL-6DBU-LSKA

GPSL-6CBU-LSMK GPSL-15ABUMK GPSL-15ABU-LSKA GPSL-6DBUMK GPSL-15BBUKA GPSL-15BBUMK

PSL-20SA-S