

5mm Round Standard T-1 3/4 Type Blue LED Technical Data Sheet

Part No.: LL-504BC2Z-B4-2GF

Spec No: B503 X170 Rev No: V.2 Date: Jun/30/2009 Page: 1 OF 7

Approved: JoJo Checked: Wu Drawn: Yao



Features:

- ♦ Choice of various color.
- ♦ Available on tape and reel.
- ♦ Reliable and robust.
- ♦ The product itself will remain within RoHS compliant Version.

Descriptions:

- ♦ The series is specially designed for applications requiring higher brightness.
- ♦ The LED lamps are available with different colors, intensities.

Applications:

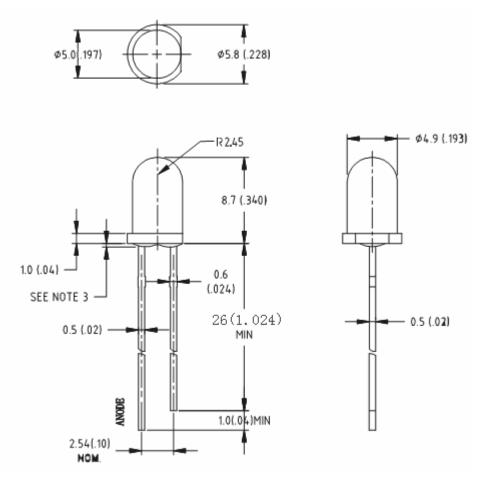
- ♦ TV set.
- ♦ Monitor.
- ♦ Telephone.
- ♦ Computer.
- ♦ Circuit board.
- ♦ Status indicators.
- ♦ Commercial use.
- ♦ Advertising Signs.
- ♦ Back lighting.

Spec No: B503 X170 Rev No: V.2 Date: Jun/30/2009 Page: 2 OF 7

Approved: JoJo Checked: Wu Drawn: Yao



Package Dimension:



Part No.	Chip Material	Lens Color	Source Color	
LL-504BC2Z-B4-2GF	InGaN	Water Clear	Blue	

Notes:

- 1. All dimensions are in millimeters (inches).
- 2. Tolerance is \pm 0.25 mm (.010") unless otherwise noted.
- 3. Protruded resin under flange is 1.00 mm (.039") max.
- 4. Specifications are subject to change without notice.

Spec No: B503 X170 Rev No: V.2 Date: Jun/30/2009 Page: 3 OF 7

Approved: JoJo Checked: Wu Drawn: Yao



Absolute Maximum Ratings at Ta=25℃

Parameters	Symbol	Max.	Unit
Power Dissipation	PD	90	mW
Peak Forward Current (1/10 Duty Cycle, 0.1ms Pulse Width)	IFP	100	mA
Forward Current	IF	25	mA
Reverse Voltage	VR	5	V
Operating Temperature Range	Topr	-40℃ to +85℃	
Storage Temperature Range	Tstg	-40℃ to +100℃	
Lead Soldering Temperature [4mm (.157") From Body]	Tsld	260°C for 5 Seconds	

Electrical Optical Characteristics at Ta=25℃

Parameters	Symbol	Min.	Тур.	Max.	Unit	Test Condition
Luminous Intensity *	IV	1700	2600		mcd	IF=20mA (Note 1)
Viewing Angle *	2θ _{1/2}		60		Deg	IF=20mA (Note 2)
Peak Emission Wavelength	λр		462		nm	IF=20mA
Dominant Wavelength	λd		468		nm	IF=20mA (Note 3)
Spectral Line Half-Width	Δλ		25		nm	I _F =20mA
Forward Voltage	VF	2.80	3.20	3.60	V	IF=20mA
Reverse Current	IR			10	μΑ	V _R =5V

Notes:

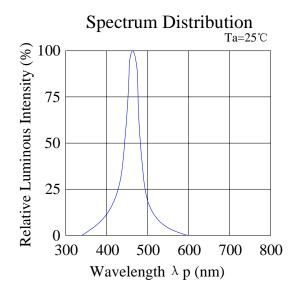
- 1. Luminous Intensity Measurement allowance is \pm 10%.
- 2. $\theta_{1/2}$ is the off-axis angle at which the luminous intensity is half the axial luminous intensity.
 - 3. The dominant wavelength (λd) is derived from the CIE chromaticity diagram and represents the single wavelength which defines the color of the device.

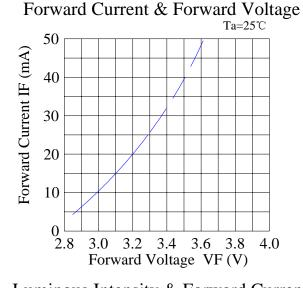
Spec No: B503 X170 Rev No: V.2 Date: Jun/30/2009 Page: 4 OF 7

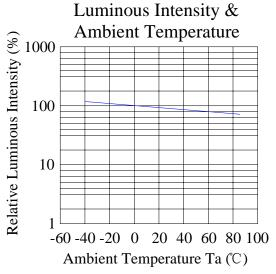
Approved: JoJo Checked: Wu Drawn: Yao

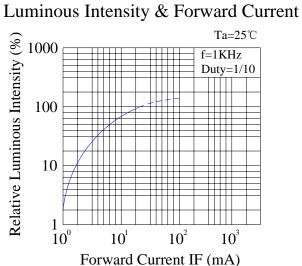


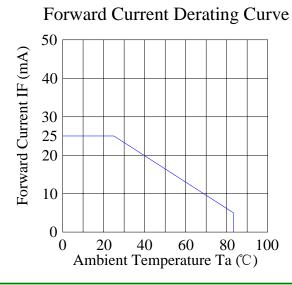
Typical Electrical / Optical Characteristics Curves (25℃ Ambient Temperature Unless Otherwise Noted)

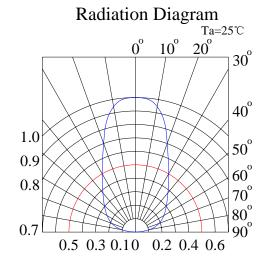












Spec No: B503 X170 Rev No: V.2 Date: Jun/30/2009 Page: 5 OF 7 Approved: JoJo Checked: Wu Drawn: Yao

Lucky Light Electronics Co., Ltd.

Http://www.luckylight.cn



Reliability Test Items And Conditions:

The reliability of products shall be satisfied with items listed below:

Confidence level: 90%.

LTPD: 10%.

1) Test Items and Results:

Test Item	Standard Test Method	Test Conditions	Note	Number of Damaged
Resistance to Soldering Heat	JEITA ED-4701 300 302	Tsld=260±5℃, 10sec 3mm from the base of the epoxy bulb	1 time	0/100
Solder ability	JEITA ED-4701 300 303	Tsld=235 \pm 5°C, 5sec(using flux)	1time over 95%	0/100
Thermal Shock	JEITA ED-4701 300 307	0℃~100℃ 15sec, 15sec	100 cycles	0/100
Temperature Cycle	JEITA ED-4701 100 105	-40℃~25℃~100℃~25℃ 30min,5min,30min,5min	100 cycles	0/100
Moisture Resistance Cycle	JEITA ED-4701 200 203	25℃~65℃~-10℃ 90%RH 24hrs/1cycle	10 cycles	0/100
High Temperature Storage	JEITA ED-4701 200 201	Ta=100℃	1000hrs	0/100
Terminal Strength (Pull test)	JEITA ED-4701 400 401	Load 10N (1kgf) 10±1sec	No noticeable damage	0/100
Terminal Strength (bending test)	JEITA ED-4701 400 401	Load 5N (0.5kgf) 0°~90°~0° bend 2 times	No noticeable damage	0/100
Temperature Humidity Storage	JEITA ED-4701 100 103	Ta=60℃, RH=90%	1000hrs	0/100
Low Temperature Storage	JEITA ED-4701 200 202	Ta=-40℃	1000hrs	0/100
Steady State Operating Life		Ta=25℃, IF=30mA	1000hrs	0/100
Steady State Operating Life of High Humidity Heat		Ta=60℃, RH=90%, IF=30mA	500hrs	0/100
Choice of various viewing angles		Ta=-30℃, IF=20mA	1000hrs	0/100

2) Criteria for Judging the Damage:

Item	Symbol	Test Conditions	Criteria for Judgment		
			Min	Max	
Forward Voltage	VF	IF=20mA		F.V.*)×1.1	
Reverse Current	IR	VR=5V		F.V.*)×2.0	
Luminous Intensity	IV	IF=20mA	F.V.*)×0.7		

*) F.V.: First Value.

Spec No: B503 X170 Rev No: V.2 Date: Jun/30/2009 Page: 6 OF 7

Approved: JoJo Checked: Wu Drawn: Yao



Please read the following notes before using the product:

1. Over-current-proof

Customer must apply resistors for protection, otherwise slight voltage shift will cause big current change (Burn out will happen).

2. Storage

- 2.1 Do not open moisture proof bag before the products are ready to use.
- 2.2 Before opening the package, the LEDs should be kept at 30℃ or less and 90%RH or less.
- 2.3 The LEDs should be used within a year.
- 2.4 After opening the package, the LEDs should be kept at 30° or less and 70° RH or less.
- 2.5 The LEDs should be used within 168 hours (7 days) after opening the package.

3. Soldering Iron

Each terminal is to go to the tip of soldering iron temperature less than 260°C for 5 seconds within once in less than the soldering iron capacity 25W. Leave two seconds and more intervals, and do soldering of each terminal. Be careful because the damage of the product is often started at the time of the hand solder.

4. Repairing

Repair should not be done after the LEDs have been soldered. When repairing is unavoidable, a double-head soldering iron should be used (as below figure). It should be confirmed beforehand whether the characteristics of the LEDs will or will not be damaged by repairing.

5. Caution in ESD

Static Electricity and surge damages the LED. It is recommended to use a wrist band or anti-electrostatic glove when handling the LED. All devices equipment and machinery must be properly grounded.

Spec No: B503 X170 Rev No: V.2 Date: Jun/30/2009 Page: 7 OF 7

Approved: JoJo Checked: Wu Drawn: Yao

X-ON Electronics

Largest Supplier of Electrical and Electronic Components

Click to view similar products for Standard LEDs - Through Hole category:

Click to view products by Lucky Light manufacturer:

Other Similar products are found below:

LTL-10254W LTL-1214A LTL-1BEDJ LTL-2231AT LTL-3251A LTL-4262N LTL-5234 LTL87HTBK LTW-87HD4B 7383/V7C3-BSTA-L/PR3/MS G22041431007J2C000 HLMP-AG64-X10ZZ HLMP-EG1A-Z10DV HLMP-EL3B-WXKDD HLMP-HB74-UVBDD HLMP-HG65-VY0DD HLMP-HM74-34CDD HLMP-HM75-34CDD 1L0532V23G0TD001 NSPW500CS C4SMA-BGF-CQ34Q3C2 L53GC13 264-7SURTS530-A3 L-C150JRCT S4SMS-BJF-CQ42QGF2 S4SMS-GJF-CW12QMF2 LD CQDP-1U3U-W5-1-K LNX998CKBDA LO566UHR3-70G-A3 SLA560WBD2PT3 LP379PPG1C0G0300001 SLR-322MCT32 SLR-342DUT32 SLR-342MC3F SLR343BC7TT32 SLR343BCTT32 SLX-LX3044GD SLX-LX3044ID SLX-LX3044YD SNW-LX504SRC/4 1.90690.3330000 SSL-LX20483ID SSL-LX3034YD SSL-LX5093LGT-11 SSL-LX5093PGC SSL-LX5093SRC/F SSL-LX5093SYT SSL-LX5099SRSGC-CA SSL-LX509E3SIT SSL-LX509FT3ID