SKKD 162, SKKE 162



SEMIPACK[®] 2

Rectifier Diode Modules

SKKD 162 SKKE 162

Features

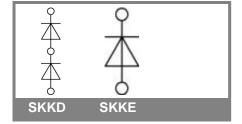
- Heat transfer through aluminium oxide ceramic isolated metal baseplate
- Hard soldered joints for high reliability
- UL recognized, file no. E 63 532

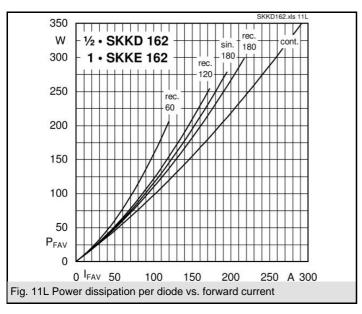
Typical Applications*

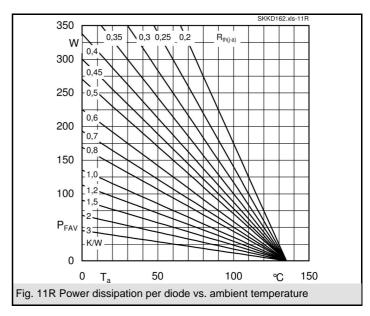
- Non-controllable rectifiers for AC/AC converters
- Line rectifiers for transistorized AC motor controllers
- Field supply for DC motors
- 1) SKKD types only

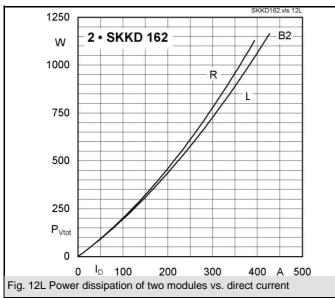
V_{RSM}	V_{RRM}	I _{FRMS} = 310 A (maximum value for continuous operation)		
V	V	I _{FAV} =	160 A (sin. 180; T _c = 95 °C)	
900	800	SKKD 162/08	SKKE 162/08	
1300	1200	SKKD 162/12	SKKE162/12	
1500	1400	SKKD 162/14	SKKE 162/14	
1700	1600	SKKD 162/16	SKKE 162/16	
1900	1800	SKKD 162/18	SKKE 162/18	
2100	2000	SKKD 162/20H4		
2300	2200	SKKD 162/22H4		

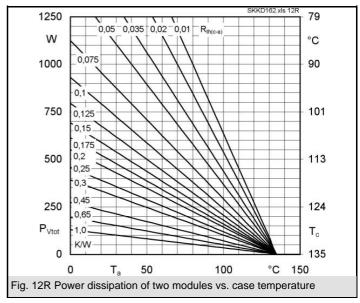
Symbol	Conditions	Values	Units
I _{FAV}	sin. 180; T _c = 85 (100) °C	195 (150)	Α
I_D	P3/180; T _a = 45 °C; B2 / B6	90 / 115	Α
	P3/180F; T _a = 35 °C; B2 / B6	210 / 260	Α
I _{FSM}	T _{vi} = 25 °C; 10 ms	6000	Α
	T _{vj} = 125 °C; 10 ms	5000	Α
i²t	T _{vj} = 25 °C; 8,3 10 ms	180000	A²s
	T _{vj} = 125 °C; 8,3 10 ms	125000	A²s
V _F	T _{vi} = 25 °C; I _F = 500 A	max. 1,5	V
$V_{(TO)}$	T _{vi} = 135 °C	max. 0,85	V
r _T	T _{vj} = 135 °C	max. 1,2	mΩ
I _{RD}	$T_{vj} = 135 ^{\circ}\text{C}$, $V_{RD} = V_{RRM}$	max. 9	mA
R _{th(j-c)}	per diode / per module 1)	0,18 / 0,09	K/W
R _{th(c-s)}	per diode / per module 1)	0,1 / 0,05	K/W
T_{vj}		- 40 + 135	°C
T _{stg}		- 40 + 135	°C
V _{isol}	a. c. 50 Hz; r.m.s.; 1 s / 1 min.	3600 / 3000	V~
V _{isol}	a. c. 50 Hz; r.m.s.; 1 s / 1 min. for SKKH4	4800 / 4000	V~
M _s	to heatsink	5 ± 15 %	Nm
M _t	to terminals	5 ± 15 %	Nm
а		5 * 9,81	m/s²
m	approx.	165	g
Case	SKKD	A 23	
	SKKE	A 24	

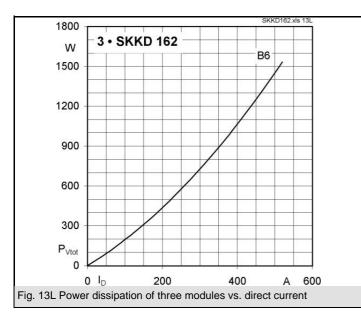


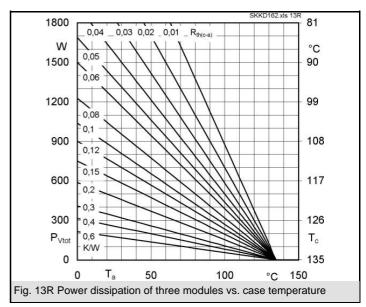




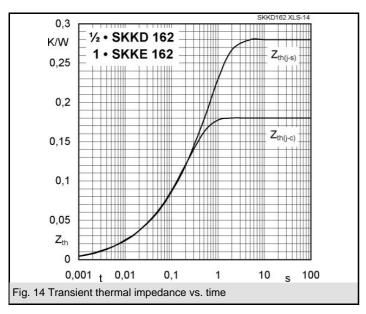


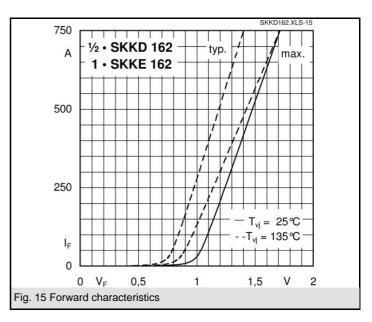


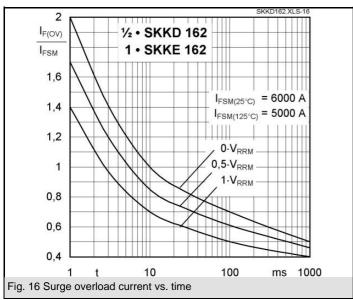


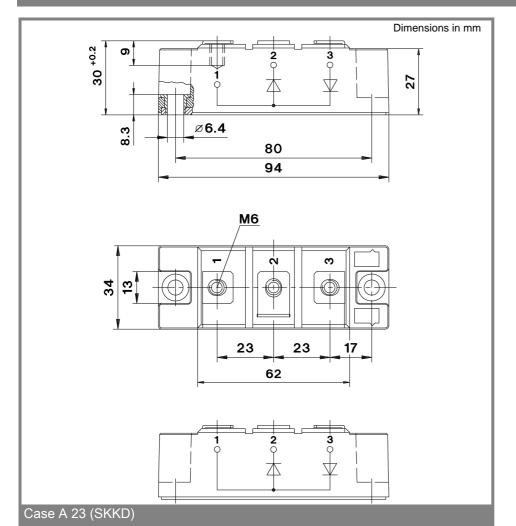


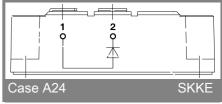
SKKD 162, SKKE 162











* The specifications of our components may not be considered as an assurance of component characteristics. Components have to be tested for the respective application. Adjustments may be necessary. The use of SEMIKRON products in life support appliances and systems is subject to prior specification and written approval by SEMIKRON. We therefore strongly recommend prior consultation of our personal.

4 23-09-2005 HER © by SEMIKRON

X-ON Electronics

Authorized Distributor

Click to view similar products for Schottky Diodes & Rectifiers category:

<u>DD175N32K</u> <u>DD261N22K</u> <u>HSMS2815BLKG</u> <u>C3D20065D</u> <u>1N8026GA</u> <u>APT30SCD120S</u> MBRT200100 IDH10G65C5 DSSK800008D 50822750