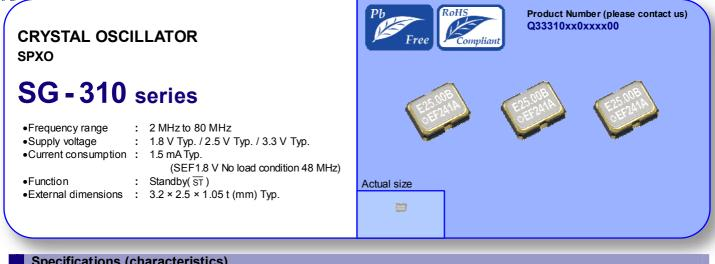
Crystal oscillator

Epson Toyocom

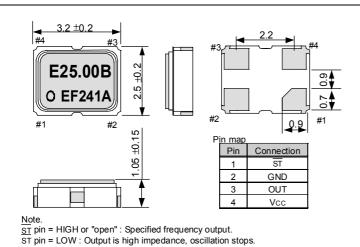


Specifications (characteristics)

Item		Symbol	Specifications		Demedia
			SG-310 SEF SG-310 SDF SG-310 SC		Remarks
Output frequency range		fo	2.000 MHz to 48.000 MHz	3.000 MHz to 80.000 M	
Supply voltage		Vcc	1.8 V Typ. 2.5 V Typ. 3.3 V Typ 1.6 V to 2.2 V 2.2 V to 3.0 V 2.7 V to 3.6		
Temperature	Storage temperature	T_stg	-40 °C to +12	Store as bare product after unpacking	
range	Operating temperature	T_use	-40 °C to +85		
			B: $\pm 50 \times 10^{-6}$, C: $\pm 100 \times 10^{-6}$	B: $\pm 50 \times 10^{-6}$, C: $\pm 100 \times 1$	0 ⁻⁶ -20 °C to +70 °C
Frequency tolerance		f_tol	M: ±100 × 10 ⁻⁶	M: $\pm 100 \times 10^{-6}$	-40 °C to +85 °C
			_	D:±20 × 10 ⁻⁶ ,S:±25 × 10	⁻⁶ -20 °C to +70 °C Vcc ±10 %
			_	R:±25 × 10 ⁻⁶	-30 °C to +85 °C (3 MHz <f0≤62.5 mhz)<="" td=""></f0≤62.5>
			-	P:±20 × 10 ⁻⁶	-30 °C to +85 °C Vcc ±5 %
			—	J:±25 × 10 ⁻⁶	-40 °C to +85 °C (3 MHz <fo≤62.5 mhz)<="" td=""></fo≤62.5>
Current consumption		lcc	1.5 mA Max. 1.5 mA Max. 1.5 mA Ma	IX.	No load condition, 2 MHz≤fo≤ 4 MHz
			1.5 mA Max. 1.5 mA Max. 2.0 mA Ma		No load condition, 4 MHz <fo≤ 8="" mhz<="" td=""></fo≤>
			1.5 mA Max. 2.0 mA Max. 2.5 mA Ma	<u>x.</u> 4.0 mA Max. 5.0 mA M	No load condition, 8 MHz <fo≤16 mhz<="" td=""></fo≤16>
			2.0 mA Max. 2.0 mA Max. 2.5 mA Ma	1X. 4.0 ITA Max. 5.0 ITA M	No load condition, 16 MHz <f₀≤25 mhz<="" td=""></f₀≤25>
			2.0 mA Max. 2.5 mA Max. 3.5 mA Ma	IX.	No load condition, 25 MHz <fo≤33 mhz<="" td=""></fo≤33>
			3.0 mA Max. 3.5 mA Max. 4.5 mA Ma	IX.	No load condition, 33 MHz <fo≤48 mhz<="" td=""></fo≤48>
			_	6.0 mA Max. 7.0 mA M	ax. No load condition, 48 MHz <f₀≤80 mhz<="" td=""></f₀≤80>
Stand-by current		l_std	0.7 μA Max. 1.5 μA Max. 2.0 μA Ma (0.2 μA Typ.) (0.5 μA Typ.) (1.0 μA Typ		ST =GND
Symmetry		SYM	45 % to 55 % 45 % to 55 %		2 MHz≤f₀≤16 MHz 50 % Vcc level
			45 % to 55 %		<u>16 MHz<fo≤40 mhz<="" u=""> L CMOS ≤ 15 pF</fo≤40></u>
			40 % to 60 % 40 % to 60 %		40 MHz <f₀≤80 mhz<="" td=""></f₀≤80>
High output voltage		Vон	90 % Vcc Min.		Iон=-3 mA
Low output voltage		Vol	10 % Vcc Max.		IOL= 3 mA
Output load condition (CMOS)		L CMOS	15 pF Max.		
Output enable /		Vін	80 % Vcc Min. 70 % Vcc Min.		ST terminal
disable input voltage		VIL	20 % Vcc Max. 30 % Vcc Max.		Sitemina
Rise time / Fall time		tr/tf	4 ns Max.		20 % Vcc to 80 % Vcc level, L CMOS=15 pF
Start-up time		t str	10 ms Max. 2 ms Max.		t=0 at 90 % Vcc
Frequency aging		f_aging	$\pm 5 \times 10^{-6}$ / year Max.	$\pm 3 \times 10^{-6}$ / year Max.	+25 °C, First year,Vcc=1.8 V, 2.5 V, 3.3 V
				±10 × 10 ⁻⁶ Max.	+25 °C, 10 years

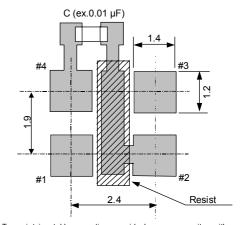
(Unit:mm)

External dimensions



Footprint (Recommended)





To maintain stable operation, provide by-pass capacitor with more than 0.1 μF at a location as near as possible to the power source terminal of the crystal products (between VCC - GND).

"QMEMS" EPSON TOYOCOM

In order to meet customer needs in a rapidly advancing digital, broadband and ubiquitous society, we are committed to offering products that are one step ahead of the market and a rank above the rest in quality. To achieve our goals, we follow a "3D (three device) strategy" designed to drive both horizontal and vertical growth. We will to grow our three device categories of "Timing Devices", "Sensing Devices" and "Optical Devices", and expand vertical growth through a combination of products from these categories.

A Quartz MEMS is any high added value quartz device that exploits the characteristics of quartz crystal material but that is produced using MEMS (micro-electro-mechanical system) processing technology.

Market needs are advancing faster than previously imagined toward smaller, more stable crystal products, but we will stay ahead of the curve by rolling out products that exceed market speed and quality requirements. We want to further accelerate the 3D strategy by QMEMS. Quartz devices have become crucial in the network environment where products are increasingly intended for broadband, ubiquitous applications and where various types of terminals can transfer information almost immediately via LAN and WAN on a global scale. Epson Toyocom Corporation addresses every single aspect within a network environment. The new corporation offers "Digital Convergence" solutions to problems arising with products for consumer use, such as, core network systems and automotive systems.



PROMOTION OF ENVIRONMENTAL MANAGEMENT SYSTEM CONFORMING TO INTERNATIONAL STANDARDS

At Epson Toyocom, all environmental initiatives operate under the Plan-Do-Check-Action(PDCA) cycle designed to achieve continuous improvements. The environmental management system (EMS) operates under the ISO 14001 environmental management standard.

ISO 14000 is an international standard for environmental management that was established by the International Standards Organization in 1996 against the background of growing concern regarding global warming, destruction of the ozone laver and global deforestation

All of our major manufacturing and non-manufacturing sites, in Japan and overseas, completed the acquisition of ISO 14001 certification.

WORKING FOR HIGH QUALITY

In order provide high quality and reliable products and services than meet customer needs,

Epson Toyocom made early efforts towards obtaining ISO9000 series certification and has acquired ISO9001 for all business establishments in Japan and abroad. We have also acquired ISO/TS 16949 certification that is requested strongly by major automotive manufacturers as standard.

QS-9000 is an enhanced standard for quality assurance systems formulated by leading U.S. automobile manufacturers based on the international ISO 9000 series.

ISO/TS 16949 is a global standard based on QS-9000, a severe standard corresponding to the requirements from the automobile industry.

Explanation of the mark that are using it for the catalog

Pb Free	► Pb free.	
RoHS	 Complies with EU RoHS directive. *About the products without the Pb-free mark. Contains Pb in products exempted by EU RoHS directive. (Contains Pb in sealing glass, high melting temperature type solder or other.) 	
For Automotive	► The products have been designed for high reliability applications such as Automotive.	

Notice

- •This material is subject to change without notice.
- •Any part of this material may not be reproduced or duplicated in any form or any means without the written permission of Epson Toyocom.
- •The information, applied circuitry, programming, usage, etc., written in this material is intended for reference only. Epson Toyocom does not assume any liability for the occurrence of infringing on any patent or copyright of a third party. This material does not authorize the licensing for any patent or intellectual copyrights.
- •Any product described in this material may contain technology or the subject relating to strategic products under the control of the Foreign Exchange and Foreign Trade Law of Japan and may require an export license from the Ministry of International Trade and Industry or other approval from another government agency.
- You are requested not to use the products (and any technical information furnished, if any) for the development and/or manufacture of weapon of mass destruction or for other military purposes. You are also requested that you would not make the products available to any third party who may use the products for such prohibited purposes.
- •These products are intended for general use in electronic equipment. When using them in specific applications that require extremely high reliability, such as the applications stated below, you must obtain permission from Epson Toyocom in advance. /Space equipment (artificial satellites, rockets, etc.) / Transportation vehicles and related (automobiles, aircraft, trains, vessels, etc.)
- / Medical instruments to sustain life / Submarine transmitters / Power stations and related / Fire work equipment and security equipment / traffic control equipment / and others requiring equivalent reliability.
- In this new crystal master for Epson Toyocom, product codes and markings will remain as previously identified prior to the merger. Due to the on-going strategy of gradual unification of part numbers, please review product codes and markings, as they will change during the course of the coming months.

We apologize for the inconvenience, but we will eventually have a unified part numbering system for Epson Toyocom that will be user friendly.

X-ON Electronics

Largest Supplier of Electrical and Electronic Components

Click to view similar products for Epson manufacturer:

Other Similar products are found below :

MA-505 24.0000M-C3 ROHS MC-405 32.7680K-G3: ROHS S5U13L02P00C100 SG5032CAN 10.000000M-TJGA3 SG-531P 7.3728MC:ROHS X1G0044810005 SG7050CAN 10 MHZ SG531P IC Socket for 2520 case S5U1C31W74T1300 S5U1C17W04T2100 IC Socket for 7050 case S5U1C17W36T2100 MC-306 32.7680K-E ROHS MA-505 24.0000M-C0:ROHS S5U13513P00C100 S5U13781R01C100 SG-210STF 13.5600ML3 SG-210STF 2.0480ML3 Q3851CA000055 XG-1000CA 50 MHZ EG-2121CA 644.53125MLGPA SG-636PCE 25.0000MC3:ROHS MA-506 4.0000M-C3 ROHS EG-2121CA2000000M-LGPAL3 S5U13U00P00C100 S5U13513R00C100 S5U13517P00C200 FA-238 16.0000MB50X-A3 S5U13748P00C100 S5U1C17W18T2100 IC Socket for 5032 case SG-210STF 8.0000ML Q325310110003 SG-531P 10 MHZ C MA-506 25.0000M-C3:ROHS M160 S5U1C17M13T2100 S5U1C17M13T1100 SG-210STF 7.3728ML3 FC-12M 32.7680KA-AC0 M150 S5U1C17W15T2100 XG-2121CA 156.2500M-PGSNB SG-210STF 32.7680ML SG-636PTF 20.0000MC3: ROHS SG-210STF 27.0000ML0 SG-8002JC MP BLANK:ROHS SG5032CCN 14.745600M-HJGA3 SG-615P 2.0000MC: ROHS Q13FC13F00001 FC-13F 32.768KHZ 12.5PF MA-306 18.4320M-C0:ROHS EG-2121CA 156.2500M-LHPAB