

Miniature PCB Relay RE

- 1 pole 6 A, 1 form A (NO) contact
- Sensitive coil 200 mW
- 4 kV coil-contact
- Optimized height 10.6mm
- PCB area 200mm²
- Wash tight
- Product in accordance to IEC 60335-1 (domestic appliances)

Typical applications PLC's, timers, temperature control, I/O cards, white goods





Approvals

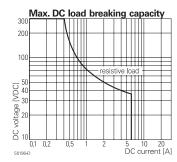
VDE REG.-Nr. 5063, UL E214025 Technical data of approved types on request

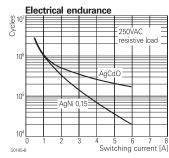
Contact Data	
---------------------	--

Contact Data	
Contact arrangement	1 form A (NO)
Rated voltage	250VAC
Max. switching voltage	400VAC
Rated current	6A
Limiting making current, max 4s, duty	factor 10% 15A
Breaking capacity max.	1500VA
Contact material	AgCdO, AgNi 0.15, AgNi 90/10
Frequency of operation, with/without le	oad 360/72000 ops./h
Operate/release time max.	10/5ms
Bounce time max.	4ms

Contact ratings

Contaot i	uungo		
Туре	Contact	Load	Cycles
IEC 61810)		
RE030	A (NO)	6A, 250VAC, cosφ=1, 70°C	100x10 ³
RE034	A (NO)	6A, 250VAC, cosφ=1, 70°C	100x10 ³
UL 508			
RE030	A (NO)	1/4 hp, 240VAC, motor 40°C	30x10 ³
RE030	A (NO)	B300 pilot duty 40°C	6x10 ³
RE034	A (NO)	6A, 250VAC,general purpose, 70°C	100x10 ³
RE034	A (NO)	B300 pilot duty 40°C	6x10 ³
Mechanica	al enduranc	ce >30x10 ⁶ ops.	





Coil Data

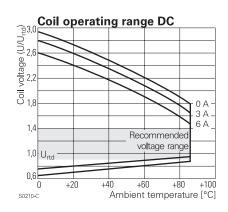
Coil voltage range	5 to 48 VDC	
Operative range, IEC 61810	2	
Coil insulation system according UL1446	F	

Coil versions, DC coil

COnvers	sions, DC CO				
Coil	Rated	Operate	Release	Coil	Rated coil
code	voltage	voltage	voltage	resistance	power
	VDC	VDC	VDC	$\Omega \pm 10\%^{1)}$	mW
5	5	3.5	0.5	125	200
6	6	4.2	0.6	180	200
12	12	8.4	1.2	720	200
18	18	12.6	1.8	1620	200
24	24	16.8	2.4	2880 ¹⁾	200
48	48	33.6	4.8	11520 ¹⁾	200

¹⁾ Coil resistance ±15%.

All figures are given for coil without pre-energization, at ambient temperature +23°C. Other coil voltages on request.



Insulation Data

Insulation Data		
Initial dielectric strength		
between open contacts	1000V _{rms}	
between contact and coil	4000V _{rms}	
Initial insulation resistance		
open contact circuit	>10x10 ⁹ Ω	
coil-contact circuit	>10x10 ⁹ Ω	
Clearance/creepage		
between contact and coil	≥4/4mm	
Material group of insulation parts	Illa	
Tracking index of relay base	PTI250V	

Datasheets and product specification according to IEC 61810-1 and to be used only together with the 'Definitions' section. Datasheets and product data is subject to the terms of the disclaimer and all chapters of the 'Definitions' section, available at http://relays.te.com/definitions

Datasheets, product data, 'Definitions' section, application notes and all specifications are subject to change. 1

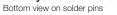


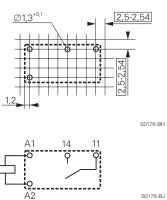
Miniature PCB Relay RE (Continued)

Other Data

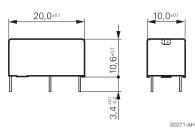
Material compliance: EU RoHS/ELV, China RoHS, REACH, Halogen content					
refer to the Product Compliance Support Center at					
m/customersupport/rohssupportcenter					
according EN 60335, par.30					
-40 to +70°C					
-40 to +85°C at 4A					
1					
RTIII - wash tight					
10g					
PCB-THT					
260°C/5s					
tube/25 pcs.					

PCB layout / terminal assignment





Dimensions



Product	code structure			Typical product code	RE	0	3	2	012
Туре									
RE	Miniature PCB Relay RE								
Version									
0	Wash tight								
Contact of	configuration						-		
3	1 form A (NO) contact								
Contact r	naterial								
1	AgNi 0.15	2	AgNi 0.15 gold plated						
4	AgNi 90/10	0	AgCdO						
Coil									
Coil			Agodo						1

Coil code: please refer to coil versions table

Product code	Version	Contacts	Contact material	Coil	Part number
RE030005	wash tight	1 form A	AgCdO	5VDC	1393217-1
RE030006		1 NO contact		6VDC	1393217-2
RE030012				12VDC	1393217-4
RE030024				24VDC	1393217-8
RE030048				48VDC	1-1393217-1
RE032005			AgNi 0,15	5VDC	1-1393217-9
RE032006			gold plated	6VDC	2-1393217-0
RE032012				12VDC	2-1393217-2
RE032024				24VDC	2-1393217-4
RE032048				48VDC	2-1393217-5
RE034005			AgNi 90/10	5VDC	2-1416010-3
RE034006				6VDC	2-1416010-4
RE034012				12VDC	2-1416010-6
RE034024				24VDC	2-1416010-7
RE034048				48VDC	2-1416010-8

2

Datasheets and product specification according to IEC 61810-1 and to be used only together with the 'Definitions' section.

Datasheets and product data is subject to the terms of the disclaimer and all chapters of the 'Definitions' section, available at http://relays.te.com/definitions

Datasheets, product data, 'Definitions' section, application notes and all specifications are subject to change.

X-ON Electronics

Largest Supplier of Electrical and Electronic Components

Click to view similar products for General Purpose Relays category:

Click to view products by TE Connectivity manufacturer:

Other Similar products are found below :

 APF30318
 JVN1AF-4.5V-F
 PCN-105D3MHZ
 5JO-10000S-SIL
 5JO-1000CD-SIL
 5JO-400CD-SIL
 LY2S-AC220/240
 LYQ20DC12

 6031007G
 6131406HQ
 6-1393099-8
 6-1393122-4
 6-1393123-2
 6-1393767-1
 6-1393843-7
 6-1415012-1
 6-1419102-2
 6-1423698-4
 6

 1608051-6
 6-1616170-6
 6-1616248-2
 6-1616282-3
 6-1616348-2
 6-1616350-1
 6-1616350-8
 6-1616358-7
 6-1616359-9
 6-1616360-9
 6

 1617039-1
 6-1617090-2
 6-1617347-5
 6-1617353-3
 6-1617801-8
 6-1618248-4
 M83536/1-027M
 M83725/1-005
 CX-4014

 MAHC-5494
 MAVCD-5419-6
 703XCX-120A
 7-1393100-5
 7-1393111-7
 7-1393767-8
 7-1419130-3
 7-1608047-2
 7-1608065

 1
 7-1617090-0
 7-1617090-4
 7-1617090-4
 7-1608047-2
 7-1608065