

# 1.1mm Height Reverse Package Blue Chip LED Technical Data Sheet

# Part No :LL-S150BC-B4-1B





## Features

- ◇ Package in 8mm tape on 7" diameter reel.
- ◇ Compatible with automatic placement equipment.
- ◇ Compatible with infrared and vapor phase reflow solder process.
- ♦ Mono-color type.
- $\diamond$  Pb-Free.
- ♦ The product itself will remain within RoHS compliant Version.

# Descriptions

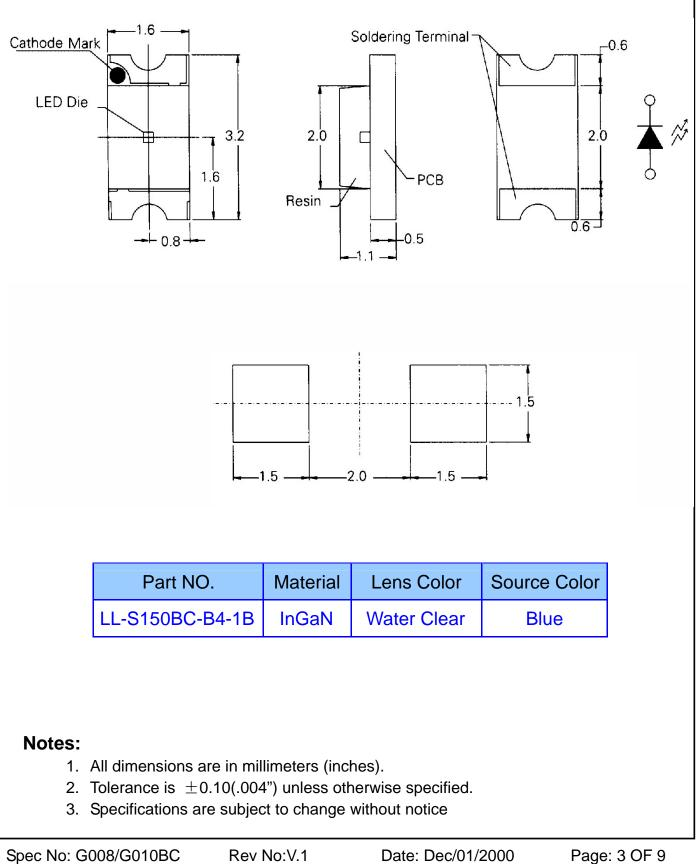
- The S150 SMD LED is much smaller than lead frame type Components, thus enable smaller board size, higher packing Density, reduced storage space and finally smaller equipment to be obtained.
- ♦ Besides, lightweight makes them ideal for miniature applications.etc.

# Applications

- ♦ Automotive:backlighting in dashboard and switch.
- Telecommunication:indicator and backlighting in Telephone and fax.
- ♦ Flat backlight for LCD, switch and symbol.
- ♦ General use.



## **Package Dimension:**



Approved: William Lucky Light Electronics Co., Ltd



## Absolute Maximum Ratings at Ta=25℃

Parameter	Symbol	MAX	Unit
Power Dissipation	PD	100	mW
Peak Forward Current (1/10 Duty Cycle, 0.1ms Pulse Width)	IFP	100	mA
Continuous Forward Current	IF	25	mA
Reverse Voltage	VR	5	V
Electrostatic Discharge	ESD	150	V
Operating Temperature Range	Topr	-40℃ to +85℃	
Storage Temperature Range	Tstg	-40℃ to +90℃	
Soldering Temperature	Tsld	260℃ for 5 Seconds	

# Electrical Optical Characteristics at Ta=25°C

Parameter	Symbol	Min.	Тур.	Max.	Unit	Test Condition
Viewing Angle*	<b>2</b> θ <b>1/2</b>		120		Deg	(Note 2)
Forward Voltage	VF		3.5	4.0	V	IF =20mA
Reverse Current	IR			10	μA	V <sub>R</sub> =5V
Peak Emission Wavelength	λp	463	468	473	nm	IF=20mA
Dominant Wavelength	$\lambda$ d	465	470	475	nm	IF=20mA (Note 3)
Spectral Line Half-Width	$\bigtriangleup \lambda$	35	35	40	nm	IF=20mA
Luminous Intensity (Note 1)*	lv	14	22		mcd	IF =20mA

1. Luminous Intensity Measurement allowance is  $\pm 10\%$ 

2.  $_{\theta_{1/2}}$  is the off-axis angle at which the luminous intensity is half the axial luminous intensity



# **Reliability Test Items And Conditions**

The reliability of products shall be satisfied with items listed below.

Confidence level:90%

LTPD:10%

#### 1)Test Items and Results

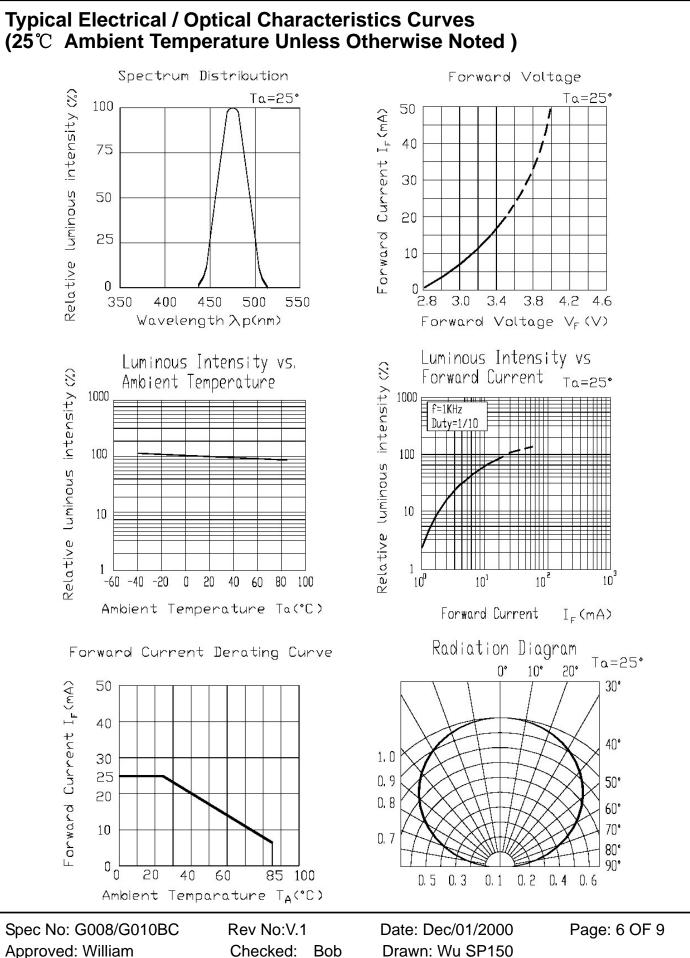
No.	Test Item	Test Hours/C ycles	Test Conditions	Sample Size	Ac/Re
1	Resistance to Soldering Heat	6 Min	Tsld=260±5℃, Min. 5sec	25pcs	0/1
2	Themal Shock	300 Cycles	H:+100℃ 5min ∫ 10 sec L:-10℃ 5min	25pcs	0/1
3	Temperature Cycle	300 Cycles	H:+100℃ 15min ∫ 5min L:-40℃ 15min	25pcs	0/1
4	High Temperature Storage	1000Hrs.	<b>Temp:100°</b> ℃	25pcs	0/1
5	DC Operating Life	1000Hrs.	lf=20mA	25pcs	0/1
6	Low Temperature Storage	1000Hrs.	<b>Temp:-40</b> ℃	25pcs	0/1
7	High Temperature/ High Humidity	1000Hrs.	85℃/85%RH	25pcs	0/1

#### 2)Critera For Judning The Damage

ltem	Symbl	Test Conditions	Criteria for Judgement		
			Min	Max	
Forward Voltage	VF	l⊧=20mA	_	F.V.*)×1.1	
Reverse Current	IR	VR=5V	_	F.V.*)×2.0	
Luminous Intensity	IV	I⊧=20mA	F.V.*)×0.7	_	

\*)F.V.:First Value

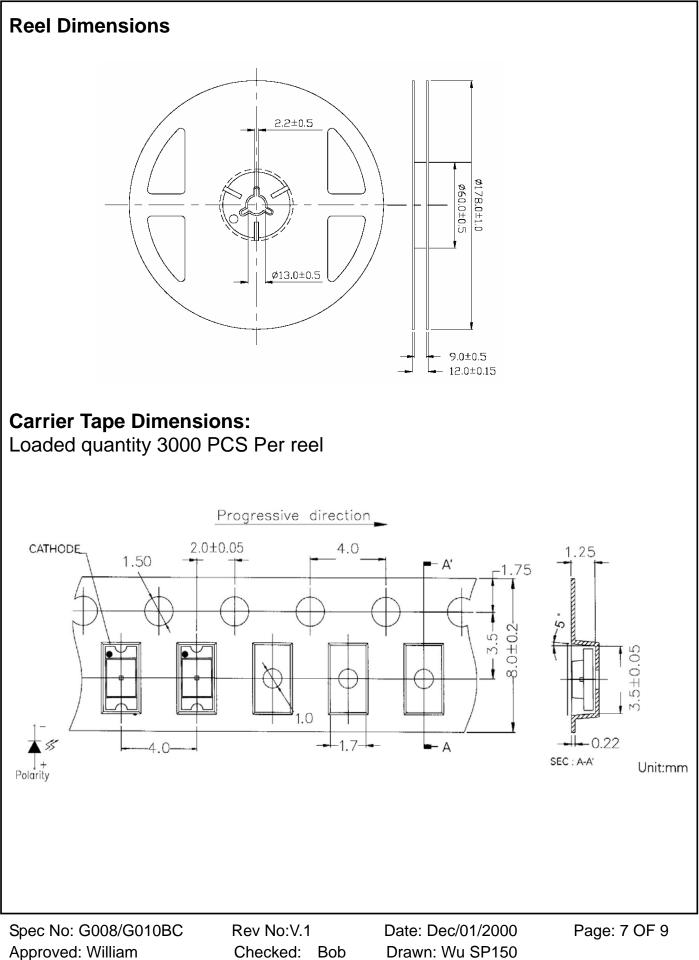




Lucky Light Electronics Co., Ltd

Http://www.luckylight.cn





Lucky Light Electronics Co., Ltd

Drawn: Wu SP150 <u>Http://www.luckylight.cn</u>



# Please read the following notes before using the datasheets

## 1. Over-current-proof

Customer must apply resistors for protection , otherwise slight voltage shift will cause big current change ( Burn out will happen ).

## 2. Storage

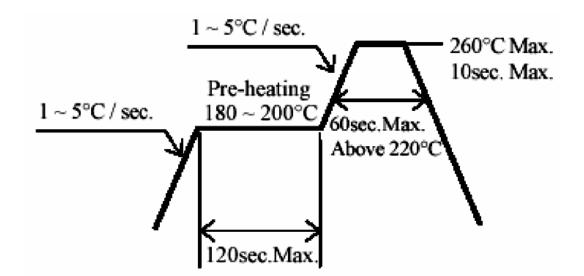
2.1 Do not open moisture proof bag before the products are ready to use.

2.2 Before opening the package, the LEDs should be kept at  $30^{\circ}$ C or less and 90%RH or less.

- 2.3 The LEDs should be used within a year.
- 2.4 After opening the package, the LEDs should be kept at  $30^\circ$ C or less and 70%RH or less.
- 2.5 The LEDs should be used within 168 hours (7 days) after opening the package.
- 2.6 If the moisture adsorbent material (silica gel)has fabed away or the LEDs have exceeded the storage time,baking treatment should be performed using the following conditions. Baking treatment:60±5°C for 24 hours.

## 3. Soldering Condition

3.1 Pb-free solder temperature profile



3.2 Reflow soldering should not be done more than two times.

3.3 When soldering, do not put stress on the LEDs during heating.

3.4 After soldering, do not warp the circuit board.

### 4. Soldering Iron

Each terminal is to go to the tip of soldering iron temperature less than  $260^{\circ}$ C for 5 seconds within once in less than the soldering iron capacity 25W. Leave two seconds and more intervals, and do soldering

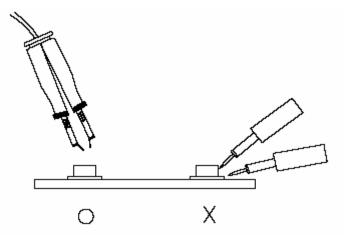
of each terminal. Be careful because the damage of the product is often started at the time of the hand solder.



## 5.Repairing

Repair should not be done after the LEDs have been soldered. When repairing is unavoidable, a double-head soldering iron should be used (as below figure). It should be confirmed beforehand

whether the characteristics of the LEDs will or will not be damaged by repairing.



### 6. Caution in ESD:

Siatic Electricity and surge damages the LED. It is recommend to use a wrist band or anti-electrostatic glove when handling the LED.All devices, equipment and machinery must be properly grounded.

# **X-ON Electronics**

Largest Supplier of Electrical and Electronic Components

Click to view similar products for Standard LEDs - SMD category:

Click to view products by Lucky Light manufacturer:

Other Similar products are found below :

LTST-C19GD2WT LTST-N683GBEW 597-3006-607F 597-3403-607F LTW-K140SZR40 LTW-M140ZVS 598-8110-100F 598-8170-100F 598-8610-202F 7012X7 AAAF5060QBFSEEZGS 12-22SURSYGC/S530-A3/E2/TR8 1383SURT/S530-A3/TR1(R) APT1608QGW EASV1803BA0 HT-F104TW-5860 SML310BATT86 SML-512VWT86A SML-LX0606SISUGC/A SML-LXL1307SRC-TR SML-LXR851SIUPGUBC LT1ED53A 17-21/G6C-FM1N2B/3T FAT801-S SSL-LXA227IC-TR31A AM27ZGC03 APB3025SGNC APHK1608VGCA APT2012QGW CLMVC-FKA-CA1E1L81BB7C3C3 CLYBA-FKA-CFHHKL9BBB7A363 CMD11504UR LTW-020ZDCG LTW-21TS5 LTW-K140SZR30 HSMY-C177 HT-121UYG-4739 UYGT801-S KVH1C100MF6R 42-21SYGC/S530-E1/TR8 YGFR411-H 597-2311-402F 597-2712-602F 5973212407NF 597-3302-607F 597-5202-407F 598-8330-117F SAW8WA2A-L35M40-CA SML013WBDW1 SML522BUWT86