# High Voltage Thick Film Resistors



### **VRW Series**

- VRW37 approved to BS / EN / IEC 60065
- High working voltage to 10kV in compact size
- High ohmic range to 68M
- High pulse load capability
- **Robust flameproof coating material**
- **RoHS** compliant

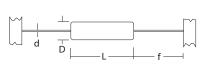


## Electrical Data

		VRW25	VRW68			
Power rating at 70°C	watts	0.25	0.25 0.5			
Resistance range	(Ohms)	100K to 30M	100K to 30M 100K to 30M 10			
Limiting element voltage	volts dc or ac peak	1600	1600 3500			
Isolation voltage	volts	700				
TCR	ppm/°C	200				
Resistance Tolerance	%	1, 2, 5				
Standard Values		E24 or E96				
Thermal Impedance	rmal Impedance °C/watt 140 112 70			70		
Ambient temperature range	°C	-55 to +155°C				

# Physical Data Dimensions (mm) & Weight (g)

	Туре	L Max	D Max	f min	d	PCB mount centres	Min bend radius	Wt. nom		~ <u></u>			\ <u></u>	<u></u>	\ <u>\</u>		~	
	VRW25	6.2	2.5	21	0.6±0.05	10.2	0.6	0.3		l d	7							
	VRW37	9.0	3.7	19.6	0.8±0.05	12.7	1.2	0.5			וְע	· L						
Ì	VRW68	15.5	5.0	27	0.8±0.05	20.3	1.2	1.15										



### Construction

Resistive thick film material is applied to high-grade ceramic rods. Tin-plated steel caps are force fitted and the termination wires are welded to the caps. The value is obtained by a helical cut in the film and finally the resistor body is protected by a cement coating.

### Marking

1% tolerance resistors are colour coded with 5 bands. 2% and 5% tolerance have 4 bands. IEC62 colours are used.

### **Terminations**

Material: Hot tin dipped copper wire

Strength: The terminations meet the requirements

of IEC 68.2.21

Solderability: The terminations meet the requirements

of IEC 115-1 Clause 4.17.3.2

### **Solvent Resistance**

The body protection and marking are resistant to all normal industrial cleaning solvents suitable for printed circuits.

### **Flammability**

The resistor coating will not burn under any condition of applied temperature or power overload.

TT electronics reserves the right to make changes in product specification without notice or liability. All information is subject to TT electronics' own data and is considered accurate at time of going to print.







www.bitechnologies.com www.irctt.com www.welwyn-tt.com

**VRW Series** 

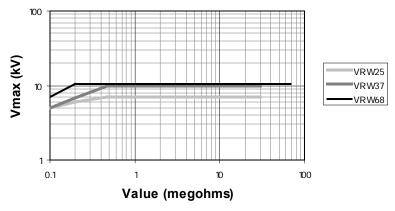


## Performance Data

		Maximum	Typical	
Load at rated voltage (1000hrs at 70°C)	ΔR%	1.5*	0.4	
Derating from rated power at 70° C	zero at 155°C			
Overload (10 x 5s on, 45s off at 6.25 x Pr not exceeding 2 x LEV)	ΔR%	2	0.15	
Damp heat steady state (56 days, 40°C, ≥90% RH)	ΔR%	1.5	0.1	
Climatic sequence	ΔR%	1.5	0.2	
Climatic category	••••••	55/155/56		
Temperature rapid change	ΔR%	0.5	0.05	
Resistance to solder heat	ΔR%	0.5	0.05	
Vibration	ΔR%	0.5	0.05	
Voltage Proof	volts	700 min		

<sup>\* 2%</sup> for ohmic values above 24M

## Pulse Performance



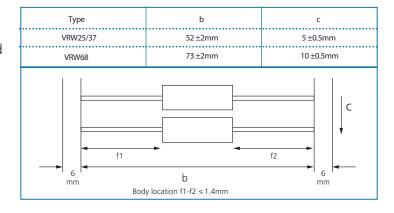
Maximum peak voltage in accordance with "IEC 60065 chapter 14.1" 50 discharges from a 1nF capacitor charged to V max. 12 discharges/minute.

## **Application Notes**

- 1. Due to operating temperature limits imposed by some PCB materials, derating may be necessary. An estimate of the temperature rise to be expected at the center of the body can be calculated using the thermal impedance figures given under Electrical Data.
- 2. VRW resistors can be supplied with radial, goalpost or lancet pre-formed leads. The VRW37 is also available in an SMD format with Z formed leads and packed in blister tape. Consult Factory for details.

## Packaging

Our standard packaging for VRW is taped and boxed. The critical dimensions are shown in Figure 1. The component wires will not protrude beyond the outside edge of the tapes. Alternative packaging is available by request. Pre-formed resistors are supplied loose packed in plastic bags or boxes.



### General Note

TT electronics reserves the right to make changes in product specification without notice or liability.

All information is subject to TT electronics' own data and is considered accurate at time of going to print.



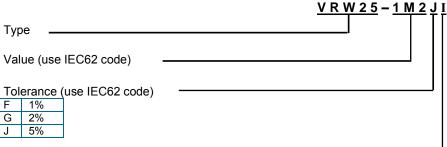
## High Voltage Thick Film Resistors





# Ordering Procedure

Example: VRW25 at 1.2 megohms and 5% tolerance in an ammo pack box of 5000 pieces -



Packin	g —			
		VRW25	5000/box	
I	Ammo	VRW37	2500/box	Standard
		VRW68	1000/box	

## **X-ON Electronics**

Largest Supplier of Electrical and Electronic Components

Click to view similar products for Thick Film Resistors - Through Hole category:

Click to view products by TT Electronics manufacturer:

Other Similar products are found below:

MOX-2-125005F hte24511kf SM104RD-0015E SM-SP093 MOX-GRD-001 MOX-SP020 MOX-SP025E OE1305 SIL09E122J MP2060150-1% SIL09E472J SIL10E103J SIL09E102J SIL09E103J SIL09E104J SIL10M183G SIL12M222J HH120150KFZ 3811-1T0FI MS1269.09K-0.1% MS310-455K-1% 3811-1T0KI 3811-100GFI SM106034006F1E MV228-2.00-1% MS310-100K-1% MS126-249K-0.1% MS221-82R5 MOX-750231004DE MOX-4-127505J SM102034504FE MHR0317SA107F70 MHR0317SA108F70 MHR0844SA506F70

MHR0317SA506F70 MHR0844SA107F70 MHR0317SA507F70 MHR0844SA507F70 MHR0844SA106F70 MHR0844SA106F70 MHR0844SA107F70

MHR0422SA106F70 MHR0422SA108F70 MHR0422SA108F70 MHR0424SA106F70 MHR0424SA506F70 MHR0424SA107F70

MHR0422SA507F70 MHR0624SA108G70 MHR0624SA106F70