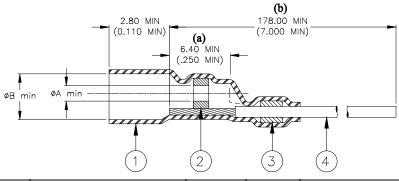
## SPECIFICATION CONTROL DRAWING



Product Revision		(4) Wire Designation	øA min	øB min	Usable Wire or Component Diameters		
Product Name		(4) whe Designation	ØA IIIII	øв шш	øC	øD	
D-112-1222-9	N/C	MIL-W-22759/32-22-9					
D-112-1224-9	N/C	MIL-W-22759/32-24-9	0.71 2.33		0.25 to 0.60	0.75 to 2.30	
D-112-1622	N/C	Solder Plated Bus Wire	(0.028)	(0.092)	(0.010 to 0.025)	(0.030 to 0.090)	
D-112-1830-9	N/C	MIL-W-81822/13-30-9					
D-112-2222-9	N/C	MIL-W-22759/32-22-9	1.11	3.00 (0.118)	0.50 to 1.07 (0.020 to 0.042)	0.75 to 3.00	
D-112-2622	N/C	Solder Plated Bus Wire	(0.044)			(0.030  to  0.118)	
D-112-2830-9	N/C	MIL-W-81822/13-30-9	(0.044)			(0.050 10 0.118)	
D-112-3222-9	N/C	MIL-W-22759/32-22-9	1.24	3.94 (0.155)	0.80 to 1.14 (0.032 to 0.045)	1.40 to 3.90 (0.055 to 0.153)	
D-112-3622	N/C	Solder Plated Bus Wire	(0.050)				
D-112-3830-9	N/C	MIL-W-81822/13-30-9	(0.030)		(0.032 10 0.043)	(0.055 10 0.155)	

**Dimensional Notes:** 

(a) Dimension is to top shoulder (wire stop) of sleeve. Position of lead relative to solder preform and shoulder may vary from diagram.

(b) Lead length for sleeves with bus wire is 27.94 min. (1.10 min.) overall with 12.7 min. (0.50 min) extension from end of sleeve.

## **MATERIALS**

1. INSULATION SLEEVE: Heat-shrinkable, transparent blue, radiation cross-linked modified polyvinylidene fluoride.

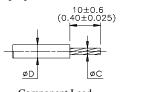
- 2. SOLDER PREFORM WITH FLUX:
  - SOLDER: TYPE Sn63 per ANSI/J-STD-006.
  - FLUX: TYPE ROL1 per ANSI/J-STD-004.

3. MELTABLE INSERT: Polyolefin-based thermoplastic. Color: blue.

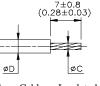
4. PRE-INSTALLED LEAD: See table.

## APPLICATION

- 1. The parts covered by this document are used to attach the pre-installed lead to another electrical conductor such as component leads, coaxial cable primary, insulated wire or connector terminals. Insulated leads and coax dielectric must be rated for at least 125°C.
- 2. Spliced assemblies will meet the performance requirements of Tyco Electronics/Raychem specification RT-1404 when installed on solderable components using a Tyco Electronics/Raychem approved convection or infrared heater and reflector. For best results, prepare the wire(s) as shown:



Component Lead or Terminal



Coax Cable or Insulated Wire Conductor

305		<b>aychem</b> <i>Products</i> Constitution Drive, nlo Park, CA. 94025, USA	TITLE: SOLDERSLEEVE SPLICES WITH PRE-INSTALLED LEADS, SERIES D-112							
Unless otherwise specified dimensions are in millimeters.				DOCUMENT NO.:						
Inches dimensions are shown in brackets.				D-112-1XXX / -3XXX Series						
TOLERANCES: 0.00 N/A 0.0 N/A 0 N/A	ANGLES: N/A ROUGHNESS IN MICRON	Tyco Electronics reserves the right to amend this drawing at any time. Users should evaluate the suitability of the product for their application.		PROD. REV.: SEE TABLE	DOC. ISSUE: 3	DATE: 18-Feb-03				
PREPARED BY:		DCR NUMBER:	REPLACES:		SCALE:	SIZE:	SHEET:			
mforonda		D030064	D020199		None	A	1 of 1			

If this document is printed it becomes uncontrolled. Check for the latest revision.

## **X-ON Electronics**

Largest Supplier of Electrical and Electronic Components

Click to view similar products for Solder & Shield Tubing category:

Click to view products by TE Connectivity manufacturer:

Other Similar products are found below :

CTC-0062-20-9/5-9 CTC-0062-22-9/5-9 650076N001 680441-000 D-150-0331CS2902 D-181-1222-90/9CS2800 D-300-01CS1108 982127-1 D-436-0127CS391 D-436-0182CS246 D-436-37CS2651 D-436-58CS246 D-436-61CS246 D-436-82-CS2621 D-659-0087 D-750-0005CS2493 E53797N001 S200-2-01 S200-4-00CS2904 LSS-81-16AA-CS5575 S063-2-9036-22CS2677 S063-3-01CS293 S063-3-9036-20CS2677 S063-3-9036-22CS2677 S063-4-9036-20CS2677 S063-5-9036-22CS2677 CC1525-000 CTA-0025 CTA-0025CS072 D-108-01CS227 D-108-07CS436 D-128-0010 D-141-0108CS404 D-142-51-202-7754 D-144-41CS1371 D-150-0231-NRCS2896 B-801-18-01 B-801-58 515-9 D-436-36CS2908 D-436-37CS2908 D-436-52CS246 D-436-83CS2705 D-438-0102 LSS-26-8A 427243-000 D-106-2012 D-300-08CS1108 UWCS-2U/7.6-1C/5.8 620026-000