Technical Specifications

Specifications apply at 18°- 28°C after 1 hour warm-up, at maximum output into 50Ω.

FREQUENCY

All waveforms are derived from a crystal clock using Direct Digital Synthesis. 1mHz to 10MHz (TG1000) or 20MHz (TG2000) Frequency Range:

Resolution: 6 digits or 1mHz

±10ppm for 1 year, 18°C to 28°C; ±1mHz below 0.2Hz Accuracy:

Typically <1ppm/°C outside of 18°C to 28°C

WAVEFORMS

Sinewave Range:

1mHz to 10MHz/20MHz

Resolution: 6 digits or 1mHz Distortion

<0.3% THD to 20kHz (typically 0.1%), <-45dBc to 300kHz, <-35dBc to 20MHz (typically <-40dBc)</p> Non harmonically related spurii <-55dBc to 1MHz, Spurii:

<(-55dBc + 6dB/octave) 1MHz to 20MHz Output Level: 5mV to 20V pk-pk from 50Ω or 600Ω

Squarewave

1mHz to 10MHz/20MHz 6 digits or 1mHz Range: Resolution:

variable 20% to 80% in 1% steps Symmetry:

Aberrations <5% + 2mV

Rise & Fall Times: 5mV to 20V pk-pk from 50Ω or 600Ω Output Level

Triangle

1mHz to 1MHz Range: Resolution: 6 digits or 1mHz <0.5% to 100kHz

Output Level: 5mV to 20V pk-pk from 50Ω or 600Ω

Positive and Negative Pulse

Range: 1mHz to 10MHz/20MHz

Resolution: 6 digits or 1mHz variable 20% to 80% in 1% steps

Aberrations <5% + 2mV

Rise & Fall Times: <22ns

Output Level

2.5mV to 10V pk-pk from 50/600Ω positive or negative only pulses with respect to the DC Offset baseline

MODULATION MODES

Continuous

Continuous cycles of the selected waveform are output at the selected frequency

Non phase-coherent signal keying - output is On while Gate signal is high and Off

Carrier frequency:

From 0.1Hz to 10MHz/20MHz

Trigger rep. rate: Gate source:

dc to 100kHz external, dc to 5kHz internal Front panel MAN TRIG key, Internal Gate Generator, TRIG/GATE input, or Remote Interface

Sweep

Carrier waveforms:

Sweep Mode:

Linear or logarithmic, single or continuous 0.2Hz to 10MHz/20MHz in one range. Phase continuous. Sweep Width:

Independent setting of the start and stop frequency

50ms to 999s (3 digit resolution) Sweep Time:

Available from AUX output. Variable during sweep The sweep may be free run or triggered from: front panel MAN TRIG key, TRIG/GATE input, or Remote Interface Sweep Trigger

Amplitude Modulation

Carrier frequency: 1mHz to 10MHz/20MHz

Carrier waveforms:

Modulation source: VCA IN socket

Frequency Shift Keying (FSK) Phase coherent switching between two selected frequencies at a rate defined by the

switching signal source.

1Hz to 10MHz/20MHz Carrier frequency:

Carrier waveforms dc to 5kHz (internal), dc to 1MHz (external) Switch rate

Front panel MAN TRIG key, Internal Trigger Generator, Switching signal TRIG/GATE input, or Remote Interface

Designed and built in Europe by:



Thurlby Thandar Instruments Ltd.

Glebe Road, Huntingdon. Cambs. PE29 7DR United Kingdom (UK)

Tel: +44 (0)1480 412451 Fax: +44 (0)1480 450409 Email: info@aimtti.com Web: www.aimtti.com

The tone is output while the trigger signal is high, and stopped when the trigger signal is low. The next tone is output when the trigger signal goes high again.

Carrier waveforms:

Up to 16 frequencies between 1Hz and 10MHz/20MHz Frequency list:

Min. switching time: 1ms per tone Switching source:

Front panel MAN TRIG key, Internal Trigger Generator, TRIG/GATE input, or Remote Interface

Internal Trigger/Gate Generator

0.2ms to 999s (resolution 0.2 ms) Waveform Square wave (1:1 duty cycle)

MAIN OUTPUT

Output Impedance: 50Ω or 600Ω switchable

5mV to 20V pk-pk open circuit (2.5mV to10V into 50/600Ω) Amplitude: Output can be specified as V-HiZ (open circuit value) or V (potential difference) in pk-pk, RMS or dBm. Note that in positive or negative Pulse modes the amplitude range is 2.5mV to 10V pk-pk O/C.

Accuracy: $\pm 3\% \pm 1$ mV at 1kHz into $50\Omega/600\Omega$

±0.2dB to 500kHz; ±1dB to 10MHz; ±2dB to 20MHz Flatness:

 $\pm 10V$ from $50\Omega/600\Omega$. DC offset plus signal peak limited to

±10V. Accuracy ±3% ±10mV

Resolution 3 digits for both amplitude and offset

AUXILIARY OUTPUT

Multi-function output user definable to be any of the following:

Outputs a 50% duty cycle squarewave at the main wave Waveform Sync:

form frequency

Outputs a replica of the current trigger signal Trigger Out:

Outputs a trigger signal at the start of sweep (for synchronising an oscilloscope or chart recorder). Can additionally

output a sweep marker.

Signal Levels: Output Impedance 50Ω nominal. Logic levels of <0.8V and

>3V. Sweep Sync is a 3 level waveform, low at start of sweep, high at end of sweep, with a narrow 1V pulse at the

INPUTS

Ext Trig/Gate

Frequency Range: DC to 1MHz for FSK; DC to 100kHz for Gate; DC to 2.5kHz

for Tone and Sweep

Signal Range: Nominal TTL level threshold; maximum input ±10V 100ns for Gate/FSK; 0.2ms for Sweep and Tone Min. Pulse Width:

Input Impedance: Typically 10kΩ

DC - 100kHz Frequency Range:

2.5V for 100% level change at maximum output

Input Impedance: Typically 6kΩ

INTERFACES (TG2000 only)

Full remote control facilities are available through the RS232 or USB interfaces. Variable Baud rate (19200 max), 9-pin D-connector. As RS232:

well as operating in a conventional RS-232 mode the interface can be operated in addressable mode whereby up to 32 instruments can be addressed from one RS-232 port Standard USB hardware connection. Conforming USB 1.1

GENERAL

USB:

20 character x 4 row alphanumeric LCD Display:

Data Entry: Keyboard selection of mode, waveform etc.; value entry direct by numeric keys or by rotary control.

Stored Settings: Up to 9 complete instrument set-ups may be stored in

battery-backed memory. Size & Weight:

260(W) x 88(H) x 235(D) mm; 2kg (4.5lb)

100V, 110-120V or 220-240V $\pm 10\%$ 50/60Hz, adjustable internally. 40VA max. Installation Category II.

Operating Range: +5°C to 40°C, 20-80% RH

Storage Range: -20°C to +60°C Indoor use at altitudes up to 2000m, Pollution Degree 2

Safety & EMC: Complies with EN6010-1 and EN61326

Thurlby Thandar Instruments Ltd. operates a policy of continuous development and reserves the right to alter specifications without prior notice.





AIM & THURLBY THANDAR INSTRUMENTS TG1000 & TG2000



10MHz & 20MHz DDS function generators

Sweep, AM, FSK & Tone switching modes

RS-232 and USB interfaces (TG2000 only)

Direct Digital Synthesis



with the precision of Direct Digital Synthesis

and full digital control via RS-232 or USB (TG2000 only)

A new price point

The TG1000/2000 breaks new ground by offering a high quality DDS function generator at a significantly lower price.

DDS (direct digital synthesis) is a technique for generating waveforms digitally using a phase accumulator, a look-up table and a DAC. The accuracy and stability of the resulting waveforms is related to that of the crystal master clock.

When correctly engineered, the DDS generator offers not only exceptional accuracy and stability but also high spectral purity, low phase noise and excellent frequency agility.

Total digital control

Unlike some other generators which only provide digital control of frequency, every function is digitally controlled enabling complete instrument set-ups to be stored, or full remote control to be implemented (TG2000 only).

Wide frequency and amplitude range

The TG2000 can generate waveforms between 0.001Hz and 20MHz with a resolution of six digits and a one year accuracy better than 10ppm. The TG1000 has a 10MHz limit.


Amplitude is variable between 5mV and 20V pk-pk from a source impedance of 50Ω or $600\Omega.$

Unlike many generators, the waveform quality remains excellent over the full amplitude range.

RS-232 and USB interfaces

The TG2000 also includes both an RS-232 interface and USB interface.

These interfaces can be used for remote control of all of the instrument functions and for remotely storing instrument set-ups.



- ▶ 0.001Hz to 10MHz or 20MHz frequency range, 6 digits or 1mHz setting resolution.
- ▶ 1ppm stability and better than 10 ppm absolute accuracy for one year.
- Sine, square, triangle, positive pulse and negative pulse waveforms.
- Low distortion, high spectral purity sine waves.
- ▶ Internal sweep, linear or logarithmic, full range phase continuous, adjustable marker.
- ▶ Modulations modes of gated, AM, FSK and tone switching; built-in trigger generator.
- ▶ 5mV to 20V pk-pk output from 50 Ω or 600 Ω ; plus multi function auxiliary output.
- ► Storage for up to nine complete instrument set-ups in non-volatile memory.
- ► Fully programmable via RS-232 or USB interfaces (TG2000 only).

Ease of use

The TG1000 and TG2000 are particularly easy to use. All of the main information is clearly displayed on a backlit LCD with 4 rows of 20 characters. Sub menus are used for the modulation modes and other complex functions.

All parameters can be entered directly from the numeric keypad. Alternatively most parameters can be incremented or decremented using the rotary encoder for quasi-analogue control.

Frequency or period entry

The generator frequency can be set in terms of either frequency or period.

Numeric entry is floating point using whatever units the operator prefers.

Flexible amplitude entry

Amplitudes can be entered in terms of peak to peak voltage, RMS voltage or dBm.

The output impedance can be set to 50Ω or 600Ω , and the amplitude can be set in terms of either the voltage into the correct termination, or the source EMF (for a high impedance load).

Quick recall of settings

Both generators provide nine memories for storing settings.

Because all parameters are controlled electronically, the memories store the full set-up of the instrument and automated test sequences are easy to set up.

In addition to the nine user memories, the current state of the instrument is saved at switch off. The user can choose to have this state restored at switch on, or choose a pre-defined default set-up.

Synchronisation

The auxiliary output socket can provide any one of three different Sync. signals.

Waveform Sync is a 50% duty cycle square wave at the frequency of the main output.

Sweep Sync. outputs a pulse at the start of each sweep and can also output a pulse at a user defined marker frequency.

Trigger Out provides a replica of the trigger signal which can be from the trigger input socket, the internal trigger/gate generator, the manual trigger key, or the bus interface.

Modulation modes

Sweep

All waveforms can be swept over their full frequency range (0.2Hz minimum) at a rate variable between 50 milliseconds and more than 15 minutes. The sweep is fully phase continuous.

Sweep can be linear or logarithmic, single or continuous. Single sweeps can be triggered from the front panel, the trigger input, or the digital interfaces.

A sweep marker is provided that is adjustable whilst sweep is running. The markers can provide a visual indication of frequency points on a 'scope or chart recorder.

Gated

The Gated mode sets the output signal on or off depending on the gating signal state.

The gating source can be the front panel key, internal trigger generator, trigger input socket, or bus interface signal.

AM

External Amplitude Modulation of up to 100% is available for all waveforms via the VCA input.

FSK

Frequency Shift Keying provides phase coherent switching between two selected frequencies at a rate defined by the source.

The switching source can be the front panel key, internal trigger generator, trigger input socket, or bus interface signal.

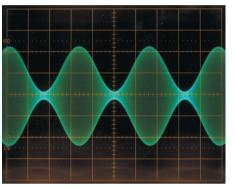
Tone Switching

The generator can be set to switch between a number of different frequencies in response to a trigger signal.

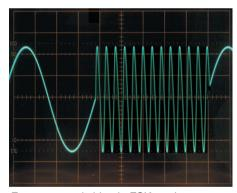
Up to 16 frequencies can be defined.



Phase continuous frequency sweep.



Amplitude modulation using an external sine wave modulation source.



Frequency switching in FSK mode.

See the difference!

Ultimately what matters in a function generator is the quality of the output signal.

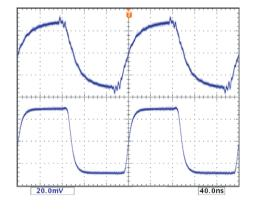
The TG1000/2000 maintains the TTi reputation for high signal quality at all frequencies and all levels.

The waveform capture opposite shows just how much difference that can make!

The 'scope display opposite was captured from two 5MHz square wave signals each at 60mV pk-pk level into $50~\Omega$.

The upper waveform is from a widely available competitive DDS generator.

The lower waveform is from a TG2000.



with the precision of Direct Digital Synthesis

and full digital control via RS-232 or USB (TG2000 only)

A new price point

The TG1000/2000 breaks new ground by offering a high quality DDS function generator at a significantly lower price.

DDS (direct digital synthesis) is a technique for generating waveforms digitally using a phase accumulator, a look-up table and a DAC. The accuracy and stability of the resulting waveforms is related to that of the crystal master clock.

When correctly engineered, the DDS generator offers not only exceptional accuracy and stability but also high spectral purity, low phase noise and excellent frequency agility.

Total digital control

Unlike some other generators which only provide digital control of frequency, every function is digitally controlled enabling complete instrument set-ups to be stored, or full remote control to be implemented (TG2000 only).

Wide frequency and amplitude range

The TG2000 can generate waveforms between 0.001Hz and 20MHz with a resolution of six digits and a one year accuracy better than 10ppm. The TG1000 has a 10MHz limit.


Amplitude is variable between 5mV and 20V pk-pk from a source impedance of 50Ω or $600\Omega.$

Unlike many generators, the waveform quality remains excellent over the full amplitude range.

RS-232 and USB interfaces

The TG2000 also includes both an RS-232 interface and USB interface.

These interfaces can be used for remote control of all of the instrument functions and for remotely storing instrument set-ups.



- ▶ 0.001Hz to 10MHz or 20MHz frequency range, 6 digits or 1mHz setting resolution.
- ▶ 1ppm stability and better than 10 ppm absolute accuracy for one year.
- Sine, square, triangle, positive pulse and negative pulse waveforms.
- Low distortion, high spectral purity sine waves.
- ▶ Internal sweep, linear or logarithmic, full range phase continuous, adjustable marker.
- ▶ Modulations modes of gated, AM, FSK and tone switching; built-in trigger generator.
- ▶ 5mV to 20V pk-pk output from 50 Ω or 600 Ω ; plus multi function auxiliary output.
- ► Storage for up to nine complete instrument set-ups in non-volatile memory.
- ► Fully programmable via RS-232 or USB interfaces (TG2000 only).

Ease of use

The TG1000 and TG2000 are particularly easy to use. All of the main information is clearly displayed on a backlit LCD with 4 rows of 20 characters. Sub menus are used for the modulation modes and other complex functions.

All parameters can be entered directly from the numeric keypad. Alternatively most parameters can be incremented or decremented using the rotary encoder for quasi-analogue control.

Frequency or period entry

The generator frequency can be set in terms of either frequency or period.

Numeric entry is floating point using whatever units the operator prefers.

Flexible amplitude entry

Amplitudes can be entered in terms of peak to peak voltage, RMS voltage or dBm.

The output impedance can be set to 50Ω or 600Ω , and the amplitude can be set in terms of either the voltage into the correct termination, or the source EMF (for a high impedance load).

Quick recall of settings

Both generators provide nine memories for storing settings.

Because all parameters are controlled electronically, the memories store the full set-up of the instrument and automated test sequences are easy to set up.

In addition to the nine user memories, the current state of the instrument is saved at switch off. The user can choose to have this state restored at switch on, or choose a pre-defined default set-up.

Synchronisation

The auxiliary output socket can provide any one of three different Sync. signals.

Waveform Sync is a 50% duty cycle square wave at the frequency of the main output.

Sweep Sync. outputs a pulse at the start of each sweep and can also output a pulse at a user defined marker frequency.

Trigger Out provides a replica of the trigger signal which can be from the trigger input socket, the internal trigger/gate generator, the manual trigger key, or the bus interface.

Modulation modes

Sweep

All waveforms can be swept over their full frequency range (0.2Hz minimum) at a rate variable between 50 milliseconds and more than 15 minutes. The sweep is fully phase continuous.

Sweep can be linear or logarithmic, single or continuous. Single sweeps can be triggered from the front panel, the trigger input, or the digital interfaces.

A sweep marker is provided that is adjustable whilst sweep is running. The markers can provide a visual indication of frequency points on a 'scope or chart recorder.

Gated

The Gated mode sets the output signal on or off depending on the gating signal state.

The gating source can be the front panel key, internal trigger generator, trigger input socket, or bus interface signal.

AM

External Amplitude Modulation of up to 100% is available for all waveforms via the VCA input.

FSK

Frequency Shift Keying provides phase coherent switching between two selected frequencies at a rate defined by the source.

The switching source can be the front panel key, internal trigger generator, trigger input socket, or bus interface signal.


Tone Switching

The generator can be set to switch between a number of different frequencies in response to a trigger signal.


Up to 16 frequencies can be defined.



Phase continuous frequency sweep.



Amplitude modulation using an external sine wave modulation source.



Frequency switching in FSK mode.

See the difference!

Ultimately what matters in a function generator is the quality of the output signal.


The TG1000/2000 maintains the TTi reputation for high signal quality at all frequencies and all levels.

The waveform capture opposite shows just how much difference that can make!

The 'scope display opposite was captured from two 5MHz square wave signals each at 60mV pk-pk level into $50~\Omega$.

The upper waveform is from a widely available competitive DDS generator.

The lower waveform is from a TG2000.



Technical Specifications

Specifications apply at 18°- 28°C after 1 hour warm-up, at maximum output into 50Ω.

FREQUENCY

All waveforms are derived from a crystal clock using Direct Digital Synthesis. 1mHz to 10MHz (TG1000) or 20MHz (TG2000) Frequency Range:

Resolution: 6 digits or 1mHz

±10ppm for 1 year, 18°C to 28°C; ±1mHz below 0.2Hz Accuracy:

Typically <1ppm/°C outside of 18°C to 28°C

WAVEFORMS

Sinewave Range:

1mHz to 10MHz/20MHz

Resolution: 6 digits or 1mHz Distortion

<0.3% THD to 20kHz (typically 0.1%), <-45dBc to 300kHz, <-35dBc to 20MHz (typically <-40dBc)</p> Non harmonically related spurii <-55dBc to 1MHz, Spurii:

<(-55dBc + 6dB/octave) 1MHz to 20MHz Output Level: 5mV to 20V pk-pk from 50Ω or 600Ω

Squarewave

1mHz to 10MHz/20MHz 6 digits or 1mHz Range: Resolution:

variable 20% to 80% in 1% steps Symmetry:

Aberrations <5% + 2mV

Rise & Fall Times: 5mV to 20V pk-pk from 50Ω or 600Ω Output Level

Triangle

1mHz to 1MHz Range: Resolution: 6 digits or 1mHz <0.5% to 100kHz

Output Level: 5mV to 20V pk-pk from 50Ω or 600Ω

Positive and Negative Pulse

Range: 1mHz to 10MHz/20MHz

Resolution: 6 digits or 1mHz variable 20% to 80% in 1% steps

Aberrations <5% + 2mV

Rise & Fall Times: <22ns

Output Level

2.5mV to 10V pk-pk from 50/600Ω positive or negative only pulses with respect to the DC Offset baseline

MODULATION MODES

Continuous

Continuous cycles of the selected waveform are output at the selected frequency

Non phase-coherent signal keying - output is On while Gate signal is high and Off

Carrier frequency:

From 0.1Hz to 10MHz/20MHz

Trigger rep. rate: Gate source:

dc to 100kHz external, dc to 5kHz internal Front panel MAN TRIG key, Internal Gate Generator, TRIG/GATE input, or Remote Interface

Sweep

Carrier waveforms:

Sweep Mode:

Linear or logarithmic, single or continuous 0.2Hz to 10MHz/20MHz in one range. Phase continuous. Sweep Width:

Independent setting of the start and stop frequency

50ms to 999s (3 digit resolution) Sweep Time:

Available from AUX output. Variable during sweep The sweep may be free run or triggered from: front panel MAN TRIG key, TRIG/GATE input, or Remote Interface Sweep Trigger

Amplitude Modulation

Carrier frequency: 1mHz to 10MHz/20MHz

Carrier waveforms:

Modulation source: VCA IN socket

Frequency Shift Keying (FSK) Phase coherent switching between two selected frequencies at a rate defined by the

switching signal source.

1Hz to 10MHz/20MHz Carrier frequency:

Carrier waveforms dc to 5kHz (internal), dc to 1MHz (external) Switch rate

Front panel MAN TRIG key, Internal Trigger Generator, Switching signal TRIG/GATE input, or Remote Interface

Designed and built in Europe by:



Thurlby Thandar Instruments Ltd.

Glebe Road, Huntingdon. Cambs. PE29 7DR United Kingdom (UK)

Tel: +44 (0)1480 412451 Fax: +44 (0)1480 450409 Email: info@aimtti.com Web: www.aimtti.com

The tone is output while the trigger signal is high, and stopped when the trigger signal is low. The next tone is output when the trigger signal goes high again.

Carrier waveforms:

Up to 16 frequencies between 1Hz and 10MHz/20MHz Frequency list:

Min. switching time: 1ms per tone Switching source:

Front panel MAN TRIG key, Internal Trigger Generator, TRIG/GATE input, or Remote Interface

Internal Trigger/Gate Generator

0.2ms to 999s (resolution 0.2 ms) Waveform Square wave (1:1 duty cycle)

MAIN OUTPUT

Output Impedance: 50Ω or 600Ω switchable

5mV to 20V pk-pk open circuit (2.5mV to10V into 50/600Ω) Amplitude: Output can be specified as V-HiZ (open circuit value) or V (potential difference) in pk-pk, RMS or dBm. Note that in positive or negative Pulse modes the amplitude range is 2.5mV to 10V pk-pk O/C.

Accuracy: $\pm 3\% \pm 1$ mV at 1kHz into $50\Omega/600\Omega$

±0.2dB to 500kHz; ±1dB to 10MHz; ±2dB to 20MHz Flatness:

 $\pm 10V$ from $50\Omega/600\Omega$. DC offset plus signal peak limited to

±10V. Accuracy ±3% ±10mV

Resolution 3 digits for both amplitude and offset

AUXILIARY OUTPUT

Multi-function output user definable to be any of the following:

Outputs a 50% duty cycle squarewave at the main wave Waveform Sync:

form frequency

Outputs a replica of the current trigger signal Trigger Out:

Outputs a trigger signal at the start of sweep (for synchronising an oscilloscope or chart recorder). Can additionally

output a sweep marker.

Signal Levels: Output Impedance 50Ω nominal. Logic levels of <0.8V and

>3V. Sweep Sync is a 3 level waveform, low at start of sweep, high at end of sweep, with a narrow 1V pulse at the

INPUTS

Ext Trig/Gate

Frequency Range: DC to 1MHz for FSK; DC to 100kHz for Gate; DC to 2.5kHz

for Tone and Sweep

Signal Range: Nominal TTL level threshold; maximum input ±10V 100ns for Gate/FSK; 0.2ms for Sweep and Tone Min. Pulse Width:

Input Impedance: Typically 10kΩ

DC - 100kHz Frequency Range:

2.5V for 100% level change at maximum output

Input Impedance: Typically 6kΩ

INTERFACES (TG2000 only)

Full remote control facilities are available through the RS232 or USB interfaces. Variable Baud rate (19200 max), 9-pin D-connector. As RS232:

well as operating in a conventional RS-232 mode the interface can be operated in addressable mode whereby up to 32 instruments can be addressed from one RS-232 port Standard USB hardware connection. Conforming USB 1.1

GENERAL

USB:

20 character x 4 row alphanumeric LCD Display:

Data Entry: Keyboard selection of mode, waveform etc.; value entry direct by numeric keys or by rotary control.

Stored Settings: Up to 9 complete instrument set-ups may be stored in

battery-backed memory. Size & Weight:

260(W) x 88(H) x 235(D) mm; 2kg (4.5lb)

100V, 110-120V or 220-240V $\pm 10\%$ 50/60Hz, adjustable internally. 40VA max. Installation Category II.

Operating Range: +5°C to 40°C, 20-80% RH

Storage Range: -20°C to +60°C Indoor use at altitudes up to 2000m, Pollution Degree 2

Safety & EMC: Complies with EN6010-1 and EN61326

Thurlby Thandar Instruments Ltd. operates a policy of continuous development and reserves the right to alter specifications without prior notice.





AIM & THURLBY THANDAR INSTRUMENTS TG1000 & TG2000



10MHz & 20MHz DDS function generators

Sweep, AM, FSK & Tone switching modes

RS-232 and USB interfaces (TG2000 only)

Direct Digital Synthesis









Product Summary

Laboratory Power Supplies

Bench and system power supplies from 30 watts up to 1200 watts using linear, mixed-mode and PowerFlex regulation technologies.

Waveform Generators

Analog and digital (DDS) function generators, true arbitrary generators, arbitrary/function generators and pulse generators.

Precision Measurement Instruments

Benchtop DMMs, frequency counters, component measurement instruments (LCR), electronic dc loads, current probes.

RF and EMC Test Equipment

Spectrum analyzers, signal generators, frequency counters, power meters, emc measurement instruments.



Company name and product brands

Thurlby Thandar Instruments Ltd. (TTi) is one of Europe's leading manufacturers of test and measurement instruments.

Products have been sold under two brand names:

TTi and Aim.





In the future, however, the full product range will be branded Aim-TTi.



This changeover will be gradual and many products will continue to carry the TTi or Aim brands for some time to come.

Web Addresses (URLs)

for the time being.

The preferred URL for obtaining information concerning Aim-TTi products is:

www.aimtti.com (international customers)

Customers in the UK should use the URL: www.aimtti.co.uk

Customers in the USA should use the URL: www.aimtti.us

Note that previous URLs such as www.tti-test.com will continue to operate

Designed and built in Europe by:



Thurlby Thandar Instruments Ltd.

Glebe Road, Huntingdon, Cambridgeshire PE29 7DR England (United Kingdom)

Tel: +44 (0)1480 412451 Fax: +44 (0)1480 450409

Email: info@aimtti.com Web: www.aimtti.com

X-ON Electronics

Largest Supplier of Electrical and Electronic Components

Click to view similar products for Inrush Current Limiters category:

Click to view products by TTI Aim manufacturer:

Other Similar products are found below:

B57234S330M SL12-22101-AT B57213P0800M301 MT8950AC SL22 20005-B B57235S0259M000V9 B57213P0470M351
B57213P0220M301 B57213P0109M301 B57211P0121M351 AS35 1R040 B57213P0709M301 B57211P0470M301 B57213P0330M301
B57213P0330M351 041337D CL-120AB SL22 2R515-A B57235S479MV9 B57237S0479M051V9 B57236S0259M051V9 SL03 50001
SL03 20001 NT03 10052 SL15 22101 SL08 4R003 SL15 5R007-A SL08 10001 SL22 16005 AS35 2R035 SL15 60004-A SL125R005
SL08 12101-A SL08 10002-A SL05-5R003 MS32 1R036-B MS32 15012-B MS22 12103-B MM35 1R550-DIN MM35 1R050 MM35
0R560-DIN MM35 0R280-DIN B57236S0229M000V9 CL-130A 33510B CL-80AB CL-140AB AS32 0R530-100 AS32 10015 AS32
1R030-100