



3-terminal Filters, SMD Array

For high-speed signal line (cellular band compatible)

MEA-D/-PH series

MEA1210D 1210[0504 inch]*
MEA1210PH 1210[0504 inch]
MEA1608PH 1608[0603 inch]

* Dimensions Code JIS[EIA]

REMINDERS FOR USING THESE PRODUCTS

Before using these products, be sure to request the delivery specifications.

SAFETY REMINDERS

Please pay sufficient attention to the warnings for safe designing when using these products.

⚠ REMINDERS
 The storage period is less than 12 months. Be sure to follow the storage conditions (Temperature: 5 to 40°C, Humidity: 10 to 75% RH or less). If the storage period elapses, the soldering of the terminal electrodes may deteriorate.
On not use or store in locations where there are conditions such as gas corrosion (salt, acid, alkali, etc.).
 Before soldering, be sure to preheat components. The preheating temperature should be set so that the temperature difference between the solder temperature and chip temperature does not exceed 150°C.
 Soldering corrections after mounting should be within the range of the conditions determined in the specifications. If overheated, a short circuit, performance deterioration, or lifespan shortening may occur.
When embedding a printed circuit board where a chip is mounted to a set, be sure that residual stress is not given to the chip due to the overall distortion of the printed circuit board and partial distortion such as at screw tightening portions.
Self heating (temperature increase) occurs when the power is turned ON, so the tolerance should be sufficient for the set thermal design.
 Carefully lay out the coil for the circuit board design of the non-magnetic shield type. A malfunction may occur due to magnetic interference.
Use a wrist band to discharge static electricity in your body through the grounding wire.
On not expose the products to magnets or magnetic fields.
On not use for a purpose outside of the contents regulated in the delivery specifications.
The products listed on this catalog are intended for use in general electronic equipment (AV equipment, telecommunications equipment, home appliances, amusement equipment, computer equipment, personal equipment, office equipment, measurement equipment, industrial robots) under a normal operation and use condition. The products are not designed or warranted to meet the requirements of the applications listed below, whose performance and/or quality require a more stringent level of safety or reliability, or whose failure, malfunction or trouble could cause serious damage to society, person or property.
If you intend to use the products in the applications listed below or if you have special requirements exceeding the range or conditions

- (1) Aerospace/Aviation equipment
- (2) Transportation equipment (cars, electric trains, ships, etc.)
- (3) Medical equipment
- (4) Power-generation control equipment

set forth in the each catalog, please contact us.

- (5) Atomic energy-related equipment
- (6) Seabed equipment
- (7) Transportation control equipment

- (8) Public information-processing equipment
- (9) Military equipment
- (10) Electric heating apparatus, burning equipment
- (11) Disaster prevention/crime prevention equipment
- (12) Safety equipment
- (13) Other applications that are not considered general-purpose applications

When designing your equipment even for general-purpose applications, you are kindly requested to take into consideration securing protection circuit/device or providing backup circuits in your equipment.



3-terminal Filters, SMD Array

For high-speed signal line (cellular band compatible)

Product compatible with RoHS directive
Halogen-free
Compatible with lead-free solders

Overview of the MEA-D/-PH Series

FEATURES

- O Single chip for 2-line or 4-line filters, and compatible with high-density mounting.
- Ocompact with a low profile design.
- O Effective as a desensitization countermeasure in information transmission terminals such as smart phones.
- On be used for signal lines of mobile device displays.

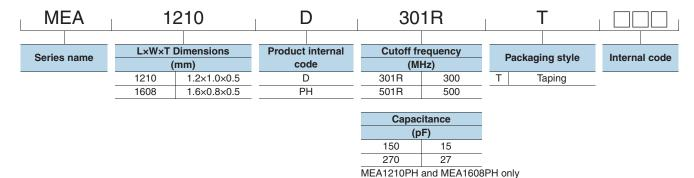
MEA1210D

O Low strain to signal waveforms after passing the filter.

APPLICATION

Noise removal from signal lines of smart phones, digital cameras, PCs, game machines, flat TVs, etc.

PART NUMBER CONSTRUCTION



■ OPERATING TEMPERATURE RANGE, PACKAGE QUANTITY, PRODUCT WEIGHT

	Temperature range			
Туре	Operating temperature	Storage temperature*	Package quantity	Individual weight
	(°C)	(°C)	(pieces/reel)	(mg)
MEA1210D	-40 to +85	-40 to +85	4,000	3
MEA1210PH	-40 to +85	-40 to +85	4,000	3
MEA1608PH	-40 to +85	-40 to +85	4,000	3.5

^{*} The Storage temperature range is for after the circuit board is mounted.

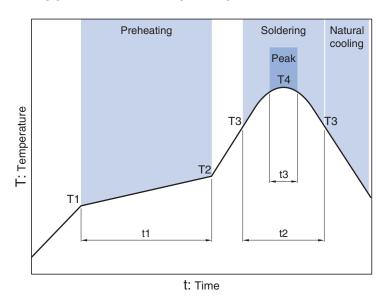
RoHS Directive Compliant Product: See the following for more details related to RoHS Directive compliant products. http://www.tdk.co.jp/rohs/

O Halogen-free: Indicates that CI content is less than 900ppm, Br content is less than 900ppm, and that the total CI and Br content is less than 1500ppm.



Overview of the MEA-D/-PH Series

■ RECOMMENDED REFLOW PROFILE



Preheati	ng		Solderin	g	Peak	
Temp.		Time	Temp.	Time	Temp.	Time
T1	T2	t1	Т3	t2	T4	t3
150°C	180°C	60 to 120s	230°C	30 to 60s	250 to 260°C	10s max.

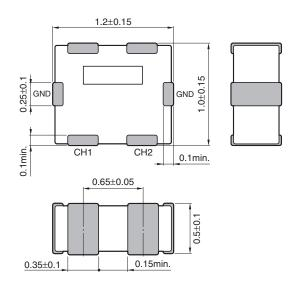


MEA-D series

MEA1210D Type

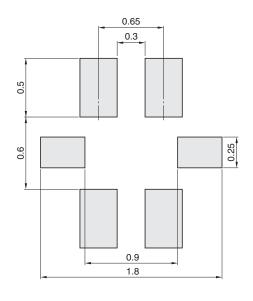


SHAPE & DIMENSIONS

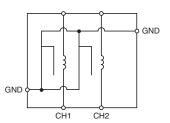


Dimensions in mm

■ RECOMMENDED LAND PATTERN



CIRCUIT DIAGRAM



Dimensions in mm

[•] All specifications are subject to change without notice.



MEA-D series **MEA1210D Type**

ELECTRICAL CHARACTERISTICS

CHARACTERISTICS SPECIFICATION TABLE

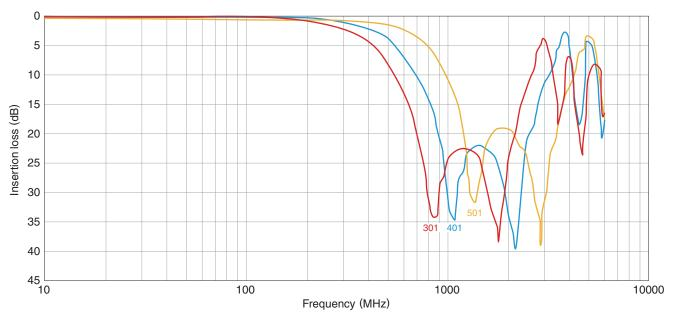
Cutoff frequency (MHz)typ.	Insertion loss 20dB frequency range (MHz)	Rated voltage (V)max.	Rated current (mA)max.	Part No.
300	700 to 2000	10	100	MEA1210D301RT□□□
400	900 to 2000	10	100	MEA1210D401RT
500	1500 to 3000	10	100	MEA1210D501RT

 $\bigcirc \ \text{Measurement equipment}$

Measurement item	Product No.	Manufacturer
Frequency characteristics	N5230C	Agilent Technologies

^{*} Equivalent measurement equipment may be used.

□ INSERTION LOSS VS. FREQUENCY CHARACTERISTICS



 $\bigcirc \ {\bf Measurement\ equipment}$

Product No.	Manufacturer
N5230C	Agilent Technologies

^{*} Equivalent measurement equipment may be used.

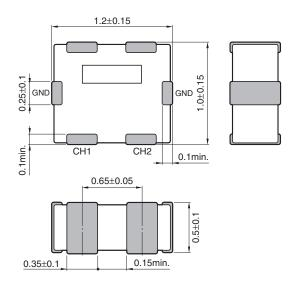


MEA-PH series

MEA1210PH Type

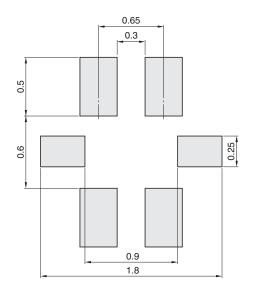


SHAPE & DIMENSIONS

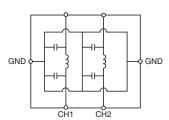


Dimensions in mm

■ RECOMMENDED LAND PATTERN



CIRCUIT DIAGRAM



Dimensions in mm

[•] All specifications are subject to change without notice.



MEA-PH series **MEA1210PH Type**

ELECTRICAL CHARACTERISTICS

CHARACTERISTICS SPECIFICATION TABLE

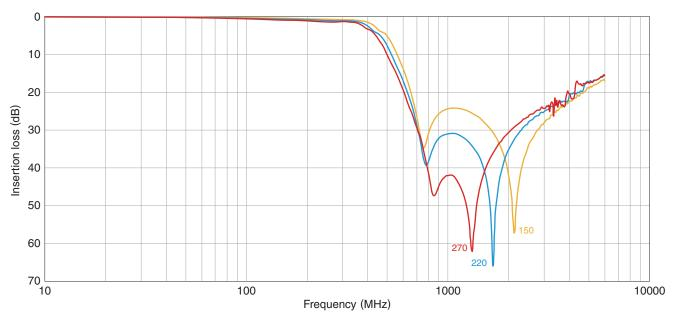
Capacitance (pF)	Cutoff frequency (MHz)typ.	Insertion loss 20dB frequency range (MHz)	Rated voltage (V)max.	Rated current (mA)max.	Part No.
27	390	800 to 3000	6.3	100	MEA1210PH270T□□□
22	410	800 to 3000	6.3	100	MEA1210PH220T□□□
15	430	800 to 3000	6.3	100	MEA1210PH150T□□□

O Measurement equipment

Measurement item	Product No.	Manufacturer
Capacitance	4294A	Agilent Technologies
Frequency characteristics	N5230C	Agilent Technologies

^{*} Equivalent measurement equipment may be used.

☐ INSERTION LOSS VS. FREQUENCY CHARACTERISTICS



$\bigcirc \ \text{Measurement equipment}$

	• •
Product No.	Manufacturer
N5230C	Agilent Technologies

^{*} Equivalent measurement equipment may be used.

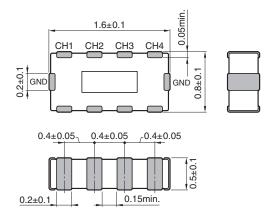


MEA-PH series

MEA1608PH Type

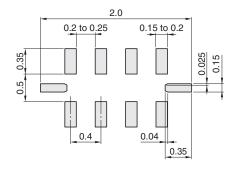


■SHAPE & DIMENSIONS



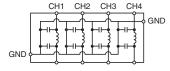
Dimensions in mm

■ RECOMMENDED LAND PATTERN



Dimensions in mm

CIRCUIT DIAGRAM



[•] All specifications are subject to change without notice.



MEA-PH series **MEA1608PH Type**

ELECTRICAL CHARACTERISTICS

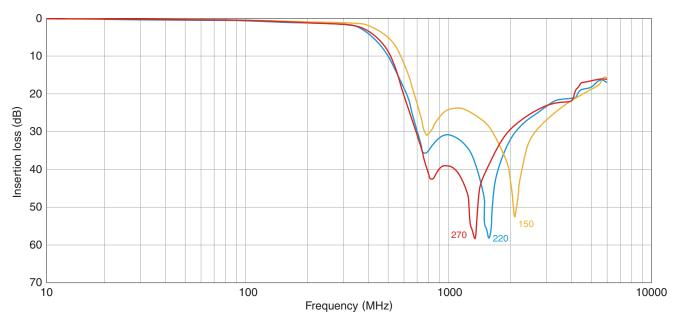
CHARACTERISTICS SPECIFICATION TABLE

Capacitance (pF)	Cutoff frequency (MHz)typ.	Insertion loss 20dB frequency range (MHz)	Rated voltage (V)max.	Rated current (mA)max.	Part No.
27	410	800 to 3000	6.3	100	MEA1608PH270T□□□
22	420	800 to 3000	6.3	100	MEA1608PH220T□□□
15	480	800 to 3000	6.3	100	MEA1608PH150T□□□

O Measurement equipment

Measurement item	Product No.	Manufacturer
Capacitance	4294A	Agilent Technologies
Frequency characteristics	N5230C	Agilent Technologies

☐ INSERTION LOSS VS. FREQUENCY CHARACTERISTICS



$\bigcirc \ {\bf Measurement\ equipment}$

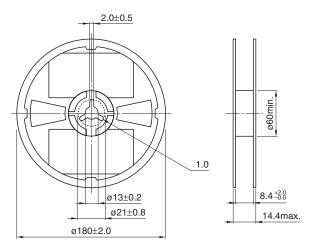
Product No.	Manufacturer
N5230C	Agilent Technologies

^{*} Equivalent measurement equipment may be used.

MEA-D/-PH series

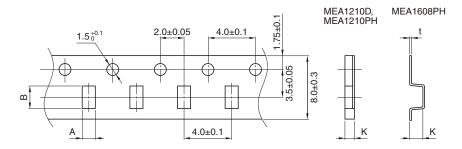
Packaging style

REEL DIMENSIONS



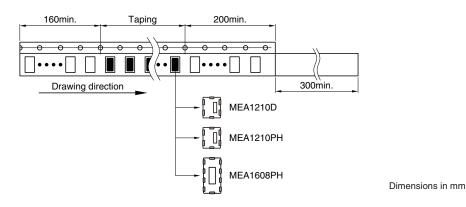
Dimensions in mm

TAPE DIMENSIONS



Dimensions in mm

Type	Α	В	K	t
MEA1210D	1.20±0.05	1.45±0.05	0.73max.	_
MEA1210PH	1.20±0.05	1.45±0.05	0.73max.	_
MEA1608PH	1.00±0.10	1.80±0.10	1.0max.	0.25±0.05



[•] All specifications are subject to change without notice.

X-ON Electronics

Largest Supplier of Electrical and Electronic Components

Click to view similar products for Feed Through Capacitors category:

Click to view products by TDK manufacturer:

Other Similar products are found below:

4700-003MLF 4700-053LF 4701-001MLF 4701-002MLF 0805J1000101MCTE01 SSM1-402E-05B SSM1-402E-10B SSM1-501P-10T1 SSM1-402E-10T1 SSM1-152P-05T1 4700-009MLF SSM1-101Z-05B SSM1F-402E-10T1 SSM1-202P-05T1 0805J0500471MATE03 PSM4-103Z-20T0 0805J1000470MATE03 SSM1-402Z-10T1 PSM4F-402Z-20T0 NFM31HK103R2A3L NFM15CC222D1C3D NFM18PC225B1A3D NFM18PS105D0J3D NFM18CC101R1C3D/BKN CX0603MRX5R6BB224 CX0603MRX7R9BB103 CX0805MRX7R0BB103 CX1206MKX7R7BB224 0805J0500473MXTE03 0805J0500223MXTE03 0805J1000102MXTE07 CX0603MRX7R0BB472 PSM4-103Z-20B DSS1NB32A223Q91A DSS1NB31H104Q91A NFE61PT330B1H9L NFM21HC223R1H3D NFM21PC225B0J3D NFM31KC104R1H3L NFM3DCC102R1H3L NFM3DCC223R1H3L NFM3DPC223R1H3L NFM41CC471R2A3L DSS1NB32A102Q91A NFM18CC222R1C3D NFM18PS474R0J3D NFM21HC105R1C3D NFM21PC224R1C3D NFM31KC104R2A3L NFM31KC223R1H3L