



Red Dot Design Award Winner 2014



Perfect synergy of Swiss precision and Italian design

Introducing Ergo-tek from Ideal-tek.

New cutters and pliers handles' set a new benchmark in ergonomics.

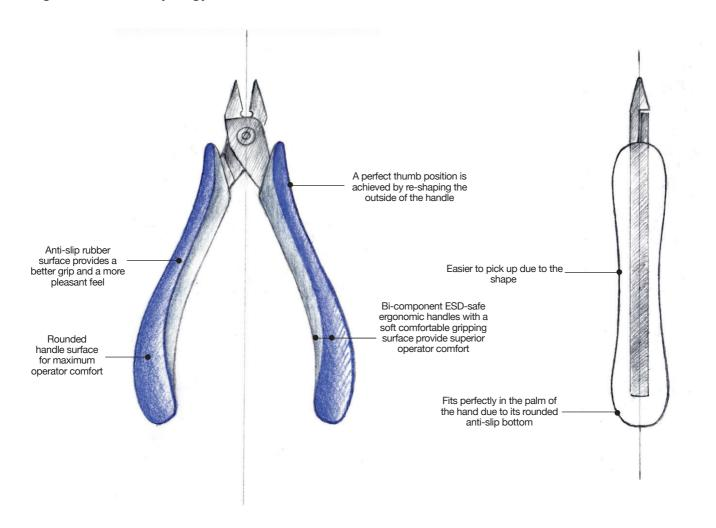
Following the User-Centered Design approach of one of the world's most respected research universities (University of Milan), over a two year period, Ideal-tek gained a full understanding of the needs, wants and frustrations of end users.

Subsequent painstaking attention to detail at every stage of the design process resulted in the creation of the ideal handles.

Precision Swiss manufacture provides quality, accuracy and longevity.

The addition of Italian design brings beauty and elegance.

Ergo-tek. Perfect synergy.



click here to download the Paper Abstract





Handles

2-Component ESD-safe user-friendly Ergonomic handles with a soft comfortable gripping surface.

For every handles production lot Ideal-Tek performs the following tests:

- · point to point resistance
- surface resistance
- decay time analysis







Material & Hardness

High quality ball bearing steel

• 45 Rockwell Hardness (HRC) for pliers

• 63 Rockwell Hardness for cutters

Pyrometer controlled inductive hardening

Superior no-scratch/antiglare satin finish


For every single production lot Ideal-Tek performs metallographic and hardness profile analysis.





Cutting Blades & Wire Definition

Cutting blades definition







Wire definition

- SOFT wire, copper, aluminium, tensile strength 250 MPa
- · MEDIUM-HARD wire, stainless steel wire, material 1.4301, tensile strength 800 MPa
- HARD wire, stainless steel wire, material 1.4301, tensile strength 1800 MPa

100% visual inspection







More Features

- · Dual leaf springs made of stainless steel
- · Lap joint with screw, to achive a high level of strength and precision
- Nuts made of hardened alloy steel to resist high cutting load
- · Fine-pitched screw for perfect joint adjustment
- Perfect symmetry







Free Test & Maintenance

The application engineering of the Ideal-Tek factory will conduct test cutting and cutting evaluations at no charge upon the receipt of test wire samples. We also provide free cutter model recommendations.

In order to preserve your cutters perfectly efficient keep a thin oil film on the tips head.



click here to see the maintenance (VIDEO)





Head Shape & Available models

CUTTERS

- Oval
- **Tapered**
- Tapered & Relieved
- Wire Lead Catchers
- Special

PLIERS

- Snipe Nose
- Flat & Round Nose





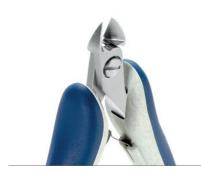


Oval Cutters




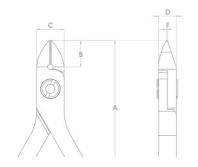
Small robust, slim shape, and optimum balance between durability and accessibility.

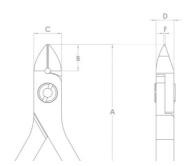
Large strong and durable, for intensive cutting operations. Extra Large very strong and durable, for intensive cutting operations.

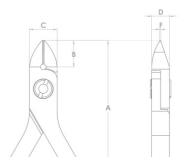












CUTTING CAPACITY

Art. No.	Туре	A (mm)	B (mm)	C (mm)	D (mm)	F (mm)	Cutting Edges	(mm)	oft (AGW)	Med (mm)	lium (AGW)	(mm) (AGW	
E5140	Small	125	10	10	6.4	0.5	Semi-Flush	0.2-1.2	32-17	0.1-1.0	38-18	0.03-0.6	48-23
E5141	Small	125	10	10	6.4	0.5	Flush	0.1-1.2	38-17	0.1-1.0	38-18	-	-
E5142	Small	125	10	10	6.4	0.5	Full-Flush	0.1-1.0	38-18	0.1-0.8	38-20	-	-
E5150	Large	125	12.5	12.5	6.4	0.5	Semi-Flush	0.3-1.6	29-14	0.1-1.3	38-16	0.03-0.7	48-21
E5151	Large	125	12.5	12.5	6.4	0.5	Flush	0.2-1.6	32-14	0.1-1.2	38-17	-	-
E5152	Large	125	12.5	12.5	6.4	0.5	Full-Flush	0.2-1.2	32-17	0.1-1.0	38-18	-	-
E5160	Extra Large	130	14	16	6.4	0.5	Semi-Flush	0.4-2.0	26-12	0.3-1.6	29-14	0.05-0.9	44-19
E5161	Extra Large	130	14	16	6.4	0.5	Flush	0.3-1.6	29-14	0.3-1.5	29-15	-	-
E5162	Extra Large	130	14	16	6.4	0.5	Full-Flush	0.3-1.6	29-14	0.3-1.1	29-17	-	-



Tapered Cutters

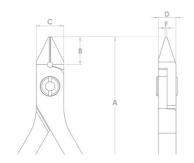


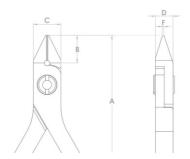
Small pointed head shape, slim and optimum balance between durability and accessibility.

Large robust and versatile, pointed head shape to increase accessibility when limited space.









CUTTING CAPACITY

Art. No.	Туре	A (mm)	B (mm)	C (mm)	D (mm)	F (mm)	Cutting Edges	(mm) Soft (AGW)		Med (mm)	lium (AGW)	(mm)	rd (AGW)		
E5340	Small	125	10	10	6.4	0.5	Semi-Flush	0.2-1.2	32-17	0.1-1.0	38-18	0.03-0.6	48-23		
E5341	Small	125	10	10	6.4	0.5	Flush	0.1-1.2	38-17	0.1-1.0	38-18	-	-		
E5342	Small	125	10	10	6.4	0.5	Full-Flush	0.1-1.0	38-18	0.1-0.8	38-20	-	-		
E5350	Large	125	12.5	12.5	6.4	0.5	Semi-Flush	0.3-1.6	29-14	0.1-1.0	38-18	0.03-0.7	48-21		
E5351	Large	125	12.5	12.5	6.4	0.5	Flush	0.2-1.6	32-14	0.1-1.2	38-17	-	-		
E5352	Large	125	12.5	12.5	6.4	0.5	Full-Flush	0.2-1.2	32-17	0.1-1.0	38-18	-	-		

www.ideal-tek.com

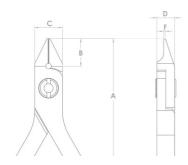


Tapered & Relieved Cutters



Small pointed head shape and deep relief for a very low profile to maximize accessibility when limited space.





CUTTING CAPACITY

Art. No.	Туре	A (mm)	B (mm)	C (mm)	D (mm)	F (mm)	Cutting Edges	(mm) (AGW)		Medium (mm) (AGW)		(mm) (AGW)	
E5540	Small	125	10	10	6.4	0.5	Semi-Flush	0.2-1.2	32-17	0.1-1.0	38-18	-	-
E5541	Small	125	10	10	6.4	0.5	Flush	0.1-1.2	38-17	0.1-0.4	38-26	-	-
E5542	Small	125	10	10	6.4	0.5	Full-Flush	0.1-0.8	38-20	0.1-0.4	38-26	-	-



www.ideal-tek.com

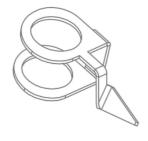


Wire Lead Catcher



Wire Lead Catcher, made of stainless steel AISI 304, for our high precision cutters with 10mm box or 12,5mm box. Wire Lead Catcher fits Oval, Tapered and Tapered & Relieved cutters only.





Art. No.	Туре	Description
WLC100	Small	100 pcs • for cutters with box joint of 10 mm
WLC125	Large	100 pcs • for cutters with box joint of 12.5 mm

click here to see the plug&play system (VIDEO)





Oblique Head Cutters



A. - B. - C. Angulated cutters to maximize accessibility and visibility when limited space.

D. Angulated and robust.



A - Oblique Head Narrow



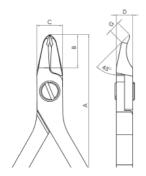
B - Oblique Head Small

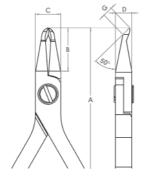


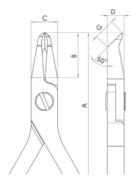
C - Oblique Head

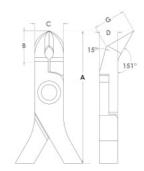


D - Oblique Head Large









CUTTING CAPACITY

Art. No.	Туре	A (mm)	B (mm)	C (mm)	D (mm)	F (mm)	G (mm)	Cutting Edges	(mm)	oft (AGW)	Med (mm)	lium (AGW)		ard (AGW)	
E5245	Oblique Head Narrow	130	13	10	6.4	-	4	Full-Flush	0.1-1.2	38-17	0.1-1.0	38-18	-	-	
E5246	Oblique Head Small	130	17	10	6.4	-	4	Flush	0.1-1.2	38-17	0.1-0.4	38-26	-	-	
E5247	Oblique Head	130	17	10	6.4	-	8	Flush	0.1-1.2	38-17	0.1-0.6	38-23	-	-	
E5250	Oblique Head Large	130	14.5	10	6.4	-	11	Flush	0.2-1.2	32-17	0.1-1.0	38-18	-	-	

www.ideal-tek.com



Special Cutters



E. - F. Long, narrow jaws. Sharp edges for cutting at the very tip. Deep relief for an exceptionally low profile. **G.** Tip cutters for vertical tip cutting.



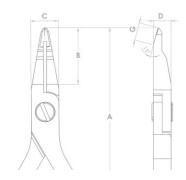
E - Micro Tip 15°

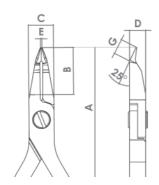


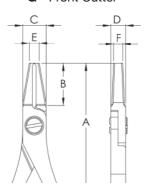
F - Oblique Micro Tip



G - Front Cutter







CUTTING CAPACITY

Art. No.	Туре	A (mm)	B (mm)	C (mm)	D (mm)	E (mm)	F (mm)	G (mm)	Cutting Edges	(mm)	oft (AGW)	Med (mm)	lium (AGW)		ard (AGW)
E5233	Micro Tip 15°	135	20	10	6.4	-	-	7	Full-Flush	0.1-0.8	38-20	0.1-0.6	38-23	-	-
E5234	Oblique Micro Tip	135	20	10	6.4	0.5	-	6	Full-Flush	0.1-0.8	38-20	0.1-0.6	38-23	-	-
E5291	Front Cutter	135	18	10	6.4	4.2	4	_	Flush	0.1-1.2	38-17	0.1-0.8	38-20	_	_



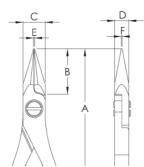
Snipe Nose Pliers

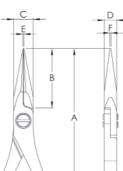


Commonly used in electronic assembly and rework, as well as in fine jewellery









Art. No.	Туре	A (mm)	B (mm)	C (mm)	D (mm)	E (mm)	F (mm)	Jaw Shape
E6021	Snipe Nose	135	20	10	6.4	1	0.5	Smooth
E6022	Snipe Nose	135	20	10	6.4	1	0.5	Serrated
E6023	Snipe Nose Long	145	30	10	6.4	1	0.5	Smooth
E6024	Snipe Nose Long	145	30	10	6.4	1	0.5	Serrated



Flat & Round Nose Pliers



- A. B. Flat nose pliers feature a very fine tip, smooth or serrated jaws and inner edges.
- C. Round nose pliers have jaws formed by two cones. A round nose pliers is generally used both to clamp and to form loops on leads or wire.



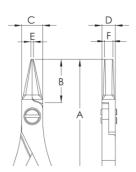
A - Flat Nose

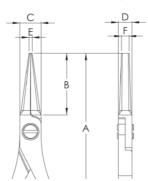


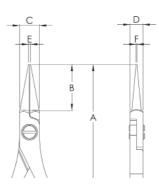
B - Flat Nose long



C - Round Nose







Art. No.	Туре	A (mm)	B (mm)	C (mm)	D (mm)	E (mm)	F (mm)	Jaw Shape
E6011	Flat Nose	135	20	10	6.4	1.2	4.0	Smooth
E6012	Flat Nose	135	20	10	6.4	1.2	4.0	Serrated
E6013	Flat Nose Long	145	30	10	6.4	1.5	3.6	Smooth
E6014	Flat Nose Long	145	30	10	6.4	1.5	3.6	Serrated
E6041	Round Nose	140	24	10	6.4	1.0	0.5	Smooth





Contacts

Mail address

Ideal-tek SA · p.o. box 221 6830 Chiasso 3 · Switzerland

Shipping address

Ideal-tek SA · via Monti 10 6828 Balerna · Switzerland

Phone +41 91 683 32 29 Fax +41 91 683 03 71 E-mail info@ideal-tek.com Web www.ideal-tek.com



Technology at your fingertips

X-ON Electronics

Largest Supplier of Electrical and Electronic Components

Click to view similar products for ideal-tek manufacturer:

Other Similar products are found below:

56A.SA 65A.SA ALCRON BON-102A 2WF.SA 4313 SM 5340 K5HP.SA E6024 5CF.SA MPT123.CP 3C.TA PCSA-4.2 UVO0000300 AM4023X EX2175 3C.SA.DR.1 14A.C.DR 2A.NC 3.NC 3XCF.SA 4.SA.DR 5.SA.T 51S.SA 72MZ.SA 8507 2AMZ.SA.0 3C.SA.NE.6 3CPR.SA.1 AA.SA.DN.6 KCFR 00D.SA.0 812.01 K5SMD.SA M12102 BON-102 BON-102 NLP-1 PEN-TEK 35A SA BS-PCSS2/4 818.01 8X A242CP E5140 E5350 AA.SA.DR.6 7.SA.DR.1 E5160L E5162 242SVR.SA 2ABCPR.SA