

# Subminiature Microtron<sup>®</sup> Fuses

MCRW Series, Fast-Acting, Wire-in-Air

### Description

- · Axial-leaded fast-acting thru-hole fuse
- Matte tin-plated copper lead wires
- High temperature epoxy plastic body, UL 94V0
- Low resistance values

Electrical Characteristics			
% of Amp Rating Opening Time			
100%	4 hours minimum		
200%	5 seconds maximum		

#### **Agency Information**


- UL Recognition Guide & File numbers: JDYX2 & E195337.
- CSA Certification Record No: LR 701159 & Class No: 1422 30 and 1422 01.

### **Environmental Data**

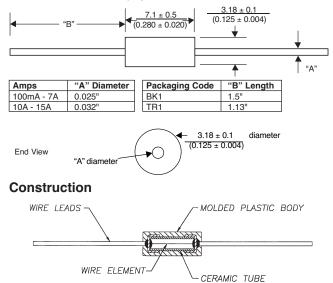
- Shock resistance: MIL-STD-202, Method 213B, Test Condition I (Sawtooth)
- Vibration resistance: MIL-STD-202, Method 201 (10-55Hz x 3 axis/ no load)
- Moisture resistance: MIL-STD-202F, Method 106
- Soldering heat resistance: MIL-STD-202, Method 210 Top side (260°C, 20 sec)
- Salt spray: MIL-STD-202, Method 101, Test Condition B (48 Hours)
- Solderability MIL-STD-202, Method 208H
- Operating Temperating: -55°C to 125°C

### Ordering

 Specify packaging and product code (i.e., TR1/MCRW100mA)



#### **Dimensions - mm (in)**



Specifications							
Part Number	Voltage Rating Vac/dc	Inter	rupting J* (amps) Vdc	Resistance (Ω)** Typical	Typical Melt I²t†	Typical Voltage Drop‡	
MCRW100mA	125	50	300	15.5	0.0006	3.00	
MCRW125mA	125	50	300	2.2	0.0009	0.61	
MCRW150mA	125	50	300	1.6	0.0015	0.54	
MCRW200mA	125	50	300	1.2	0.002	0.48	
MCRW250mA	125	50	300	0.85	0.004	0.43	
MCRW300mA	125	50	300	0.62	0.008	0.39	
MCRW375mA	125	50	300	0.49	0.012	0.35	
MCRW500mA	125	50	300	0.33	0.023	0.31	
MCRW750mA	125	50	300	0.19	0.056	0.25	
MCRW1A	125	50	300	0.13	0.10	0.22	
MCRW1.5A	125	50	300	0.07	0.25	0.18	
MCRW2A	125	50	300	0.054	0.27	0.24	
MCRW2.5A	125	50	300	0.041	0.50	0.22	
MCRW3A	125	50	300	0.031	0.9	0.20	
MCRW4A	125	50	300	0.023	1.6	0.19	
MCRW5A	125	50	300	0.018	3	0.17	
MCRW7A	125	50	300	0.012	7	0.15	
MCRW10A	125	50	300	0.007	21	0.098	
MCRW12A	125	50	300	0.006	35	0.093	
MCRW15A	125	50	300	0.004	63	0.088	

\* AC Interrupting Rating (Measured at designated voltage, 100%) DC Interrupting Rating (Measured at designated voltage, rise time of less than 50 microseconds, battery source)

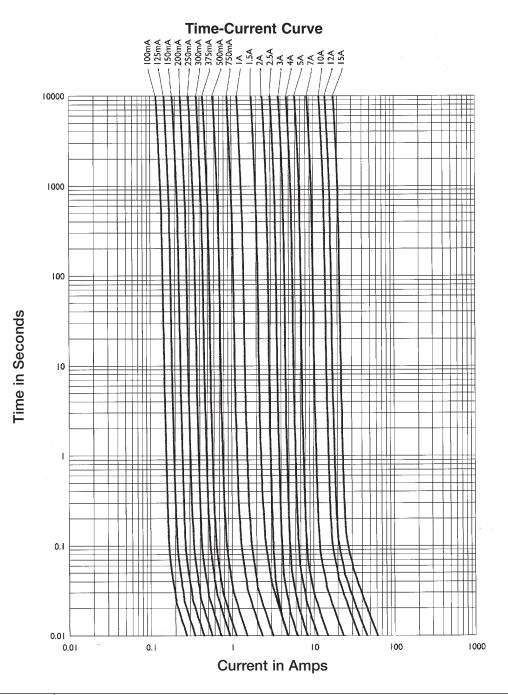
\* DC Cold Resistance (Measured at 10% of rated current)

Typical Melting I't (Measured with a battery bank at rated DC voltage, 10x-rated current, rise time of calibrated circuit less than 50 microseconds)

Typical Voltage Drop (Measured at rated current after temperature stabilizes)

Data Sheet 4074





Packaging Code			
Packaging Code Prefix	Description		
BK1	1,000 fuses in bulk		
TR1	2,500 fuses on tape-and-reel per EIA-296-F @ 5 mm pitch and 52.4mm inside tape spacing		

The only controlled copy of this Data Sheet is the electronic read-only version located on the Cooper Bussmann Network Drive. All other copies of this document are by definition uncontrolled. This bulletin is intended to clearly present comprehensive product data and provide technical information that will help the end user with design applications. Cooper Bussmann reserves the right, without notice, to change design or construction of any products and to discontinue or limit distribution of any products. Cooper Bussmann also reserves the right to change or update, without notice, any technical information contained in this bulletin. Once a product has been selected, it should be tested by the user in all possible applications.

Life Support Policy: Cooper Bussmann does not authorize the use of any of its products for use in life support devices or systems without the express written approval of an officer of the Company. Life support systems are devices which support or sustain life, and whose failure to perform, when properly used in accordance with instructions for use provided in the labeling, can be reasonably expected to result in significant injury to the user.



## **X-ON Electronics**

Largest Supplier of Electrical and Electronic Components

Click to view similar products for Fuses with Leads (Through Hole) category:

Click to view products by Eaton manufacturer:

Other Similar products are found below :

 89096-013
 89096-015
 A170100400
 BKPCH-5-R
 252010
 252.062
 SS-5-800MA-AP
 SS-5F-3.15A-AP
 252004
 263.750
 LKB-3
 0252001.M 

 0471005.MAT1L
 0473004.MAT1L
 0473.750HAT1L
 0471002.MAT1L
 0471.500MAT1L
 0473001.HAT1L

 0473002.HAT1L
 0473.500HAT1L
 SS-5F-2.5A-AP
 SR-5H-2.5A-AP
 SS-5-6.3A-BK
 BK-AGC-2-1-2-R
 BK-GMA-8-R
 BK 

 GMD-4-R
 BK-GMT-4A
 BK-MDL-1
 BK-PCD-5-R
 BK-C520-5-R
 BK-GMC-10-R
 BK-MDA-V-30-R
 BK-S500-500-R
 BK-SFE-20
 BK 

 GMA-1-25-R
 GMQ-3-2-10
 GLX-12
 PCB-34-R
 SR-5H-4A-AP
 RST 5-AMMO
 PCF-1/2-R
 SR-5H-3.15A-BK
 SR-5H-2A-BK

 047101.5MAT1L
 0471003.MAT1L
 GFA-12
 89096-005
 SR-5F-1-6A-BK