





Features

- · Universal AC input / Full range
- 2 pole EURO plug
- · High efficiency up to 88%
- Low leakage current <50 μA
- · Protections: Short circuit / Overload / Over voltage
- Fully enclosed plastic case
- Medical safety approved (2 x MOPP between primary to secondary)
- Class II power (without earth pin)
- · LED indicator for power on
- No load power consumption<0.1W
- ErP step2 compliant (level V)
- Meet EISA 2007 (Energy Independence and Security Act)
- · Optional lock type DC plug
- 3 years warranty

Applications

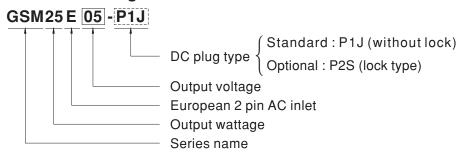
- · Blood glucose meter
- Blood pressure meter
- Nebulizer
- Inhaler
- · Portable medical device

Description

GSM25E is a highly reliable, 25W single-output green medical adaptor series. This product is equipped with a 2-pin (no FG) standard European power plug, adopting the input range from 80VAC to 264VAC. The entire series supplies different output voltages between 5VDC and 48VDC that can satisfy the demands for various kinds of miniature medical devices. The circuitry design meets the international medical standards $(2 \times \text{MOPP})$, having an ultra low leakage current ($<50\mu\text{A}$), fitting the medical devices in direct electrical contact with the patients.

With the efficiency up to 88% and the extreme low no-load power consumption below 0.1W, the design of GSM25E observes the latest energy regulation (level V); the supreme feature allows the adaptor to save the energy when it is either under the operating mode or the standby mode. The entire series utilizes the 94V-0 flame retardant plastic case, providing the double insulation that effectively prevents electrical shock. GSM25E is approved with the international medical safety certificates.

■ Model Encoding



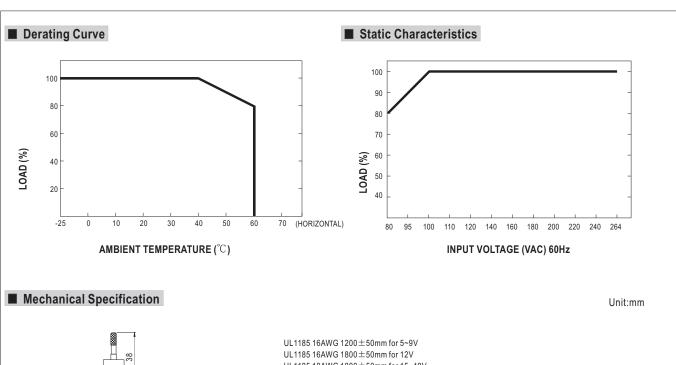


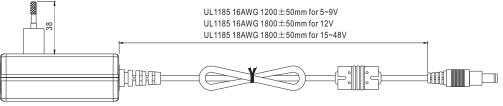


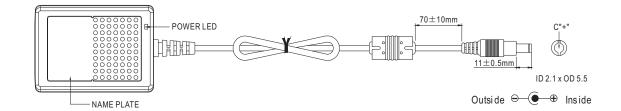
SPECIFICATION

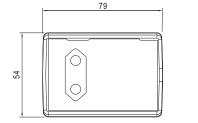
ORDER NO.		GSM25E05-P1J	GSM25E07-P1J	GSM25E09-P1J	GSM25E12-P1J	GSM25E15-P1J	GSM25E18-P1J	GSM25E24-P1J	GSM25E48-P1J
	SAFETY MODEL NO.	GSM25E05	GSM25E07	GSM25E09	GSM25E12	GSM25E15	GSM25E18	GSM25E24	GSM25E48
ОИТРИТ	DC VOLTAGE Note.2	5V	7.5V	9V	12V	15V	18V	24V	48V
	RATED CURRENT	4A	2.93A	2.77A	2.08A	1.66A	1.38A	1.04A	0.52A
	CURRENT RANGE	0 ~ 4A	0 ~ 2.93A	0 ~ 2.77A	0 ~ 2.08A	0 ~ 1.66A	0 ~ 1.38A	0 ~ 1.04A	0 ~ 0.52A
	RATED POWER (max.)	20W	22W	25W	25W	25W	25W	25W	25W
	RIPPLE & NOISE (max.) Note.3	60mVp-p	80mVp-p	80mVp-p	120mVp-p	120mVp-p	150mVp-p	180mVp-p	240mVp-p
	VOLTAGE TOLERANCE Note.4	±6.0%	±5.0%	±5.0%	±3.0%	±3.0%	±3.0%	±2.0%	±2.0%
	LINE REGULATION Note.5	±1.0%	±1.0%	±1.0%	±1.0%	±1.0%	±1.0%	±1.0%	±1.0%
	LOAD REGULATION	±6.0%	±5.0%	±5.0%	±3.0%	±3.0%	±3.0%	±2.0%	±2.0%
	SETUP, RISE TIME Note.6	500ms, 30ms / 2	230VAC 10	00ms, 30ms / 11	5VAC at full load				
	HOLD UP TIME (Typ.)	16ms / 230VAC 16ms / 115VAC at full load							
INPUT	VOLTAGE RANGE	80 ~ 264VAC 113 ~ 370VDC							
	FREQUENCY RANGE	47 ~ 63Hz							
	EFFICIENCY (Typ.)	80%	83%	84%	86%	86%	86%	87%	88%
	AC CURRENT (Typ.)	0.7A / 115VAC							
	INRUSH CURRENT (Typ.)	55A / 230VAC 30A / 115VAC							
	LEAKAGE CURRENT(max.)	Touch current < 50µA/264VAC							
PROTECTION		105 ~ 170% rated output power							
	OVERLOAD	Protection type: Hiccup mode, recovers automatically after fault condition is removed							
		5.25 ~ 7.5V	7.88 ~ 10.5V	9.45 ~ 13V	12.6 ~ 17.2V	15.75 ~ 20.25V	18.9 ~ 25.2V	25.2 ~ 32.4V	50.4 ~ 64.8V
	OVER VOLTAGE	Protection type: Shut down o/p voltage, re-power on to recover							
ENVIRONMENT	WORKING TEMP.	-25 ~ +60°C (Refer to "Derating Curve")							
	WORKING HUMIDITY	20% ~ 90% RH non-condensing							
	STORAGE TEMP., HUMIDITY	-40 ~ +85°C, 10 ~ 95% RH							
	TEMP. COEFFICIENT	±0.03% / °C (0~40°C)							
	VIBRATION	10 ~ 500Hz, 2G 10min./1cycle, period for 60min. each along X, Y, Z axes							
SAFETY & EMC (Note. 7)	SAFETY STANDARDS	TUV EN60601-1 / 60601-1-11 approved							
	WITHSTAND VOLTAGE	I/P-O/P:4KVAC							
	ISOLATION RESISTANCE	I/P-O/P:100M Ohms / 500VDC / 25°C / 70% RH							
	EMC EMISSION	Compliance to EN55011(CISPR11) class B, EN61000-3-2,3							
	EMC IMMUNITY	Compliance to EN61000-4-2,3,4,5,6,8,11, EN55024, EN60601-1-2, EN61204-3 medical level, criteria A							
OTHERS	MTBF	796.7K hrs min. MIL-HDBK-217F(25°C)							
	DIMENSION	79*54*33mm (L*W*H)							
	PACKING	230g; 60pcs / 1	4.8Kg / CARTO	V					
CONNECTOR	PLUG	Standard type F	P1J: 2.1ψ * 5.5ψ	* 11mm, tuning	fork type, center	positive for stoc	k; Other type av	ailable by custor	mer requested
	CABLE	See page 2							
NOTE	DC voltage: The output vol Ripple & noise are measur Tolerance: includes set up Line regulation is measurer Length of set up time is me The power supply is consice	cified at 230VAC input, rated load, 25°C 70% RH ambient. It voltage set at point measure by plug terminal & 50% load. asured at 20MHz by using a 12" twisted pair terminated with a 0.1uf & 47uf capacitor. It up tolerance, line regulation, load regulation. Surred from low line to high line at rated load. It is measured at first cold start. Turning ON/OFF the power supply may lead to increase of the set up time. It is onsidered as an independent unit, but the final equipment still need to re-confirm that the whole system complies with the dance on how to perform these EMC tests, please refer to "EMI testing of component power supplies."							

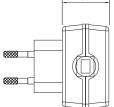












■ Plug Assignment

Standard plug: P1J

P1	P1J				
P/N	ОИТРИТ				
CENTER	+				

Optional lock type plug: P2S SWITCHCRAFT S761K plug equivalent

■ Installation Manual

 $Please\ refer\ to: http://www.meanwell.com/webnet/search/InstallationSearch.html$

X-ON Electronics

Largest Supplier of Electrical and Electronic Components

Click to view similar products for Wall Mount AC Adapters category:

Click to view products by Mean Well manufacturer:

Other Similar products are found below:

76000738 76000756-B10 ADP-163 E ADP-159 A PSAC05A-050L6 RLMDT361800 TE30A1803F01 0650-00005 P25A14E-R1C SWI24-12-N-P6R SWI24-24-N-ST TRH25033-A-02E01-Level-VI DA5-050US-B DA5-050UK-B RLMDT701800 76000756 DA5-050EU-B WSU120-2000-R13 5V1A-USB AC-DC ADAPTER 160W WSU120-2000-13 WSU150-0800-13 76000980 WSU075-3200-13 WSU090-2500-R13 WSU240-1000-13 WSU090-3500-R13 WSU075-1500-13 WSU050-3000-13 WSU135-1330-13 WSU045-1500-13 WSU090-2500-R13 WSU240-1500-13 WSU180-0660-13 WSU075-1500-R13 WSU090-1300-13 WSU180-1330-R13 NTPS-24-TT-700 BB-SMI1812VP230C1 WSU150-1600-13 WSU050-1500-13 WSU090-0800-13 WSU180-0450-13 WSU150-0560-R13 WSU135-0880-13 WSU120-3000-13 WSU120-1000-R13 WSU090-1300-R13 WSU090-1300-R13 WSU120-1000-R13 WSU090-1300-R13 WSU090-1300-R13 WSU150-0560-R13 WSU135-0880-13 WSU120-3000-13 WSU120-1000-R13 WSU090-1300-R13 WSU090-1300-R13 WSU090-1300-R13 WSU090-1300-R13 WSU090-1300-R13 WSU120-1000-R13 WSU090-1300-R13 WSU090-R13 W