





Features

- · Universal AC input / Full range
- · 2 pole EURO plug
- · High efficiency up to 88%
- Low leakage current <50μA
- · Protections: Short circuit / Overload / Over voltage
- Fully enclosed plastic case
- Medical safety approved (2 x MOPP between primary to secondary)
- Class II power (without earth pin)
- · LED indicator for power on
- No load power consumption<0.1W
- ErP step2 compliant (level V)

contact with the patients.

- Meet EISA 2007 (Energy Independence and Security Act)
- · Optional lock type DC plug
- 3 years warranty

Applications


- · Blood glucose meter
- Blood pressure meter
- Nebulizer
- Inhaler
- · Portable medical device

Description

GSM36E is a highly reliable, 36W single-output green medical adaptor series. This product is equipped with a 2-pin (no FG) standard European power plug, adopting the input range from 80VAC to 264VAC. The entire series supplies different output voltages between 5VDC and 48VDC that can satisfy the demands for various kinds of miniature medical devices. The circuitry design meets the international medical standards $(2 \times \text{MOPP})$, having an ultra low leakage current $(<50\mu\text{A})$, fitting the medical devices in direct electrical

With the efficiency up to 88% and the extreme low no-load power consumption below 0.1W, the design of GSM36E observes the latest energy regulation (level V); the supreme feature allows the adaptor to save the energy when it is either under the operating mode or the standby mode. The entire series utilizes the 94V-0 flame retardant plastic case, providing the double insulation that effectively prevents electrical shock. GSM36E is approved with the international medical safety certificates.

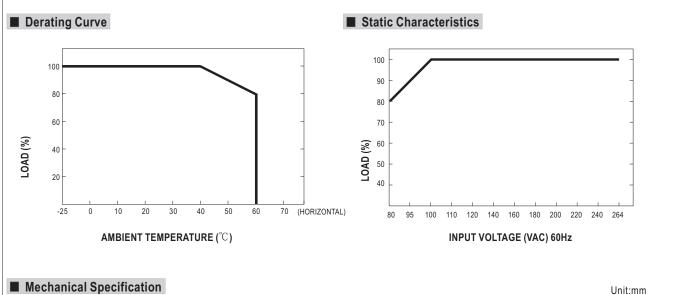
■ Model Encoding

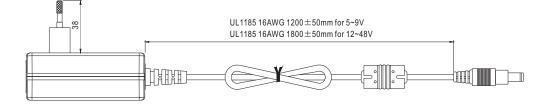


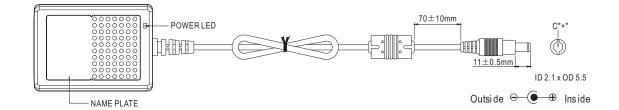
SPECIFICATION

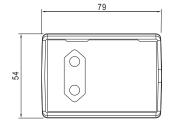
ORDER NO.		GSM36E05-P1J	GSM36E07-P1J	GSM36E09-P1J	GSM36E12-P1J	GSM36E15-P1J	GSM36E18-P1J	GSM36E24-P1J	GSM36E48-P1J
	SAFETY MODEL NO.	GSM36E05	GSM36E07	GSM36E09	GSM36E12	GSM36E15	GSM36E18	GSM36E24	GSM36E48
	DC VOLTAGE Note.2	5V	7.5V	9V	12V	15V	18V	24V	48V
	RATED CURRENT	4.5A	4.32A	4A	3A	2.4A	2A	1.5A	0.75A
ОИТРИТ	CURRENT RANGE	0 ~ 4.5A	0 ~ 4.32A	0 ~ 4A	0 ~ 3A	0 ~ 2.4A	0 ~ 2A	0 ~ 1.5A	0 ~ 0.75A
	RATED POWER (max.)	22.5W	32.4W	36W	36W	36W	36W	36W	36W
	RIPPLE & NOISE (max.) Note.3	80mVp-p	80mVp-p	80mVp-p	120mVp-p	120mVp-p	150mVp-p	180mVp-p	240mVp-p
	VOLTAGE TOLERANCE Note.4	±6.0%	±5.0%	±5.0%	±3.0%	±3.0%	±3.0%	±2.0%	±2.0%
	LINE REGULATION Note.5	±1.0%	±1.0%	±1.0%	±1.0%	±1.0%	±1.0%	±1.0%	±1.0%
	LOAD REGULATION	±6.0%	±5.0%	±5.0%	±3.0%	±3.0%	±3.0%	±2.0%	±2.0%
	SETUP, RISE TIME Note.6	500ms, 30ms / 2	230VAC 10	00ms, 30ms / 11	5VAC at full load			1	
	HOLD UP TIME (Typ.)	16ms / 230VAC 16ms / 115VAC at full load							
	VOLTAGE RANGE	80 ~ 264VAC 113 ~ 370VDC							
INPUT	FREQUENCY RANGE	47 ~ 63Hz							
	EFFICIENCY (Typ.)	80%	83%	84%	86%	87%	87%	87%	88%
	AC CURRENT (Typ.)	0.9A / 115VAC	0.45A / 230\						
	INRUSH CURRENT (Typ.)	55A / 230VAC 30A / 115VAC							
	LEAKAGE CURRENT(max.)	Touch current < 50,:/A/264VAC							
PROTECTION		105 ~ 170% rated output power							
	OVERLOAD	Protection type: Hiccup mode, recovers automatically after fault condition is removed							
	OVER VOLTAGE	5.25 ~ 7.5V	7.88 ~ 10.5V	9.45 ~ 13V	12.6 ~ 17.2V	15.75 ~ 20.25V		25.2 ~ 32.4V	50.4 ~ 64.8V
		Protection type	: Shut down o/p	voltage, re-pov	ver on to recove	,			
	WORKING TEMP.	-25 ~ +60°C (Refer to "Derating Curve")							
ENVIRONMENT	WORKING HUMIDITY	20% ~ 90% RH non-condensing							
	STORAGE TEMP., HUMIDITY	-40 ~ +85°C, 10 ~ 95% RH							
	TEMP. COEFFICIENT	±0.03% / °C (0~40°C)							
	VIBRATION	10 ~ 500Hz, 2G 10min./1cycle, period for 60min. each along X, Y, Z axes							
SAFETY & EMC (Note. 7)	SAFETY STANDARDS	TUV EN60601-1 / 60601-1-11 approved							
	WITHSTAND VOLTAGE	I/P-O/P:4KVAC							
	ISOLATION RESISTANCE	I/P-O/P:100M Ohms / 500VDC / 25°C / 70% RH							
	EMC EMISSION	Compliance to EN55011(CISPR11) class B, EN61000-3-2,3							
	EMC IMMUNITY	Compliance to EN61000-4-2,3,4,5,6,8,11, EN55024, EN60601-1-2, EN61204-3 medical level, criteria A							
OTHERS	MTBF	657.4K hrs min. MIL-HDBK-217F(25°C)							
	DIMENSION	79*54*33mm (L*W*H)							
	PACKING	230g; 60pcs / 14.8Kg / CARTON							
CONNECTOR	PLUG	Standard type P1J: 2.1ψ * 5.5ψ * 11mm, tuning fork type, center positive for stock; Other type available by customer requested							
	CABLE	See page 2; Other type available by customer requested							
NOTE	1. All parameters are specified at 230VAC input, rated load, 25°C 70% RH ambient. 2. DC voltage: The output voltage set at point measure by plug terminal & 50% load. 3. Ripple & noise are measured at 20MHz by using a 12" twisted pair terminated with a 0.1uf & 47uf capacitor. 4. Tolerance: includes set up tolerance, line regulation, load regulation. 5. Line regulation is measured from low line to high line at rated load. 6. Length of set up time is measured at first cold start. Turning ON/OFF the power supply may lead to increase of the set up time. 7. The power supply is considered as an independent unit, but the final equipment still need to re-confirm that the whole system complies with the EMC directives. For guidance on how to perform these EMC tests, please refer to "EMI testing of component power supplies." (as available on http://www.meanwell.com)								

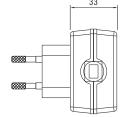












■ Plug Assignment

Standard plug: P1J

P1J					
P/N	ОИТРИТ				
CENTER	+				

Optional lock type plug: P2S SWITCHCRAFT S761K plug equivalent

■ Installation Manual

Please refer to: http://www.meanwell.com/webnet/search/InstallationSearch.html

X-ON Electronics

Largest Supplier of Electrical and Electronic Components

Click to view similar products for Wall Mount AC Adapters category:

Click to view products by Mean Well manufacturer:

Other Similar products are found below:

76000738 76000756-B10 ADP-163 E ADP-159 A PSAC05A-050L6 RLMDT361800 TE30A1803F01 0650-00005 P25A14E-R1C SWI24-12-N-P6R SWI24-24-N-ST TRH25033-A-02E01-Level-VI DA5-050US-B DA5-050UK-B RLMDT701800 76000756 DA5-050EU-B WSU120-2000-R13 5V1A-USB AC-DC ADAPTER 160W WSU120-2000-13 WSU150-0800-13 76000980 WSU075-3200-13 WSU090-2500-R13 WSU240-1000-13 WSU090-3500-R13 WSU075-1500-13 WSU050-3000-13 WSU135-1330-13 WSU045-1500-13 WSU090-2500-R13 WSU240-1500-13 WSU180-0660-13 WSU075-1500-R13 WSU090-1300-13 WSU180-1330-R13 NTPS-24-TT-700 BB-SMI1812VP230C1 WSU150-1600-13 WSU050-1500-13 WSU090-0800-13 WSU180-0450-13 WSU150-0560-R13 WSU135-0880-13 WSU120-3000-13 WSU120-1000-R13 WSU090-1300-R13 WSU090-1300-R13 WSU120-1000-R13 WSU090-1300-R13 WSU090-1300-R13 WSU150-0560-R13 WSU135-0880-13 WSU120-3000-13 WSU120-1000-R13 WSU090-1300-R13 WSU090-1300-R13 WSU090-1300-R13 WSU090-1300-R13 WSU090-1300-R13 WSU120-1000-R13 WSU090-1300-R13 WSU090-R13 W