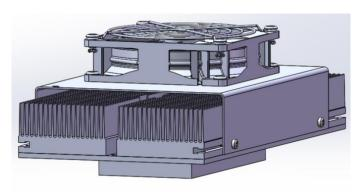


DT-AR-075-24

Direct-to-Air Thermoelectric Cooling Assembly

Direct-to-Air Thermoelectric Cooling Assembly

The Direct-to-Air Thermoelectric cooling assemblies are compact devices that can be used to cool down objects through conduction. The objects to be cooled down are mounted onto the metallic plate at the 'cold side' of the



assembly from where heat is pumped by Peltier thermoelectric modules and dissipated to the environment through the use of bespoke heat sinks and highly efficient DC fans at the hot side of the assemblies. The thermoelectric modules, whose reliability and maintenance-free operation has been proven by the years, are carefully selected for each assembly to ensure the best cooling performance and minimise power consumption.

Direct-to-air assemblies are available in a variety of cooling power outputs and either in 12V or 24V, as indicated by the part number (i.e. DT-AR-XXX-12 or DT-AR-XXX-24).

Bespoke solutions/configurations are offered, as well as moisture protection options, however these are only available for large order quantities (minimum order quantities apply).

CHARACTERISTICS ROHS



- Reliability
- Compact design
- Excellent Control over Temperature
- DC operation (12V or 24V nominal voltage input)
- Thermoelectric modules with high Coefficient of Performance (COP)
- RoHS compliant

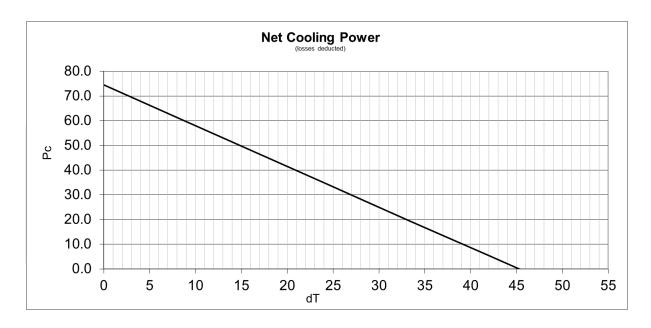
MAIN APPLICATIONS

- Electronics' cabinets
- Medical instrumentation
- Analytical diagnostics
- Industrial automation
- Food and beverage cooling
- Laser systems' cooling

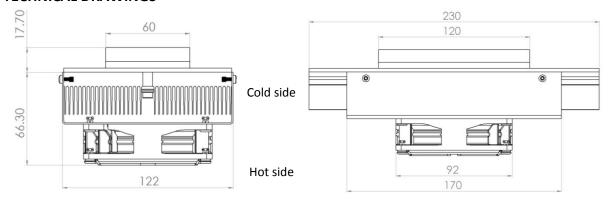
DT-AR-075-24 - Assembly Specifications

Maximum Cooling Power P _{Cmax} (W) 74.5 Nominal Voltage (V) 24 Maximum Voltage (V) 30 Nominal Current (A) 3.83 Start-up Current (A) 5.125 Power Input (W) 45.96 Operating Temperature (°C) Veight (kg) 74.5 Augustian Temperature (V) 74.5 Augustian Tem		<u> </u>
Maximum Voltage (V) 30 Nominal Current (A) 3.83 Start-up Current (A) 5.125 Power Input (W) 45.96 Operating Temperature (°C) -10 to 47	Maximum Cooling Power P _{Cmax} (W)	74.5
Nominal Current (A) 3.83 Start-up Current (A) 5.125 Power Input (W) 45.96 Operating Temperature (°C) -10 to 47	Nominal Voltage (V)	24
Start-up Current (A) 5.125 Power Input (W) 45.96 Operating Temperature (°C) -10 to 47	Maximum Voltage (V)	30
Power Input (W) 45.96 Operating Temperature (°C) -10 to 47	Nominal Current (A)	3.83
Operating Temperature (°C) -10 to 47	Start-up Current (A)	5.125
	Power Input (W)	45.96
Weight (kg) 1.7	Operating Temperature (°C)	-10 to 47
	Weight (kg)	1.7
Performance Tolerance (%) ±10	Performance Tolerance (%)	±10
L10 of fan at 70°C (hrs) 20932	L10 of fan at 70°C (hrs)	20932

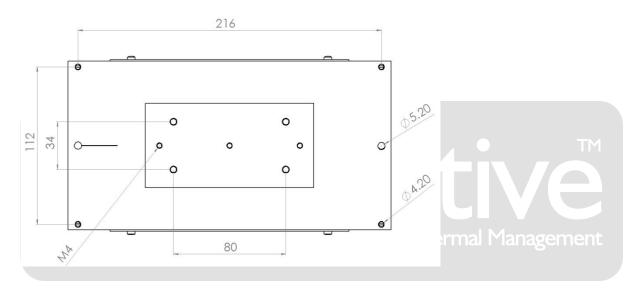
PERFORMANCE CURVE



TECHNICAL DRAWINGS



LOCATION AND DIMENSIONS OF MOUNTING HOLES



Notes:

- 1. All dimensions are in mm.
- 2. Thermally conductive interface material is applied on thermoelectric modules' surfaces for more efficient heat transfer.
- 3. The assembly, with its current configuration, is for indoor use only.

Contact us:

Europe: +44 (0) 116 279 6899

Asia: +8522 1159628

or send us an email at:

R&D: design@etdyn.com

Information: info@etdyn.com

All assembly specifications are subject to change without prior notice. The Adaptive brand, Adaptive Thermal Management logo and other marks are registered trademarks of Adaptive or an affiliate company thereof.

X-ON Electronics

Largest Supplier of Electrical and Electronic Components

Click to view similar products for adaptive manufacturer:

Other Similar products are found below:

502003_B 129303/OS 501849C_B 501790C 501996CG P1600-DK02 501995 501789 501793C 502008C 501997 P1601-DK02 400017_B 501795