Coolant Proof Micrometer QuantuMike



Catalog No.E4318

Speedy measurement is achieved thanks to 2 mm* of spindle feed for every thimble revolution!

- * Patent registered (in USA)
- Patent pending (in Japan, Europe, and China)



Coolant proof micrometer

QuantuMike

Debut of next-generation micrometer delivering p thanks to integration of cutting-edge technology


Coolant proof micrometer

Quantul//like

Mitutoyo is proud to have reached its leading position in the micrometer market through a spirit of innovation, imagination and creating added value. The QuantuMike brand of micrometer, inspired by this Mitutoyo Spirit, provides users with an excellent measuring experience with higher speed, quality and stability than ever before owing to the integration of sophisticated manufacturing and processing technologies.

The new global standard ······ QuantuMike





Evolution since the innovation by James Watt in 1772

History of micrometer advancement



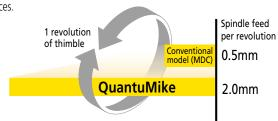
Micrometer invented by James Watt (UK) Success in manufacturing micrometers domestically

erformance far beyond users' expectations

Speedy measurement

Faster measurement is achieved by using a coarser thread which feeds the spindle by 2mm per revolution of the thimble instead of the standard 0.5mm. This increase in thread lead has been made possible thanks to new high precision thread-cutting and test techniques. Trials show that a reduction in positioning times of 60% and measuring times of 35%* can be obtained, compared with a conventional micrometer.

* According to Mitutoyo's comparison test data for measuring time on typical workpieces.



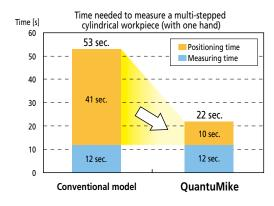


Comparison of measuring time on a stepped workpiece

The time needed to measure 6 diameters on a workpiece, from the smallest to the largest with the micrometer held in one hand, was recorded for a conventional digital micrometer and for the QuantuMike



■ Significant reduction in positioning time











2007

Starting production of digit outside micrometers

1971

Starting production of Digimatic micrometers

1979

Development of coolant proof micrometers with degree of protection IP65 QuantuMike

2003

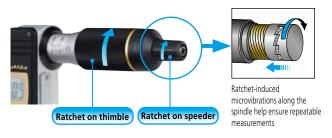
Repeatable measurement

The patented ratchet thimble mechanism* helps ensure repeatable results by transmitting microvibrations along the spindle to the contact face to provide a constant measuring force and encourage good contact with the workpiece. The ratchet works from the thimble as well as the speeder so it is always easy to use - even when making measurements one-handed. The sound of the ratchet provides the user with a sense of confidence and the speeder



enables the rapid spindle feed needed when measuring widely different dimensions.

* Patent registered (in Japan, USA, China, Germany, UK, and France)



Function lock helps prevent error

QuantuMike is equipped with a function lock feature to prevent the origin point being moved by mistake during measurement.

Function lock

±1µm/±.00005" accuracy

Measurements are made to an accuracy* of ±1um/.00005" throughout the range.

*Quantization error of ±1 count excluded

Graduated sleeve provides confidence check

A graduated scale is provided on the sleeve for use with a reference mark on the thimble so that every millimetre displacement can be checked to provide extra confidence.



Useful application of measured data

A statistical process control system and a measurement network system can be established to share information regarding quality with a model equipped with the data output function.

Dust/water resistance with IP65 protection level

Excellent resistance against oil, water and dust enables this product to be used in machining situations that include splashing coolant fluid

Category	Level	Description
Protection against human contact and foreign bodies	6: Sealed against dust	Protection against ingress of dust, complete protection against contact
Protection against water	5: Protection against water	Water jets*1 directed at the enclosure from any direction must not have any harmful effects.

^{*1:} A jet nozzle with an inside diameter of 6.3 mm directs a volume flow of 12.5 liters per minute from a distance of approximately 3 meters onto the enclosure. The test time is 3 minutes or more







 Dust-tight and water jet protected IP65



■ Certificate of inspection attached

- A Certificate of Inspection is supplied with each instrument shipped that guarantees the quality of the product. Please note that this certificate cannot be used to obtain a Certificate of Calibration because the purchase date cannot be specified.
- Please let us know if a Certificate of Calibration is required when ordering a micrometer. This certificate is supplied, for a fee, and certifies the traceability of the purchased instrument and of the standard that was used to calibrate that instrument.
- Certificates of inspection and calibration are issued after processing each instrument by special measuring equipment, developed using Mitutoyo's advanced measuring technologies, which feature very small uncertainties of measurement.





Data output function equipped 293-140 (mm)



Data output function equipped 293-141 (mm)



Data output function equipped 293-180 (inch/mm)



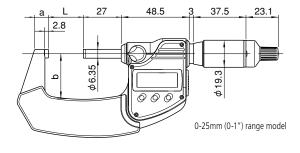
Data output function equipped 293-181 (inch/mm)

■ Common specifications

			
Functions	Origin point setting (ABS length measurement system) Zero setting (INC length measurement system) Hold Function lock Auto power ON/OFF Data output *1 Error alarm		
Degree of protection	IP65 (IEC60529)*2		
Measuring force	7-12N		
Power supply	Button type silver oxide battery (SR44), 1 piece		
Position detection system	Electromagnetic rotary sensor *3		
Battery life	Approx. 3 years under normal conditions		
Standard accessories	Reference bar, 1 piece (not for 0-25mm models) Button type silver oxide battery (SR44, No. 938882), 1 piece Spanner (No. 301336), 1 piece		

^{*1:} Applicable only to 293-140/293-141/293-180/293-181

■ Dimensions



■ Functions

Origin point setting (ABS length measurement system)	Pressing the ORIGIN button resets the ABS origin at the current spindle position.
Zero setting (INC length measurement system)	A brief press on the ZERO/ABS button sets display to zero at the current spindle position and switches to the incremental (INC) measuring mode. A longer press resets to the ABS measuring mode.
Hold	Pressing the HOLD button freezes the current value in the display. This function is useful for preserving a measurement in situations of poor visibility when the instrument must be moved away from the workpiece before the reading can be recorded. A second press unfreezes the display ready for another measurement.
Function lock	This function allows the ORIGIN (origin point setting) function and the ZERO (zero setting) function to be locked to prevent these points being reset accidentally.
Auto power ON/OFF	The reading on the LCD disappears after this instrument is idle for approx. 20 minutes, but the origin point is retained. Turning the spindle causes the reading on the LCD to reappear.
Data output	Models equipped with this function have an output port for transferring measurement data to a Statistical Process Control (SPC) system.
Error alarm	In case of an overflow on the LCD or a computing error, an error message appears on the LCD, and the measuring function stops. This prevents an instrument from giving an erroneous reading. Also, when the battery voltage drops to a certain level the low-battery-voltage alarm annunciator appears well before the micrometer becomes unusable.

Unit: mm

	L	a	b
0-25mm (0-1")	0	9	25
25-50mm (1-2")	25	9.8	32

■ Selective specifications

	Order No.	Measuring range	Resolution	Instrumental error*	Flatness of measuring faces	Parallelism of measuring faces	Weight
Data autnut function aguinned	293-140	0-25mm	 — 0.001mm ==	±1µm	- 0.3μm or less	1µm or less	265g
Data output function equipped	293-141	25-50mm					325g
Data output function not equipped	293-145	0-25mm					265g
	293-146	25-50mm					325g
Data output function equipped	293-180	0-1"/0-25mm	00005"/0.001mm -	±.00005"/±1µm			265g
	293-181	1-2"/25-50mm					325g
Data output function not equipped	293-185	0-1"/0-25mm					265g
	293-186	1-2"/25-50mm					325g

^{*}Quantization error of ± 1 count excluded

^{*2:} This product is not waterproof. Rustproofing shall be applied after use.
*3: Patent pending (in Japan, USA, Europe, and China)

■ Optional accessory (Only for models with data output function)

• Connection cable with output switch No.05CZA662=1m No.05CZA663=2m



• Input tool, IT-12U (USB keyboard signal conversion type) No.264-012



 Digimatic mini processor, DP-1VR No.264-504



 Multiplexer, MUX-10F No.264-002

(Unit for combining many data streams)



■ Optional accessory

• Color speeder sleeve

Color speeder sleeves in black, red, yellow, green, blue, and gray are available for measuring management.

Color	Product No.
Black	No.04GAA899*
Red	No.04GAA900
Yellow	No.04GAA901
Green	No.04GAA902
Blue	No.04GAA903
Gray	No.04AAB208

^{*}Standard accessory



Our products are classified as regulated items under Japanese Foreign Exchange and Foreign Trade Law. Please consult us in advance if you wish to export our products to any other country. If the purchased product is exported, even though it is not a regulated item (Catch-All controls item), the customer service available for that product may be affected. If you have any questions, please consult your local Mitutoyo sales office.

Coordinate Measuring Machines

Vision Measuring Systems

Form Measurement

Optical Measuring

Sensor Systems

Test Equipment and Seismometer

Digital Scale and DRO Systems

Small Tool Instruments and Data Management

Mitutoyo Corporation

20-1, Sakado 1-Chome, Takatsu-ku, Kawasaki-shi, Kanagawa 213-8533, Japan T +81 (0) 44 813-8230 F +81 (0) 44 813-8231 http://www.mitutoyo.co.jp

Mitutoyo

Note: All information regarding our products, and in particular the illustrations, drawings, dimensional and performance data contained in this pamphlet, as well as other technical data are to be regarded as approximate average values. We therefore reserve the right to make changes to the corresponding designs, dimensions and weights. The stated standards, similar technical regulations, descriptions and illustrations of the products were valid at the time of printing. Only quotations submitted by ourselves may be regarded as definitive.

Our products are classified as regulated items under Japanese Foreign Exchange and Foreign Trade Law. Please consult us in advance if you wish

Our products are classfiled as regulated items under Japanese Foreign Exchange and Foreign Irade Law. Please consult us in advance if you wish to export our products to any other country. If the purchased product is exported, even though it is not a regulated item (Catch-All Controls item), the customer service available for that product may be affected. If you have any questions, please consult your local Mitutoyo sales office.

X-ON Electronics

Largest Supplier of Electrical and Electronic Components

Click to view similar products for Mitutoyo manufacturer:

Other Similar products are found below:

530-123 7011SN 148-104 513-404-10E 2109S-10 530-118 530-312 103-129 293-821-30 500-184-30 102-301 530-104 2046SB 530-122 2046S 575-123 7301