

Vacuum Pump - 0,85 bar

- **Compact dimensions**
- Compressed air driven
- Low sound level
- Easy installation



Technical Data

Medium:

Compressed air, filtered and non-lubricated

Operation:

Single stage ejector

Operating Pressure:

5 bar optimum

8 bar maximum

Vacuum:

- 0,85 bar maximum

Operating Temperature:

+150°C

Weight:

0,054 kg

Sound Level:

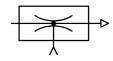
66/74 dB (A) vacuum port closed/ open

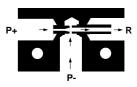
Anodised aluminium housing, brass nozzles

Ordering Information

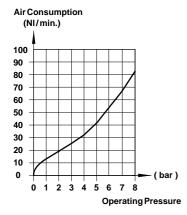
To order a vacuum pump quote: M/58112/09

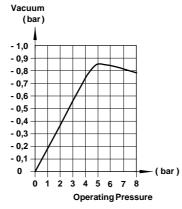
Accessories	See page
Pneumatic vacuum switch	N 4.3. 101.01
Electric vacuum switch	N 4.3. 111.01
Electronic vacuum switch	N 4.3. 121.01
Flat suction cups	N 3.5. 011.01
Bellows suction cups	N 3.5. 031.01
Vacuum gauge	N 3.4. 015.03





Characteristics (All values given apply to an atmospheric pressure of 1013 mbar)





Induced air (NI/min), free air

Model	0	- 0,1	- 0,2	- 0,3	- 0,4	- 0,5	- 0,6	- 0,7	- 0,8
M/58112/09	28	24	18	14	11	8	5,5	3	1

Time (sec) for evacuation of 1 litre volume to vacuum

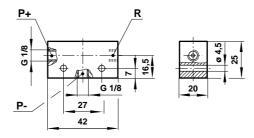
Model	- 0,1	- 0,2	- 0,3	- 0,4	- 0,5	- 0,6	- 0,7	- 0,8	0,85
M/58112/09	0,27	0,56	0,89	1,44	2,00	2,88	4,31	7,97	14,36

Note: Values given in the tables are theoretical and apply to an operating pressure of 5 bar

Tube Dimensions Recommended tube dimensions (internal diameter)

Model	Compressed air	Vacuum	Exhaust
M/58112/09	≥Ø3	≥∅6	≥∅6

Basic Dimensions



Warning

These products are intended for use in industrial compressed air systems only. Do not use these products where pressures and temperatures can exceed those listed under 'Technical Data'.

Before using these products with fluids other than those specified, for non-industrial applications, life-support systems, or other applications not within published specifications, consult NORGREN.

Through misuse, age, or malfunction, components used in fluid power systems can fail in various modes.

The system designer is warned to consider the failure modes of all component parts used in fluid power systems and to provide adequate safeguards to prevent personal injury or damage to equipment in the event of such failure.

System designers must provide a warning to end users in the system instructional manual if protection against a failure mode cannot be adequately provided.

System designers and end users are cautioned to review specific warnings found in instruction sheets packed and shipped with these products.

X-ON Electronics

Largest Supplier of Electrical and Electronic Components

Click to view similar products for norgren manufacturer:

Other Similar products are found below:

8254200.9151.02400 B72G-2GK-AL3-RMN C01470828 18-013-989 18-013-990 V61B413A-A213J 100201000 101250828 CS6004010 F72G-2GN-AL3 101470838 8240400.9101.23050 M/58308/01 RT/57220/M/40 18-015-013 F74G-4GN-AP3 8240400.9101.02400 C01251048 RT/57212/M/50 M/3314 101250628 101470818 RT/57220/M/80 150050038 602112128 V62C413A-A213J R07-200-RNKG V60A513A-A213J 101250818 10K510618 S/521 101251028 R72G-2GK-RMN C02260628 C01250838 101470628 C00200400 M/S2 C01470628 R07-100-RNKG C01470838 0880300000000000 101250838 101470618 102250628 18-015-989 101470828 C01251038 18-025-003 C01250828