


Cree® 5mm Round LED C503B-WAN



PRODUCT DESCRIPTION

Round LEDs offer superior light output for excellent readability in sunlight and dependable performance. They provide extremely stable light output over long periods of time.

These lamps are made with an advanced optical grade epoxy offering superior high temperature and high moisture resistance performance in lighting and illumination applications.

FEATURES

- Size (mm): 5
- Color Temperatures(K):Cool White:Min. (4600) / Typical (9000)
- Luminous Intensity (mcd) C503B-WAN (16800-39500)
- Viewing angle: 15 degree
- Lead-Free
- RoHS Compliant

APPLICATIONS

- Torch
- Light Strip
- Channel Letter
- Retail Display Lighting



ABSOLUTE MAXIMUM RATINGS $(T_A = 25^{\circ}C)$

Items	Symbol	Absolute Maximum Rating	Unit	
Forward Current	$I_{_{F}}$	25	mA	
Peak Forward Current Note	$I_{\sf FP}$	100	mA	
Reverse Voltage	V_R	5	V	
Power Dissipation	$P_{_{\mathrm{D}}}$	100	mW	
Operation Temperature	T_{opr}	-40 ~ +95	°C	
Storage Temperature	T_{stg}	-40 ~ +100	°C	
Lead Soldering Temperature	T_{sol}	Max. 260° C for 3 sec. max. (3 mm from the base of the epoxy bulb)		

Note: Pulse width ≤ 0.1 msec, duty $\leq 1/10$.

TYPICAL ELECTRICAL & OPTICAL CHARACTERISTICS $(T_A = 25^{\circ}C)$

Characteristics	Symbol	Condition	Unit	Minimum	Typical	Maximum
Forward Voltage	$V_{_{\rm F}}$	$I_F = 20 \text{ mA}$	V		3.2	4.0
Reverse Current	I_R	$V_R = 5 V$	μА			100
Luminous Intensity	I_{V}	$I_F = 20 \text{ mA}$	mcd	16800	25000	
Chromaticity Coordinates	Х	$I_F = 20 \text{ mA}$			0.2895	
	У	$I_F = 20 \text{ mA}$			0.2905	
50% Power Angle	2θ1⁄2	$I_F = 20 \text{ mA}$	deg		15	



INTENSITY BIN LIMIT ($I_F = 20 \text{ mA}$)

Cool White

Bin Code	Min. (mcd)	Max. (mcd)
Ва	16800	20150
Bb	20150	23500
Ca	23500	28200
Cb	28200	32900
Da	32900	39500

ullet Tolerance of measurement of luminous intensity is $\pm 15\%$

VF BIN LIMIT ($I_F = 20 \text{ mA}$)

Cool White

Bin Code	Min. (V)	Max. (V)
27	2.8	3.0
28	3.0	3.2
29	3.2	3.4
2a	3.4	3.6
2b	3.6	3.8
2c	3.8	4.0

• Tolerance of measurement of VF is ± 0.05 V.



COLOR BIN LIMIT ($I_F = 20 \text{ mA}$)

Bin Code	Sub- bin	x	у
		0.2545	0.2480
	Wa	0.2633	0.2410
	VVd	0.2545	0.2245
		0.2450	0.2290
		0.2633	0.2410
	Wb	0.2720	0.2340
	VVD	0.2640	0.2200
W1		0.2545	0.2245
VVI		0.2545	0.2480
	Wc	0.2640	0.2670
	VVC	0.2720	0.2575
		0.2633	0.2410
		0.2633	0.2410
	Wd	0.2720	0.2575
	vvu	0.2800	0.2480
		0.2720	0.2340
		0.2640	0.2670
	We	0.2735	0.2860
	vve	0.2808	0.2740
		0.2720	0.2575
		0.2720	0.2575
	Wf	0.2808	0.2740
	VVI	0.2880	0.2620
W2		0.2800	0.2480
VV Z		0.2735	0.2860
	\A/ ~	0.2830	0.3050
	Wg	0.2895	0.2905
		0.2808	0.2740
		0.2808	0.2740
	Wh	0.2895	0.2905
		0.2960	0.2760
		0.2880	0.2620

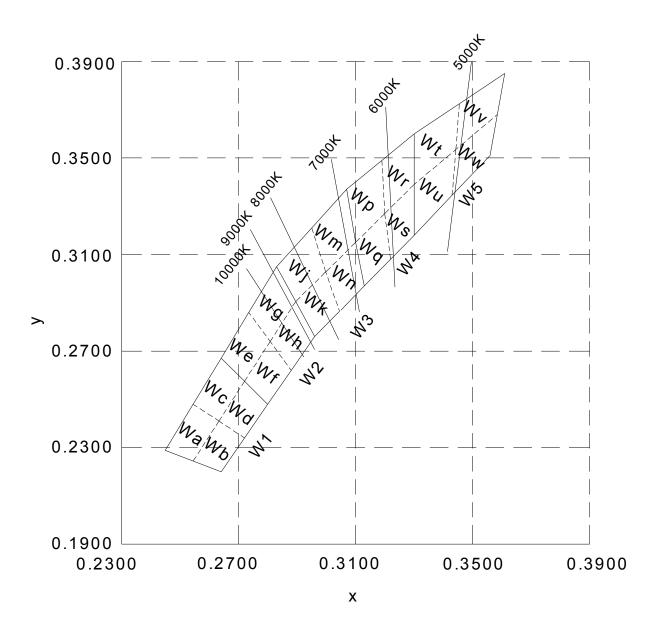
Bin Code	Sub- bin	x	У
		0.2830	0.3050
	\A/:	0.2950	0.3210
	Wj	0.2998	0.3028
		0.2895	0.2905
		0.2895	0.2905
	Wk	0.2998	0.3028
	VVK	0.3045	0.2865
W3		0.2960	0.2760
VV S		0.2950	0.3210
	Wm	0.3070	0.3370
	Wm	0.3100	0.3150
		0.2998	0.3028
		0.2998	0.3028
	14/	0.3100	0.3150
	Wn	0.3130	0.2970
		0.3045	0.2865
		0.3070	0.3370
	14/	0.3185	0.3485
	Wp	0.3200	0.3270
		0.3100	0.3150
		0.3100	0.3150
	\\/-	0.3200	0.3270
	Wq	0.3215	0.3075
W4		0.3130	0.2970
VV 4		0.3185	0.3485
	\\/r	0.3300	0.3600
	Wr	0.3300	0.3390
		0.3200	0.3270
		0.3200	0.3270
	Ws	0.3300	0.3390
	VVS	0.3300	0.3180
		0.3215	0.3075

Bin Code	Sub- bin	x	У	
	Wt	0.3300	0.3600	
		0.3455	0.3725	
		0.3443	0.3535	
		0.3300	0.3390	
	Wu	0.3300	0.3390	
		0.3443	0.3535	
		0.3430	0.3345	
W5		0.3300	0.3180	
VVJ	Wv	0.3455	0.3725	
		0.3610	0.3850	
		0.3585	0.3680	
		0.3443	0.3535	
	Ww	0.3443	0.3535	
		0.3585	0.3680	
		0.3560	0.3510	
		0.3430	0.3345	

ullet Tolerance of measurement of the color coordinates is ± 0.01 .



CIE CHROMATICITY DIAGRAM





ORDER CODE TABLE*

Color	Kit Number	Viewing Angle	Luminous Intensity (mcd)		Color Bin Code	
Color Kit Number	Viewing Angle	Min.	Max.	Package		
Cool White	C503B-WAN-CBaDa151	15	16800	39500	W1,W2,W3,W4,W5	Bulk
Cool White	C503B-WAN-CCaDa151	15	23500	39500	W1,W2,W3,W4,W5	Bulk
Cool White	C503B-WAN-CBaDa231	15	16800	39500	W2,W3	Bulk
Cool White	C503B-WAN-CCaDa341	15	23500	39500	W3,W4	Bulk
Cool White	C503B-WAN-CBaDa152	15	16800	39500	W1,W2,W3,W4,W5	Ammo
Cool White	C503B-WAN-CCaDa152	15	23500	39500	W1,W2,W3,W4,W5	Ammo
Cool White	C503B-WAN-CBaDa232	15	16800	39500	W2,W3	Ammo
Cool White	C503B-WAN-CCaDa342	15	23500	39500	W3,W4	Ammo

Notes:

- 1. The above kit numbers represent order codes that include multiple intensity-bin and color-bin codes. Only one intensity-bin code and one color-bin code will be shipped on each bulk. Single intensity-bin code and single color-bin codes will not be orderable.
- 2. Please refer to the "Cree LED Lamp Reliability Test Standards" document for reliability test conditions.
- 3. Please refer to the "Cree LED Lamp Soldering & Handling" document for information about how to use this LED product safely.



GRAPHS

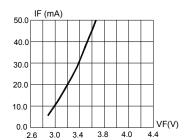


FIG.1 FORWARD CURRENT VS. FORWARD VOLTAGE.

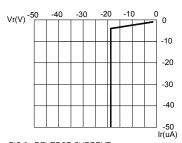
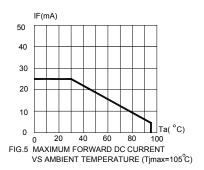


FIG.3 REVERSE CURRENT VS. REVERSE VOLTAGE.



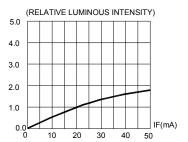


FIG.2 RELATIVE LUMINOUS INTENSITY VS. FORWARD CURRENT

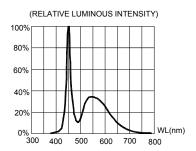
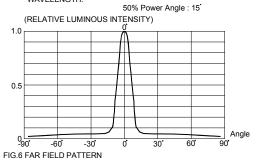


FIG.4 RELATIVE LUMINOUS INTENSITY VS. WAVELENGTH.



The above data are collected from statistical figures that do not necessarily correspond to the actual parameters of each single LED. Hence, these data will be changed without further notice.

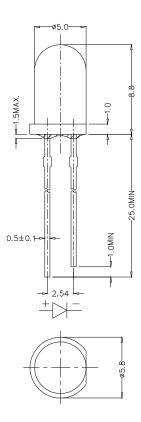


MECHANICAL DIMENSIONS

All dimensions are in mm. Tolerance is ± 0.25 mm unless otherwise noted.

An epoxy meniscus may extend about 1.5 mm down the leads.

Burr around bottom of epoxy may be 0.5 mm max.



NOTES

RoHS Compliance

The levels of environmentally sensitive, persistent biologically toxic (PBT), persistent organic pollutants (POP), or otherwise restricted materials in this product are below the maximum concentration values (also referred to as the threshold limits) permitted for such substances, or are used in an exempted application, in accordance with EU Directive 2002/95/EC on the restriction of the use of certain hazardous substances in electrical and electronic equipment (RoHS), as amended through April 21, 2006.

Vision Advisory Claim

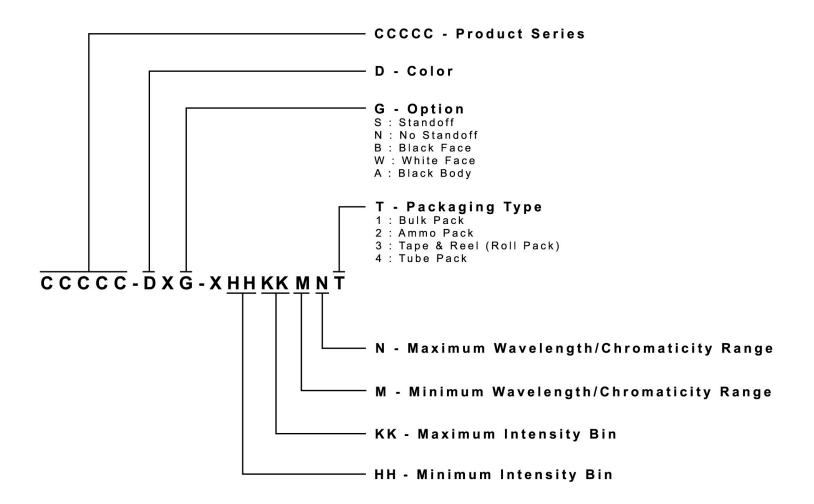
Users should be cautioned not to stare at the light of this LED product. The bright light can damage the eye.



KIT NUMBER SYSTEM

All dimensions in mm.Cree LED lamps are tested and sorted into performance bins. A bin is specified by ranges of color, forward voltage, and brightness. Sorted LEDs are packaged for shipping in various convenient options. Please refer to the "Cree LED Lamp Packaging Standard" document for more information about shipping and packaging options.

Cree LEDs are sold by order codes in combinations of bins called kits. Order codes are configured in the following manner:





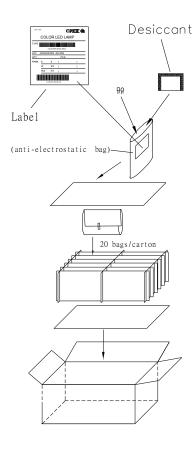
PACKAGING

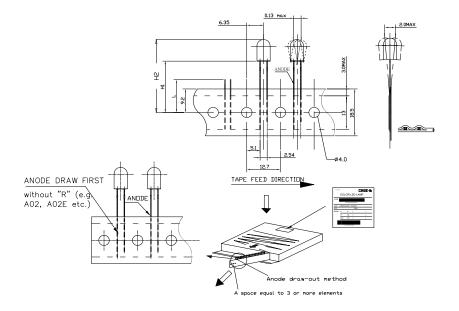
Features:

- The LEDs are packed in cardboard boxes after packaging in normal or anti-electrostatic bags.
- Cardboard boxes will be used to protect the LEDs from mechanical shock during transportation.
- The boxes are not water resistant, and they must be kept away from water and moisture.
- The Bulk Pack types of packaging.
- Max 500 pcs per bulk and Max 2500 pcs per ammo.

Bulk Pack Packaging Type:

Ammo Pack Packaging Type:





X-ON Electronics

Largest Supplier of Electrical and Electronic Components

Click to view similar products for Standard LEDs - Through Hole category:

Click to view products by Cree manufacturer:

Other Similar products are found below:

LTL-10254W LTL-1214A LTL-1BEDJ LTL-2231AT LTL-3251A LTL-4262N LTL-5234 LTL87HTBK LTW-87HD4B 7383/V7C3-BSTA-L/PR3/MS G22041431007J2C000 HLMP-AG64-X10ZZ HLMP-EG1A-Z10DV HLMP-EL3B-WXKDD HLMP-HB74-UVBDD HLMP-HG65-VY0DD HLMP-HM74-34CDD HLMP-HM75-34CDD 1L0532V23G0TD001 NSPW500CS C4SMA-BGF-CQ34Q3C2 L53GC13 264-7SURTS530-A3 L-C150JRCT S4SMS-BJF-CQ42QGF2 S4SMS-GJF-CW12QMF2 LD CQDP-1U3U-W5-1-K LNX998CKBDA LO566UHR3-70G-A3 SLA560WBD2PT3 LP379PPG1C0G0300001 SLR-322MCT32 SLR-342DUT32 SLR-342MC3F SLR343BC7TT32 SLR343BCTT32 SLX-LX3044GD SLX-LX3044ID SLX-LX3044YD SNW-LX504SRC/4 1.90690.3330000 SSL-LX20483ID SSL-LX3034YD SSL-LX5093LGT-11 SSL-LX5093PGC SSL-LX5093SRC/F SSL-LX5093SYT SSL-LX509E3SIT SSL-LX509FT3ID SSL-LX50FT3GD