

www.vishay.com

Vishay Spectrol

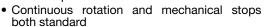
1 ⁵/₁₆" (33.3 mm) Low Cost Industrial Single Turn Wirewound, Bushing Mount Type Potentiometer



QUICK REFERENCE DATA				
Sensor type ROTATIONAL, single turn wirewou				
Output type Output by turrets				
Market appliance	Industrial			
Dimensions 1 ⁵ / ₁₆ " (33.3 mm)				

FEATURES

- Suitable model for all industrial applications
- Center tap available





- Large electrical angle: 352° ± 2°
- Material categorization: For definitions of compliance please see www.vishav.com/doc?99912

ELECTRICAL SPECIFICATIONS				
PARAMETER	MIL-PRF-12934 TEST PROCEDURES APPLY			
	STANDARD	SPECIAL		
Total Resistance	5 Ω to 20 k Ω	to 35 kΩ		
Tolerance: 50 Ω and Above	± 3 %	± 1 %		
Below 50 Ω	± 5 %	± 3 %		
Linearity (independent)	STANDARD	BEST PRACTICAL		
Total Resistance				
5 Ω to 20 Ω	± 1.0 %	± 0.75 %		
20 Ω to 200 Ω	± 1.0 %	± 0.50 %		
200 Ω and above	± 0.5 %	± 0.25 %		
Noise	100 Ω ENR			
Power Rating	40 °C	C ambient		
	2.75 W			
	derated to zero at 125 °C			
Electrical Angle				
Continuous Rotation	35	52° ± 2°		
Stops	$340^{\circ} \pm 5^{\circ}$			
Insulation Resistance	1000 M Ω minimum at 500 V $_{DC}$			
Dielectric Strength	1000 V _{RMS} , 60 Hz			
Absolute Minimum Resistance	1.0 % of total resistance	or 0.5 W whichever is greater		
Minimum Voltage	0.5 %	s maximum		
Temperature Coefficient of Resistance	Refer to standard	resistance element data		

MATERIAL SPECIFICATIONS				
Housing Molded glass filled thermoplast				
Rear Lid Glass filled thermoset plastic				
Shaft Stainless steel, non-ma				
Terminals	Brass, plated for solderability, Non-passivated			
Mount Hardware Lockwasher Internal Tooth: Panel Nut:	Steel, nickel plated Brass, nickel plated			

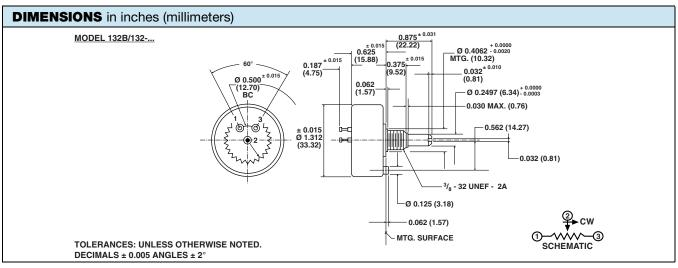
ENVIRONMENTAL SPECIFICATIONS				
Vibration	15 g thru 2000 Hz			
Shock	50 <i>g</i>			
Salt Spray	48 h			
Rotational Life				
Shaft Revolutions	500 000			
Operating Temperature Range	- 55 °C to + 125 °C			

132	В	0	0	20K	BO10
MODEL	BUSHING MOUNT	MECHANICAL OPTIONS	OTHER OPTIONAL FEATURES	OHMIC VALUE	PACKAGING
		0. Continuous 2. Stops	0. Standard (end taps)1. Center tap (within5° of electrical center)		Box of 10 piece



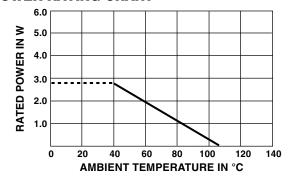
Vishay Spectrol

SAP PART NUMBERING GUIDELINES						
132	В	2	1	103	B10	
MODEL	STYLE	MECHANICAL OPTIONS	ELECTRICAL OPTIONS	OHMIC VALUE	PACKAGING	
		2: With stops	1: With center tap	103: 10K	Box of 10 pieces	



MECHANICAL SPECIFICATIONS					
PARAMETER					
Rotation	360° (continuous)	or 340° ± 5° (stops)			
Bearing Type	Sle	Sleeve			
Torque (maximums)	STARTING 1.0 oz in (72 g - cm)	RUNNING 0.7 oz in (50.40 g - cm)			
Runouts (maximums)		<u> </u>			
Shaft Runout (TIR)	0.002" ((0.05 mm)			
Pilot Dia. Runout (TIR)	0.003" (0.003" (0.08 mm)			
Lateral Runout (TIR)	0.005" (0.005" (0.13 mm)			
Shaft End Play	0.008" (0.008" (0.20 mm)			
Shaft Radial Play	0.003" (0.003" (0.08 mm)			
Weight	1.0 oz. maxiı	1.0 oz. maximum (28.35 g)			
Stop Strength	8.0 in - lbs (9.21 kg - c	cm) (stops version only)			

POWER RATING CHART



MARKING	
Unit Identification	Units shall be marked with Vishay Spectrol name, model number, resistance and tolerance, linearity, terminal identification, and data code Applicable test procedures: MIL-R-12934. Example of a marking for a standard part: 132-0-0-103

RESISTANCE ELEMENT DATA						
RESISTANCE VALUES (Ω)	RESO- LUTION (%)	OHMS PER TURN	MAXIMUM CURRENT AT 40 °C AMBIENT (mA)	MAXIMUM VOLTAGE ACROSS COIL (V)	WIRE TEMP. COEF. (ppm/°C)	
5	0.419	0.021	742	3.71	800	
10	0.327	0.032	524	5.24	800	
20	0.280	0.056	371	7.42	800	
50	0.290	0.145	234	11.7	20	
100	0.251	0.251	166	16.6	20	
200	0.212	0.424	122	24.4	20	
500	0.161	0.806	74.2	37.1	20	
1K	0.150	1.50	52.4	52.4	20	
2K	0.132	2.64	37.1	74.2	20	
5K	0.107	5.34	23.4	117	20	
10K	0.080	7.98	16.6	166	20	
20K	0.067	13.4	12.2	244	20	
35K	0.057	20.0	8.88	311	20	



Legal Disclaimer Notice

Vishay

Disclaimer

ALL PRODUCT, PRODUCT SPECIFICATIONS AND DATA ARE SUBJECT TO CHANGE WITHOUT NOTICE TO IMPROVE RELIABILITY, FUNCTION OR DESIGN OR OTHERWISE.

Vishay Intertechnology, Inc., its affiliates, agents, and employees, and all persons acting on its or their behalf (collectively, "Vishay"), disclaim any and all liability for any errors, inaccuracies or incompleteness contained in any datasheet or in any other disclosure relating to any product.

Vishay makes no warranty, representation or guarantee regarding the suitability of the products for any particular purpose or the continuing production of any product. To the maximum extent permitted by applicable law, Vishay disclaims (i) any and all liability arising out of the application or use of any product, (ii) any and all liability, including without limitation special, consequential or incidental damages, and (iii) any and all implied warranties, including warranties of fitness for particular purpose, non-infringement and merchantability.

Statements regarding the suitability of products for certain types of applications are based on Vishay's knowledge of typical requirements that are often placed on Vishay products in generic applications. Such statements are not binding statements about the suitability of products for a particular application. It is the customer's responsibility to validate that a particular product with the properties described in the product specification is suitable for use in a particular application. Parameters provided in datasheets and/or specifications may vary in different applications and performance may vary over time. All operating parameters, including typical parameters, must be validated for each customer application by the customer's technical experts. Product specifications do not expand or otherwise modify Vishay's terms and conditions of purchase, including but not limited to the warranty expressed therein.

Except as expressly indicated in writing, Vishay products are not designed for use in medical, life-saving, or life-sustaining applications or for any other application in which the failure of the Vishay product could result in personal injury or death. Customers using or selling Vishay products not expressly indicated for use in such applications do so at their own risk. Please contact authorized Vishay personnel to obtain written terms and conditions regarding products designed for such applications.

No license, express or implied, by estoppel or otherwise, to any intellectual property rights is granted by this document or by any conduct of Vishay. Product names and markings noted herein may be trademarks of their respective owners.

Material Category Policy

Vishay Intertechnology, Inc. hereby certifies that all its products that are identified as RoHS-Compliant fulfill the definitions and restrictions defined under Directive 2011/65/EU of The European Parliament and of the Council of June 8, 2011 on the restriction of the use of certain hazardous substances in electrical and electronic equipment (EEE) - recast, unless otherwise specified as non-compliant.

Please note that some Vishay documentation may still make reference to RoHS Directive 2002/95/EC. We confirm that all the products identified as being compliant to Directive 2002/95/EC conform to Directive 2011/65/EU.

Vishay Intertechnology, Inc. hereby certifies that all its products that are identified as Halogen-Free follow Halogen-Free requirements as per JEDEC JS709A standards. Please note that some Vishay documentation may still make reference to the IEC 61249-2-21 definition. We confirm that all the products identified as being compliant to IEC 61249-2-21 conform to JEDEC JS709A standards.

Revision: 02-Oct-12 Document Number: 91000

X-ON Electronics

Largest Supplier of Electrical and Electronic Components

Click to view similar products for vishay manufacturer:

Other Similar products are found below:

M39006/22-0577H Y00892K49000BR13L M8340109M6801GGD03 NTCALUG01A103F291L ITU1341SM3 VS-MBRB1545CTPBF

1KAB100E 1KAB20E IH10EB600K12 CP0005150R0JE1490 562R5GAD47RR S472M69Z5UR84K0R MKP1848C65090JY5L

CRCW1210360RFKEA VSMF4720-GS08 TSOP34438SS1V CRCW04024021FRT7 001789X LTO050FR0500JTE3

CRCW08054K00FKTA LVR10R0200FE03 CRCW12063K30FKEAHP 009923A CRCW2010331JR02 CRCW25128K06FKEG

CS6600552K000B8768 CSC07A0110K0GPA M34C156K100BZSS M39003/01-2289 M39003/01-2784 M39006/25-0133 M39006/25-0228

M64W101KB40 M64Z501KB40 CW001R5000JS73 CW0055R000JE12 CW0056K800JB12 CW0106K000JE73 672D826H075EK5C

CWR06JC105KC CWR06NC475JC MAL219699001E3 MCRL007035R00JHB00 GBU4K-E3/51 GBU8M-E3/51 GF1A-E3/67A

PTF56100K00QYEK PTN0805H1502BBTR1K RCWL1210R130JNEA RH005220R0FE02