OP800SL Series, OP800WSL Series OP830SL Series, OP830WSL Series

Features:

- TO-18 hermetically sealed package
- Mechanically and spectrally matched to OP130 and OP230 LEDs
- TX and TXV process available (see Hi-Rel section)
- Choice of narrow or wide receiving angle
- · Variety of sensitivity ranges
- Enhanced temperature range



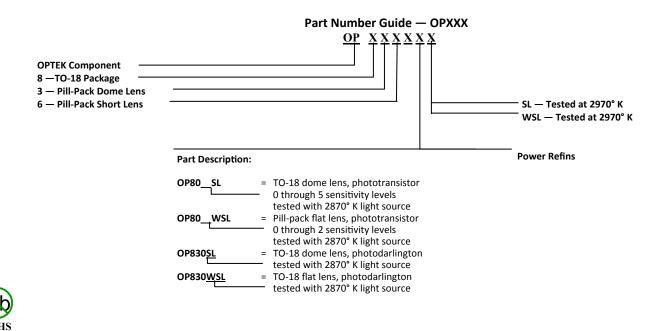
Each device in this series consists of a NPN silicon phototransistor mounted in a hermetically sealed TO-18 package that offers high power dissipation and superior hostile environment operation. The **OP800SL** and **OP830SL** devices have a narrow receiving angle that provides excellent on-axis coupling and a bonded base lead that enables conventional transistor biasing. The **OP800WSL**, **OP801WSL**, **OP802WSL** and **OP830WSL** all have a wide receiving angle that provides relatively even reception over a large area.

Devices are 100% production tested using an infrared light source for close correlation with OPTEK's GaAs and GaAlAs emitters. The OP800SL and devices are mechanically and spectrally matched to OP130 and OP230 series LEDs. The OP800WSL devices are mechanically and spectrally matched to OP130W and OP230W series devices.

Please refer to Application Bulletins 208 and 210 for additional design information and reliability (degradation) data.

Applications:

- Space-limited applications
- Hostile environment applications
- Applications requiring high power dissipation



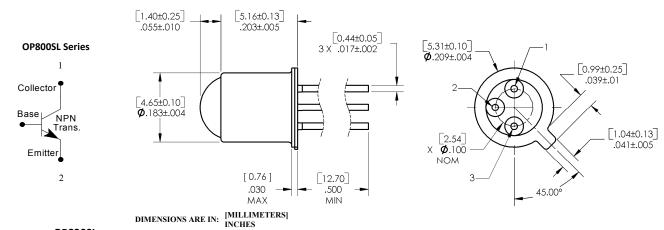


General Note

OP800SL Series, OP800WSL Series OP830SL Series, OP830WSL Series

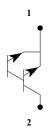


OP800SL, OP830SL



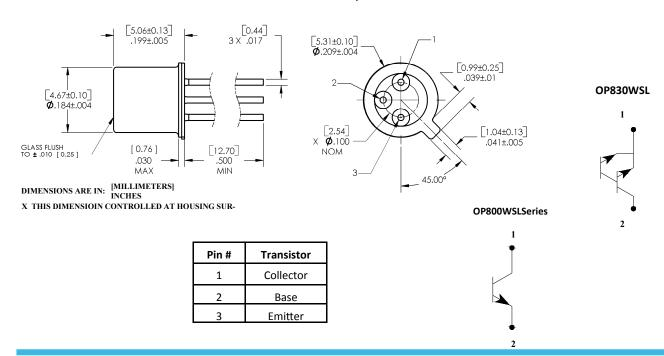
OP830SL

X THIS DIMENSIOIN CONTROLLED AT HOUSING SUR-



Pin#	Transistor
1	Collector
2	Base
3	Emitter

OP800WSL, OP830WSL



TT Electronics reserves the right to make changes in product specification without notice or liability. All information is subject to TT Electronics' own data and is considered accurate at time of going to print.

OP800SL Series, OP800WSL Series OP830SL Series, OP830WSL Series



Electrical Specifications

Absolute Maximum Ratings (T _A = 25° C unless otherwise noted)				
Storage Temperature Range	-65° C to +150° C			
Operating Temperature Range	-65° C to +125° C			
Collector-Base Voltage (applies to OP800SL only - does not apply to OP800WSL)	30 V			
Collector-Emitter Voltage OP800 (SL, WSL) OP830 (SL, WSL)	30 V 15 V			
Emitter-Base Voltage (applies to OP800 (SL, WSL) only)	5 V			
Emitter-Collector Voltage (applies to all OP800 and OP830 devices)	5 V			
Continuous Collector Current	50 mA			
Lead Soldering Temperature [1/16 inch (1.6 mm) from case for 5 seconds with soldering iron]	260° C ⁽¹⁾			
Power Dissipation	250 mW ⁽²⁾			

Notes:

- 1. RMA flux is recommended. Duration can be extended to 10 seconds maximum when flow soldering. A maximum 20 grams force may be applied to the leads when soldering.
- 2. Derate linearly 2.5 mW/° C above 25° C.
- 3. Junction temperature maintained at 25° C.

Issue A 08/2016 Page 3

OP800SL Series, OP800WSL Series OP830SL Series, OP830WSL Series



Electrical Specifications

I _{C(ON)} ⁽³⁾	On-State Collector Current OP800SL OP801SL OP802SL OP803SL OP804SL OP804SL OP805SL OP800WSL OP801WSL OP802WSL	0.5 0.5 2.0 4.0 7.0 15 0.3 0.5 2.5	- - - - -	- 3 5 8 22 - 3		V _{CE} = 5 V, E _E = 5 mW/cm ²⁽⁴⁾⁽⁵⁾	
I _{C(ON)} ⁽³⁾	OP801SL OP802SL OP803SL OP804SL OP805SL OP800WSL OP801WSL	0.5 2.0 4.0 7.0 15 0.3 0.5	- - - -	3 5 8 22 -		V _{CE} = 5 V, E _E = 5 mW/cm ²⁽⁴⁾⁽⁵⁾	
I _{C(ON)} ⁽³⁾	OP802SL OP803SL OP804SL OP805SL OP800WSL OP801WSL	2.0 4.0 7.0 15 0.3 0.5	- - - -	5 8 22 -	4	$V_{CE} = 5 \text{ V}, E_E = 5 \text{ mW/cm}^{2(4)(5)}$	
I _{C(ON)} ⁽³⁾	OP803SL OP804SL OP805SL OP800WSL OP801WSL	4.0 7.0 15 0.3 0.5	- - -	8 22 -		$V_{CE} = 5 \text{ V}, E_E = 5 \text{ mW/cm}^{2(4)(5)}$	
I _{C(ON)} ⁽³⁾	OP804SL OP805SL OP800WSL OP801WSL	7.0 15 0.3 0.5	- - -	22		$V_{CE} = 5 \text{ V}, E_{E} = 5 \text{ mW/cm}^{2(4)(5)}$	
I _{C(ON)} ⁽³⁾	OP805SL OP800WSL OP801WSL	15 0.3 0.5	- -	-		VCE - 3 V, LE - 3 IIIVV/CIII	
Ic(on) ⁽⁻⁾	OP800WSL OP801WSL	0.3 0.5	-	3			
	OP801WSL	0.5			mA		
				2			
	OP802WSL		-	3			
	OP830SL	15	-	-		2(5)	
	OP830WSL	4	-	-		$V_{CE} = 5 \text{ V}, E_E = 0.5 \text{ mW/cm}^{2(5)}$	
	Collector Dark Current						
I _{CEO}	OP800 (SL, WSL)	-	-	100	nA	$V_{CE} = 10 \text{ V}, E_{E} = 0$	
	OP830 (SL, WSL)	-	-	1			
	Collector-Emitter Breakdown Voltage					Ι _C = 100 μΑ	
V _{(BR)CEO}	OP800 (SL, WSL)	30	_	_	V		
	OP830 (SL, WSL)	15	-	-	' "		
$V_{(BR)CBO}$	Collector-Base Breakdown Voltage	30	-	-	V	I _C = 100 μA	
	[applies to OP800SL only]						
V _{(BR)ECO}	Emitter-Collector Breakdown Voltage	5.0	-	-	V	I _E = 100 μA	
$V_{(BR)EBO}$	Emitter- Base Breakdown Voltage	5.0	_	_	V	Ι _Ε = 100 μΑ	
	[applies to OP800SL only]	3.0		_	\ \ \ \ \ \	ΙΕ – 100 μΑ	
	Collector-Emitter Saturation Voltage						
	OP800WSL	_	_	0.4	4 V 2	$I_C = 0.15 \text{ mA}, E_E = 0.5 \text{ mW/cm}^{20}$	
V _{CE(SAT)} ⁽³⁾	OP800SL	-	-	0.4		$I_C = 0.4 \text{ mA}, E_E = 5 \text{ mW/cm}^{2(5)}$	
* CE(SAT)	OP830SL	-	-	1.2		$I_C = 0.15 \text{ mA}, E_E = 0.5 \text{ mW/cm}^2$	
	OP830WSL	-	-	1.2		$I_C = 1.0 \text{ mA}, E_E = 0.5 \text{ mW/cm}^{2(5)}$	
t _r	Rise Time	-	7	-	μs	V_{CC} = 5 V, I_C = 0.80 mA, R_L = 100 Ω (See Test Circuit)	
t _f	Fall Time	_	7	_	μs		

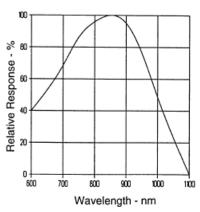
OP800SL Series, OP800WSL Series OP830SL Series, OP830WSL Series

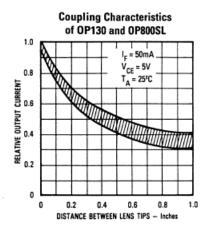


Performance

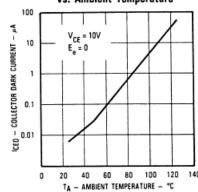
OP800SL Series



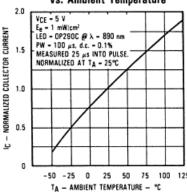




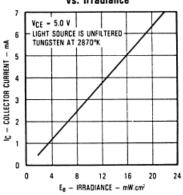
Collector Dark Current vs. Ambient Temperature



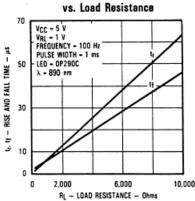
Normalized Collector Current vs. Ambient Temperature



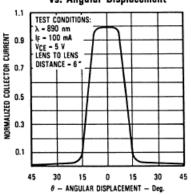
Collector Current vs. Irradiance



Rise and Fall Time



Normalized Collector Current vs. Angular Displacement

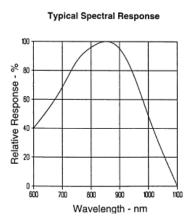


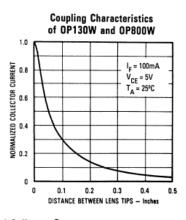
OP800SL Series, OP800WSL Series OP830SL Series, OP830WSL Series



Performance

OP800WSL Series





Collector Dark Current vs. Ambient Temperature

100

VCE= 10V

Ee= 0

100

0.01

0.01

0.01

0.01

0.01

0.01

0.01

0.01

0.01

0.01

0.01

0.01

0.01

0.01

0.01

0.01

0.01

0.01

0.01

0.01

0.01

0.01

0.01

0.01

0.01

0.01

0.01

0.01

0.01

0.01

0.01

0.01

0.01

0.01

0.01

0.01

0.01

0.01

0.01

0.01

0.01

0.01

0.01

0.01

0.01

0.01

0.01

0.01

0.01

0.01

0.01

0.01

0.01

0.01

0.01

0.01

0.01

0.01

0.01

0.01

0.01

0.01

0.01

0.01

0.01

0.01

0.01

0.01

0.01

0.01

0.01

0.01

0.01

0.01

0.01

0.01

0.01

0.01

0.01

0.01

0.01

0.01

0.01

0.01

0.01

0.01

0.01

0.01

0.01

0.01

0.01

0.01

0.01

0.01

0.01

0.01

0.01

0.01

0.01

0.01

0.01

0.01

0.01

0.01

0.01

0.01

0.01

0.01

0.01

0.01

0.01

0.01

0.01

0.01

0.01

0.01

0.01

0.01

0.01

0.01

0.01

0.01

0.01

0.01

0.01

0.01

0.01

0.01

0.01

0.01

0.01

0.01

0.01

0.01

0.01

0.01

0.01

0.01

0.01

0.01

0.01

0.01

0.01

0.01

0.01

0.01

0.01

0.01

0.01

0.01

0.01

0.01

0.01

0.01

0.01

0.01

0.01

0.01

0.01

0.01

0.01

0.01

0.01

0.01

0.01

0.01

0.01

0.01

0.01

0.01

0.01

0.01

0.01

0.01

0.01

0.01

0.01

0.01

0.01

0.01

0.01

0.01

0.01

0.01

0.01

0.01

0.01

0.01

0.01

0.01

0.01

0.01

0.01

0.01

0.01

0.01

0.01

0.01

0.01

0.01

0.01

0.01

0.01

0.01

0.01

0.01

0.01

0.01

0.01

0.01

0.01

0.01

0.01

0.01

0.01

0.01

0.01

0.01

0.01

0.01

0.01

0.01

0.01

0.01

0.01

0.01

0.01

0.01

0.01

0.01

0.01

0.01

0.01

0.01

0.01

0.01

0.01

0.01

0.01

0.01

0.01

0.01

0.01

0.01

0.01

0.01

0.01

0.01

0.01

0.01

0.01

0.01

0.01

0.01

0.01

0.01

0.01

0.01

0.01

0.01

0.01

0.01

0.01

0.01

0.01

0.01

0.01

0.01

0.01

0.01

0.01

0.01

0.01

0.01

0.01

0.01

0.01

0.01

0.01

0.01

0.01

0.01

0.01

0.01

0.01

0.01

0.01

0.01

0.01

0.01

0.01

0.01

0.01

0.01

0.01

0.01

0.01

0.01

0.01

0.01

0.01

0.01

0.01

0.01

0.01

0.01

0.01

0.01

0.01

0.01

0.01

0.01

0.01

0.01

0.01

0.01

0.01

0.01

0.01

0.01

0.01

0.01

0.01

0.01

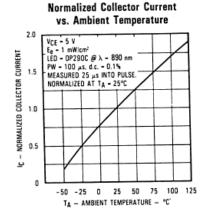
0.01

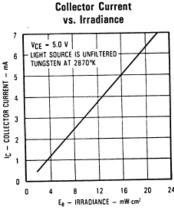
0.01

0.01

0.01

0.0

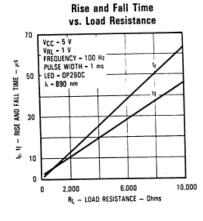


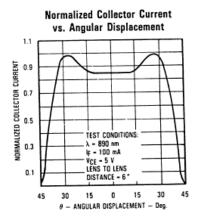


Rise and Fall Time vs. Load Resistance

Normalized Collector Current vs. Angular Displacement

Switching Time Test Circuit





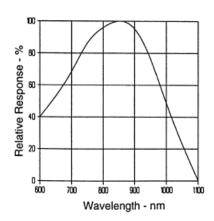
OP800SL Series, OP800WSL Series OP830SL Series, OP830WSL Series



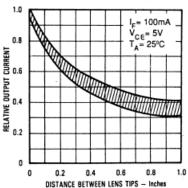
Performance

OP830SL Series

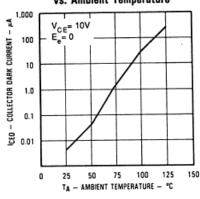
Typical Spectral Response



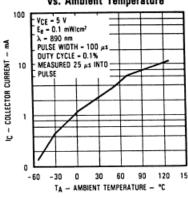
Coupling Characteristics of OP130 and OP830



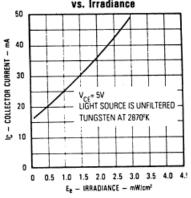
Collector Dark Current vs. Ambient Temperature



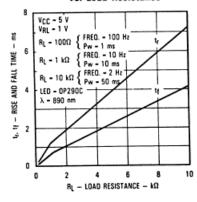
Collector Current vs. Ambient Temperature



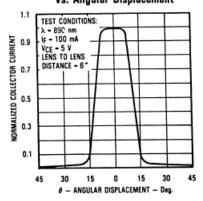
Collector Current vs. Irradiance



Rise and Fall Time vs. Load Resistance



Normalized Collector Current vs. Angular Displacement

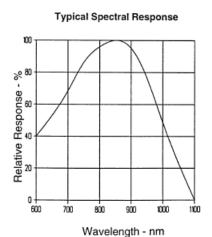


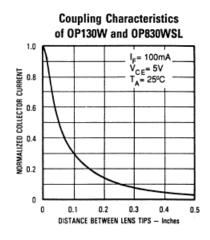
OP800SL Series, OP800WSL Series OP830SL Series, OP830WSL Series

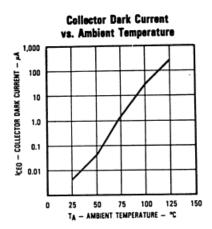


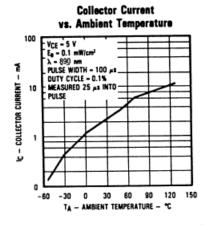
Performance

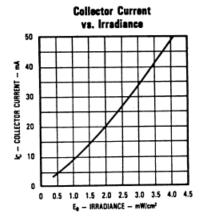
OP830WSL Series

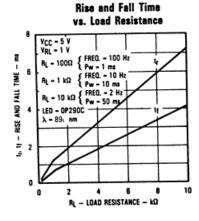


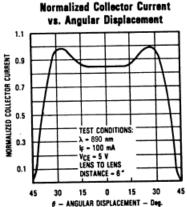












X-ON Electronics

Largest Supplier of Electrical and Electronic Components

Click to view similar products for Phototransistors category:

Click to view products by TT Electronics manufacturer:

Other Similar products are found below:

QSD123A4R0 ASDL-6620-C22 OED-ST-8LR2 OED-STR44B90-TR IDCHIP001 PT-A1-AC-3-PE-850 PT-A1-AC-3528-850 PT-A1-AC-5-HE-850 PT-A1-DC-5-BN-940 PT-A1-FC-5-BE-940 PT-A2-AC-3-BE-850 PT-A2-AC-5-BE-850 PT-A2-AC-5-PE-850 PT-A2-AC-5-PN-850 PT-A2-DC-3-BE-940 PT-A4-AC-5-PN-850 PT-A6-AC-5-BN-520 PT-A6-AC-5-PN-520 PT-A8-AC-1206-850 PT-B1-DC-0603-940 PT-IC-AC-3-PE-550 PT-IC-AC-5-BN-520 PT-IC-AC-5-PN-520 PT-IC-BC-3-PE-550 PT-IC-BC-5-PE-550 140814240010 140814241110 140814240110 140814241010 140817141010 140817140410 140817140010 14081714110 140817140110 140817140210 140817140310 140817141210 140817141110 140817141310 140356145200 140356145300 140814242100 140814242000 140814243000 140354245000 140356145400 140356145000 140816145000 140356145000