# M8 and M12 Sensor Connectors



The XS\_-L family provides reliable operation in standard factory environments. The M8 and M12 sensors are designed to match the specifications of OMRON standard sensors and provide excellent value for money.

- M8 and M12 brass female connectors
- 3-wire and 4-wire PVC cables
- ideal specification match for sensor usage in standard factory environments



# **Ordering Information**

Туре		Size	Cable material	Features	Shape	Cable length	Order code
Sensor connector with open cable end for standard factory environments	M8		PVC	3-wire –	1 and	2 m	XS3F-LM8PVC3S2M
						5 m	XS3F-LM8PVC3S5M
					<b></b>	2 m	XS3F-LM8PVC3A2M
						5 m	XS3F-LM8PVC3A5M
				4-wire	1 mil	2 m	XS3F-LM8PVC4S2M
						5 m	XS3F-LM8PVC4S5M
						2 m	XS3F-LM8PVC4A2M
						5 m	XS3F-LM8PVC4A5M
	M12			3-wire		2 m	XS2F-LM12PVC3S2M
						5 m	XS2F-LM12PVC3S5M
						2 m	XS2F-LM12PVC3A2M
						5 m	XS2F-LM12PVC3A5M
				4-wire –		2 m	XS2F-LM12PVC4S2M
						5 m	XS2F-LM12PVC4S5M
						2 m	XS2F-LM12PVC4A2M
						5 m	XS2F-LM12PVC4A5M

## **Specifications**

	M8	M12
Wire size	0.25 mm <sup>2</sup>	0.34 mm <sup>2</sup>
Rated current	0.5 A	0.8 A
Rated voltage	30 VDC	·
Degree of protection	IP67 (IEC 60529)	
Ambient temperature	-10°C to 65°C	

### **Pin arrangement**

M8 3-wire	M8 4-wire	M12 3-wire	M12 4-wire	
$3 \bigcirc 0 & 1 = brown$ $3 \bigcirc 0 & 0 \\ 1 & 3 = blue$ 4 = black	$3 \bigcirc 0 \bigcirc 1 = brown$ $3 \bigcirc 0 \bigcirc 1 = brown$ $3 = blue$ $4 = black$	$\begin{array}{c} 3 \\ 3 \\ 2 \\ 2 \\ 2 \\ 3 \\ 4 \\ 4 \\ 4 \\ 4 \\ 4 \\ 4 \\ 4 \\ 4 \\ 4 \\ 4$	$\begin{array}{c} 3 \\ 3 \\ 2 \\ 2 \\ 2 \\ 2 \\ 3 \\ 1 \\ 4 \\ 4 \\ 4 \\ 4 \\ 4 \\ 5 \\ 1 \\ 4 \\ 5 \\ 1 \\ 4 \\ 5 \\ 1 \\ 1 \\ 1 \\ 1 \\ 1 \\ 1 \\ 1 \\ 1 \\ 1 \\ 1$	

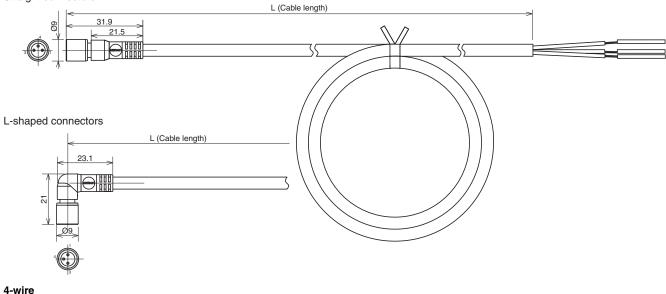
# Dimensions

### XS3F

### M8 Screw-on cable connectors

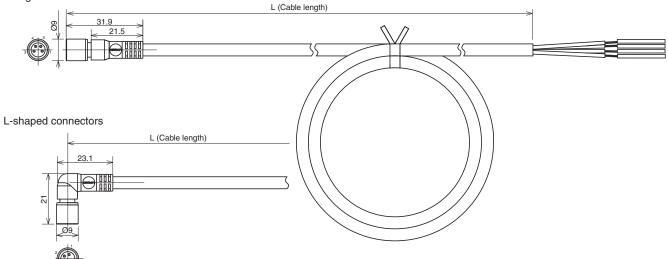
3-wire





## 4-wire

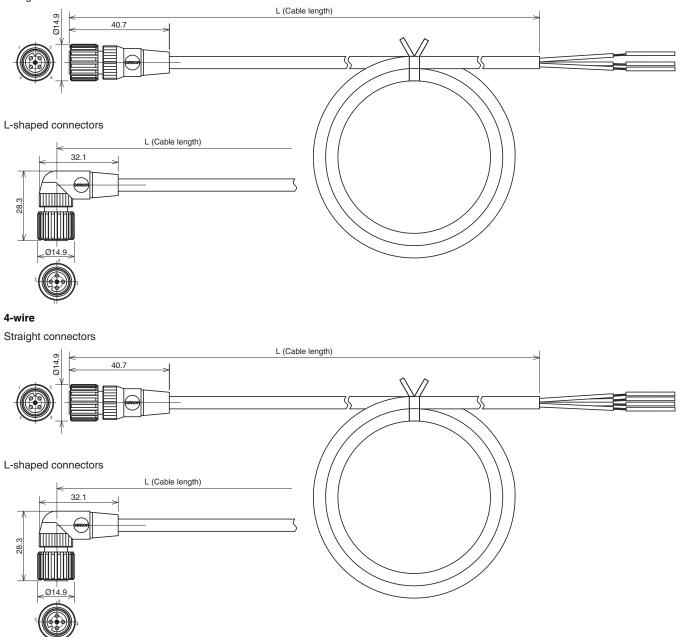
Straight connectors



### XS2F M12 Screw-on cable connectors

### 3-wire

Straight connectors



#### **Read and Understand This Catalog**

Please read and understand this catalog before purchasing the products. Please consult your OMRON representative if you have any questions or comments.

#### Warranty and Limitations of Liability

#### WARRANTY

OMRON's exclusive warranty is that the products are free from defects in materials and workmanship for a period of one year (or other period if specified) from date of sale by OMRON.

OMRON MAKES NO WARRANTY OR REPRESENTATION, EXPRESS OR IMPLIED, REGARDING NON-INFRINGEMENT, MERCHANTABILITY, OR FITNESS FOR PARTICULAR PURPOSE OF THE PRODUCTS. ANY BUYER OR USER ACKNOWLEDGES THAT THE BUYER OR USER ALONE HAS DETERMINED THAT THE PRODUCTS WILL SUITABLY MEET THE REQUIREMENTS OF THEIR INTENDED USE. OMRON DISCLAIMS ALL OTHER WARRANTIES. EXPRESS OR IMPLIED.

#### LIMITATIONS OF LIABILITY

OMRON SHALL NOT BE RESPONSIBLE FOR SPECIAL, INDIRECT, OR CONSEQUENTIAL DAMAGES, LOSS OF PROFITS OR COMMERCIAL LOSS IN ANY WAY CONNECTED WITH THE PRODUCTS, WHETHER SUCH CLAIM IS BASED ON CONTRACT, WARRANTY, NEGLIGENCE, OR STRICT LIABILITY.

In no event shall the responsibility of OMRON for any act exceed the individual price of the product on which liability is asserted.

IN NO EVENT SHALL OMRON BE RESPONSIBLE FOR WARRANTY, REPAIR, OR OTHER CLAIMS REGARDING THE PRODUCTS UNLESS OMRON'S ANALYSIS CONFIRMS THAT THE PRODUCTS WERE PROPERLY HANDLED, STORED, INSTALLED, AND MAINTAINED AND NOT SUBJECT TO CONTAMINATION, ABUSE, MISUSE, OR INAPPROPRIATE MODIFICATION OR REPAIR.

#### **Application Considerations**

#### SUITABILITY FOR USE

OMRON shall not be responsible for conformity with any standards, codes, or regulations that apply to the combination of products in the customer's application or use of the products.

At the customer's request, OMRON will provide applicable third party certification documents identifying ratings and limitations of use that apply to the products. This information by itself is not sufficient for a complete determination of the suitability of the products in combination with the end product, machine, system, or other application or use.

The following are some examples of applications for which particular attention must be given. This is not intended to be an exhaustive list of all possible uses of the products, nor is it intended to imply that the uses listed may be suitable for the products:

- · Outdoor use, uses involving potential chemical contamination or electrical interference, or conditions or uses not described in this catalog.
- Nuclear energy control systems, combustion systems, railroad systems, aviation systems, medical equipment, amusement machines, vehicles, safety equipment, and installations subject to separate industry or government regulations.
- · Systems, machines, and equipment that could present a risk to life or property.

Please know and observe all prohibitions of use applicable to the products.

NEVER USE THE PRODUCTS FOR AN APPLICATION INVOLVING SERIOUS RISK TO LIFE OR PROPERTY WITHOUT ENSURING THAT THE SYSTEM AS A WHOLE HAS BEEN DESIGNED TO ADDRESS THE RISKS, AND THAT THE OMRON PRODUCTS ARE PROPERLY RATED AND INSTALLED FOR THE INTENDED USE WITHIN THE OVERALL EQUIPMENT OR SYSTEM.

#### **PROGRAMMABLE PRODUCTS**

OMRON shall not be responsible for the user's programming of a programmable product, or any consequence thereof.

#### Disclaimers

#### CHANGE IN SPECIFICATIONS

Product specifications and accessories may be changed at any time based on improvements and other reasons.

It is our practice to change model numbers when published ratings or features are changed, or when significant construction changes are made. However, some specifications of the products may be changed without any notice. When in doubt, special model numbers may be assigned to fix or establish key specifications for your application on your request. Please consult with your OMRON representative at any time to confirm actual specifications of purchased products.

#### DIMENSIONS AND WEIGHTS

Dimensions and weights are nominal and are not to be used for manufacturing purposes, even when tolerances are shown.

#### PERFORMANCE DATA

Performance data given in this catalog is provided as a guide for the user in determining suitability and does not constitute a warranty. It may represent the result of OMRON's test conditions, and the users must correlate it to actual application requirements. Actual performance is subject to the OMRON Warranty and Limitations of Liability.

#### ERRORS AND OMISSIONS

The information in this document has been carefully checked and is believed to be accurate; however, no responsibility is assumed for clerical, typographical, or proofreading errors, or omissions.

Cat. No. E84E-EN-01A In the interest of product improvement, specifications are subject to change without notice.

### **OMRON EUROPE B.V.**

Wegalaan 67-69, NL-2132 JD, Hoofddorp, The Netherlands Phone: +31 23 568 13 00 Fax: +31 23 568 13 88 www.industrial.omron.eu

# **X-ON Electronics**

Largest Supplier of Electrical and Electronic Components

Click to view similar products for omron manufacturer:

Other Similar products are found below :

 G9ED-1-B-AQ-DC24
 E3X-SD11 2M
 S8VM-10024C
 R88A-CCW002P2
 S82Y-VM30D
 H3AM-NS-A
 AC100-240
 G3NA-440B-2
 DC5-24

 XF2J-0824-11A-R100
 G3NA-425B-2
 DC5-24
 XF2J-0824-12A
 G8JN-1C7T-R-DC12
 G8VA-1A4T-R01-DC12
 G8HE-1A7T-R-DC12

 XF2W-2415-1A
 XF2U-3015-3A
 G8V-RH-1A7T-R-DC12
 LY1D-2-5S-AC120
 M165-JR-24D
 M16-TG-24D
 CS1G-CPU43-E
 M22CAT1

 61F-GP-NT
 AC110
 M7E-01DGN2-B
 M7E-02DGN2
 M7E-08DRN2
 M7E-20DRN1
 M7E-HRN2
 M8PHWS
 D2HW-C233MR
 F03-02

 SUS316
 F150LTC20
 F3SJ-A0245P30
 F3STGRNSMC21M1J8
 F3UVHM
 MG2-US-AC24
 MK2EP-UA-AC6V
 MK2PNIAC240
 MK310E 

 DC24
 MKS2XTIN-11
 DC110
 MM4KPAC120NC
 MM4XPAC120
 G2Q-184P-V-DC5
 G2R-1114P-V-US-DC5
 G2R13SNDDC24
 G2RL 

 2A4-CF-DC48
 G2U-114P-US-DC12
 G2V-234P-US-DC48
 G3CA-8H-AC100/110/120
 G3PA-210B-US-DC24
 G3PE525B3NDC1224