

Cree® 5-mm Round LED Model # LC503UHR1-15P-A Data Sheet

15-degree, 5-mm round LED lamp in red color with water-transparent lens and stopper

Applications

- Advertising Signs
- Indicators
- Traffic Lights
- Automotive Lighting

Absolute Maximum Ratings $(T_{\Delta} = 25^{\circ}C)$

Items	Symbol	Absolute Maximum Rating	Unit	
Forward Current	\mathbf{I}_{F}	50	mA	
Peak Forward Current Note	I _{FP}	200	mA	
Reverse Voltage	V_R	5	V	
Power Dissipation	$P_{_{D}}$	130	mW	
Operation Temperature	T _{opr}	-40 ~ +95	°C	
Storage Temperature	T_{stg}	-40 ~ +100	°C	
Lead Soldering Temperature	T_{sol}	Max. 260°C for 3 sec. max. (3 mm from the base of the epoxy bulb)		
Electrostatic Discharge Classification(MIL-STD-883E)	ESD	Class 2		

Note: Pulse width ≤ 0.1 msec, duty $\leq 1/10$.

Typical Electrical & Optical Characteristics ($T_A = 25$ °C)

Characteristics	Symbol	Condition	Unit	Minimum	Typical	Maximum
Forward Voltage	V _F	I _F = 20 μA	V		2.1	2.6
Reverse Current	I_R	$V_R = 5 V$	μΑ			100
Dominant Wavelength	$\lambda_{_{\mathrm{D}}}$	$I_F = 20 \text{ mA}$	nm	618	624	630
Luminous Intensity	I_{v}	I _F = 20 mA	mcd	5860	12000	
50% Power Angle	2θ½H-H	$I_F = 20 \text{ mA}$	deg		15	

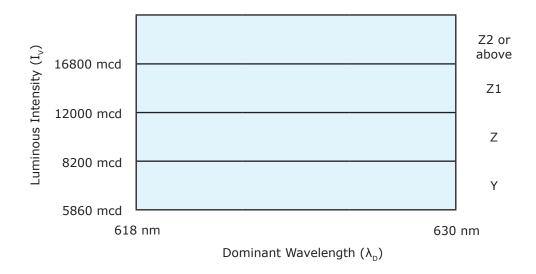


Standard Bins for LC503UHR1-15P-A ($I_F = 20 \text{ mA}$)

Lamps are sorted to luminous intensity (I_{v}) and dominant wavelength (λ_{n}) bins shown.

Orders for LC503UHR1-15P-A may be filled with any or all bins contained as below.

All luminous intensity (I_{ν}) and dominant wavelength ($\lambda_{\rm p}$) values shown and specified are at $I_{\rm F}=20$ mA.

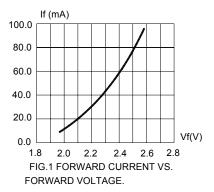


Important Notes:

- 1. All ranks will be included per delivery; rank ratio will be based on the dice distribution.
- 2. Pb content <1000 ppm.
- 3. Tolerance of measurement of luminous intensity is $\pm 15\%$.
- 4. Tolerance of measurement of dominant wavelength is ± 1 nm.
- 5. Tolerance of measurement of V_E is ± 0.05 V.
- 6. Packaging methods are available for selection; please refer to the "Cree LED Lamp Packaging Standard" document.
- 7. Please refer to the "Cree LED Lamp Reliability Test Standards" document for reliability test conditions.
- 8. Please refer to the "Cree LED Lamp Soldering & Handling" document for information about how to use this LED product safely.



Graphs



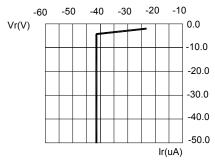


FIG.2 REVERSE CURRENT VS. REVERSE VOLTAGE.

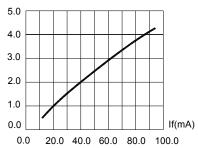



FIG.3 RELATIVE LUMINOUS INTENSITY VS. FORWARD CURRENT.



50%

25%

0% WL(nm) 400 500 600 700 800 900 FIG.4 RELATIVE LUMINOUS INTENSITY VS. WAVELENGTH.

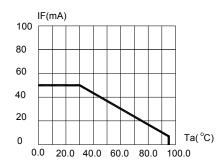


FIG.5 MAXIMUM FORWARD DC CURRENT VS $\text{AMBIENT TEMPERATURE (Tjmax=105}\,^{\circ}\text{C)}$

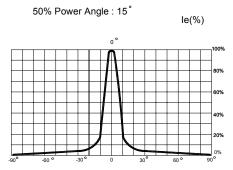


FIG.6 FAR FIELD PATTERN

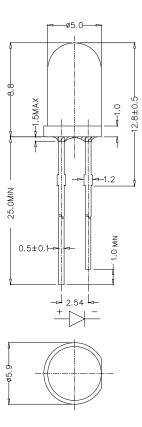


Mechanical Dimensions

All dimensions are in mm. Tolerance is ± 0.25 mm unless otherwise noted.

An epoxy meniscus may extend about 1.5 mm down the leads.

Burr around bottom of epoxy may be 0.5 mm max.



Notes

RoHS Compliance

The levels of environmentally sensitive, persistent biologically toxic (PBT), persistent organic pollutants (POP), or otherwise restricted materials in this product are below the maximum concentration values (also referred to as the threshold limits) permitted for such substances, or are used in an exempted application, in accordance with EU Directive 2002/95/EC on the restriction of the use of certain hazardous substances in electrical and electronic equipment (RoHS), as amended through April 21, 2006.

Vision Advisory Claim

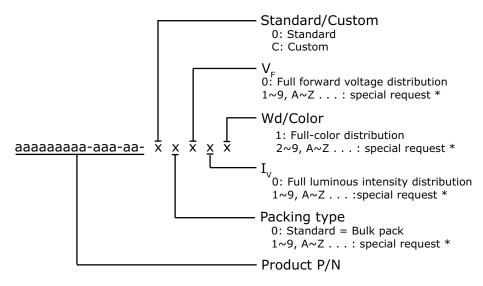
Users should be cautioned not to stare at the light of this LED product. The bright light can damage the eye.



Kit Number System

Cree LED lamps are tested and sorted into performance bins. A bin is specified by ranges of color, forward voltage, and brightness. Sorted LEDs are packaged for shipping in various convenient options. Please refer to the "Cree LED Lamp Packaging Standard" document for more information about shipping and packaging options.

Cree LEDs are sold by order codes in combinations of bins called kits. Order codes are configured in the following manner:



^{*} Contact your Cree sales representative for ordering information.

Standard Available Kits*

Kit Number	Description			
LC503UHR1-15P-A-00001	5mm Round 15 Red, Full Rank, Bulk Pack			
LC503UHR1-15P-A-00002	5mm Round 15 Red, IV Rank: Z, Z1, Bulk Pack			

^{*} Please contact your Cree representative about the availability of non-standard kits.

X-ON Electronics

Largest Supplier of Electrical and Electronic Components

Click to view similar products for Standard LEDs - Through Hole category:

Click to view products by Cree manufacturer:

Other Similar products are found below:

LTL-10254W LTL-1214A LTL-1BEDJ LTL-2231AT LTL-3251A LTL-4262N LTL-5234 LTL87HTBK LTW-87HD4B 7383/V7C3-BSTA-L/PR3/MS HLMP-AG64-X10ZZ HLMP-EG1A-Z10DV HLMP-EL3B-WXKDD HLMP-HB74-UVBDD HLMP-HG65-VY0DD HLMP-HM74-34CDD HLMP-HM75-34CDD 1L0532V23G0TD001 NSPW500CS C4SMA-BGF-CQ34Q3C2 L53GC13 264-7SURTS530-A3 L-C150JRCT S4SMS-BJF-CQ42QGF2 S4SMS-GJF-CW12QMF2 LD CQDP-1U3U-W5-1-K LO566UHR3-70G-A3 SLA560WBD2PT3 LP379PPG1C0G0300001 SLR-322MCT32 SLR-342DUT32 SLR-342MC3F SLR343BC7TT32 SLR343BCTT32 SLX-LX3044GD SLX-LX3044ID SLX-LX3044YD 1.90690.3330000 SSL-LX20483ID SSL-LX3034YD SSL-LX5093LGT-11 SSL-LX5093PGC SSL-LX5093SRC/F SSL-LX5093SYT SSL-LX509E3SIT SSL-LX509FT3ID SSL-LX50FT3GD SSS-LX4673ID-410B 1L0532Y24I0TD001 264-7SYGD/S530-E2