

Transformer, 1:2 Transmission Line Balun 5 - 1200 MHz

Rev. V5

Features

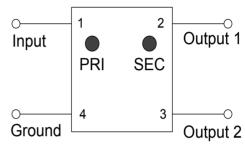
- 1:2 Impedance Ratio
- Transmission Line Transformer
- Surface Mount
- · Available on Tape and Reel
- 260°C Reflow Compatible
- · RoHS Compliant and Pb Free
- Excellent Temperature Stability
- Can be used on 50 Ω and 75 Ω systems

Description

The MABA-007681-CT2010 is a 1:2 RF transmission line transformer in a low cost surface mount package. Ideally suited for high volume CATV/Broadband application.

Schematic





Ordering Information

Part Number	Description
MABA-007681-CT2010	Tape & Reel
MABA-007681-CT20TB	Customer Evaluation Board

Pin Configuration

Pin No.	Function
1	Input (PRI dot)
2	Output 1 (SEC dot)
3	Output 2 (SEC)
4	Ground (PRI)

Electrical Specifications: Freq. = 5 - 12 MHz, T_A = 25°C, P_{IN} = 0 dBm, Z_0 = 75 Ω

Parameter	Conditions	Units	Min.	Тур.	Max.
Impedance Ratio	_	— Ratio —		1:2	_
Insertion Loss 1 (pin 1 to pin 2)	5 - 50 MHz 50 - 1000 MHz dB — 1000 -1200 MHz		0.35 0.60 0.60	0.50 1.10 1.40	
Insertion Loss 2 (pin 1 to pin 3)	5 - 50 MHz 50 - 1000 MHz 1000 -1200 MHz	dB	_	0.5 0.9 1.8	0.70 1.50 2.20
Amplitude Balance	5 - 50 MHz 50 - 1000 MHz 1000 - 1200 MHz	dB	_	±0.10 ±0.30 ±0.60	±0.40 ±1.50 ±1.80
Phase Balance	5 - 50 MHz		±0.2 ±3.0	±1.50 ±7.00	
Input Return Loss (pin 1)	5 - 50 MHz 50 - 1000 MHz 1000 - 1200 MHz	dB	22 14 8	25 22 17	_

1



Transformer, 1:2 Transmission Line Balun 5 - 1200 MHz

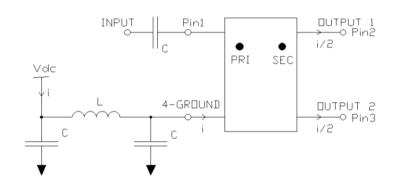
Rev. V5

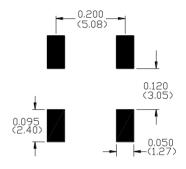
Absolute Maximum Ratings

Parameter	Units
Input Power	250 mW
DC Current	600 mA
Operating Temperature	-40°C to +85°C
Storage Temperature	-55°C to +125°C

Recommended DC Bias Circuit

Recommended Footprint





Parts List

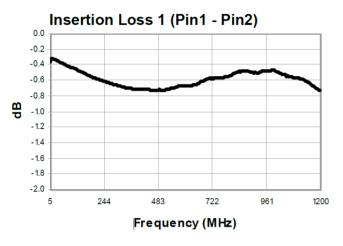
Designator	5 - 50 MHz	50 - 1200 MHz
C = capacitor	100 nF	10 nF
L = inductor	10 μΗ	1 μΗ

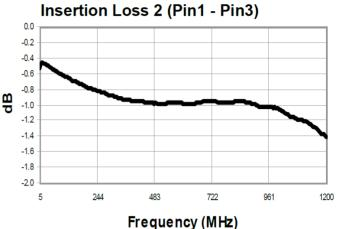


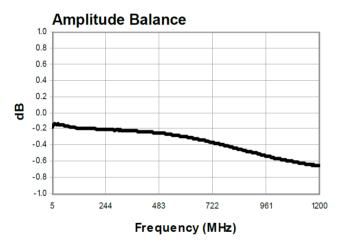
Transformer, 1:2 Transmission Line Balun 5 - 1200 MHz

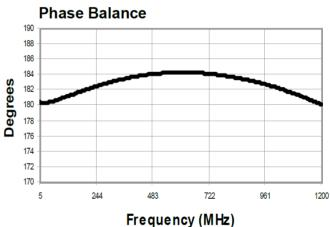
Rev. V5

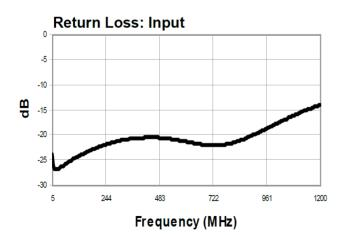
Typical Performance Curves: $T_A = 25^{\circ}C$, $P_{IN} = 0$ dBm, $Z_0 = 75 \Omega$









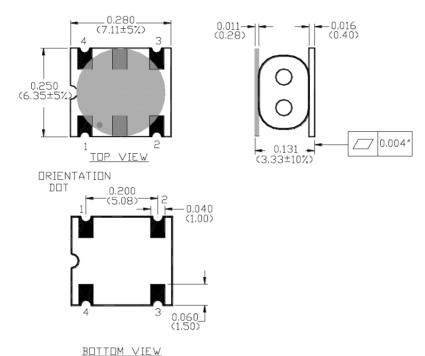




Transformer, 1:2 Transmission Line Balun 5 - 1200 MHz

Rev. V5

Outline Drawing



- ____
- 2. Tolerance: ±0.2 mm unless otherwise noted.
- 3. Model number and lot code are printed on the reel.
- 4. Plating finish: ENIG on both sides, 0.05 to 0.1 μm gold over 3 to 6 μm nickel.

Tape & Reel Information

1. Dimensions in mm.

Parameter	Units	Value	
Qty per reel	-	900	
Reel Size	mm	330	
Tape Width	mm	16.00	
Pitch	mm	12.00	
Ao	mm	6.70	
Во	mm	7.50	
Ko	mm	3.60	
Orientation	-	F33	
Reference Application Note ANI-019 for orientation			

4



Transformer, 1:2 Transmission Line Balun 5 - 1200 MHz

Rev. V5

MACOM Technology Solutions Inc. All rights reserved.

Information in this document is provided in connection with MACOM Technology Solutions Inc ("MACOM") products. These materials are provided by MACOM as a service to its customers and may be used for informational purposes only. Except as provided in MACOM's Terms and Conditions of Sale for such products or in any separate agreement related to this document, MACOM assumes no liability whatsoever. MACOM assumes no responsibility for errors or omissions in these materials. MACOM may make changes to specifications and product descriptions at any time, without notice. MACOM makes no commitment to update the information and shall have no responsibility whatsoever for conflicts or incompatibilities arising from future changes to its specifications and product descriptions. No license, express or implied, by estoppels or otherwise, to any intellectual property rights is granted by this document.

THESE MATERIALS ARE PROVIDED "AS IS" WITHOUT WARRANTY OF ANY KIND, EITHER EXPRESS OR IMPLIED, RELATING TO SALE AND/OR USE OF MACOM PRODUCTS INCLUDING LIABILITY OR WARRANTIES RELATING TO FITNESS FOR A PARTICULAR PURPOSE, CONSEQUENTIAL OR INCIDENTAL DAMAGES, MERCHANTABILITY, OR INFRINGEMENT OF ANY PATENT, COPYRIGHT OR OTHER INTELLECTUAL PROPERTY RIGHT. MACOM FURTHER DOES NOT WARRANT THE ACCURACY OR COMPLETENESS OF THE INFORMATION, TEXT, GRAPHICS OR OTHER ITEMS CONTAINED WITHIN THESE MATERIALS. MACOM SHALL NOT BE LIABLE FOR ANY SPECIAL, INDIRECT, INCIDENTAL, OR CONSEQUENTIAL DAMAGES, INCLUDING WITHOUT LIMITATION, LOST REVENUES OR LOST PROFITS, WHICH MAY RESULT FROM THE USE OF THESE MATERIALS.

MACOM products are not intended for use in medical, lifesaving or life sustaining applications. MACOM customers using or selling MACOM products for use in such applications do so at their own risk and agree to fully indemnify MACOM for any damages resulting from such improper use or sale.

X-ON Electronics

Largest Supplier of Electrical and Electronic Components

Click to view similar products for RF Adapters - Between Series category:

Click to view products by MACOM manufacturer:

Other Similar products are found below:

R191203007 R191209000 R191212000 R191215000 R191301000 R191325000 R191389200 R191403000 R191405000 R191416000 R191419000 R191421000 R191424000 R191445000 R191511000 R191552000 R191720000 R191722000 R191733000 R191759000 R191841001W R191911000 R191912000 R192417010 R921390000 ADBJ20-E1-BJ379 ADM2 ADPL75-A1-PL75 ADPL75-E1-UBJ20 P317505 P31RPBUFLP AD130 ADBJ20-E1-PL74 ADBJ20-E2-BJ79 ADBJ77-A1PL3155 ADBJ77-E1-UPL20 ADBJ77-E2-PL20 242215 R125680000W R191117000 R191123000 R191.147.000 R191303000 R191313000 R191315000 R191316700 R191327000 R191333000 R191333000