

## **Type S Series**

#### **Type S Series**



Tyco introduces a range of surface mount power resistors to meet today's circuit design needs. One design concept allows an engineer to choose from three styles (Lo Ohm, Power, or Ultra Precision) while staying within the new standard circuit board land pattern guidelines now accepted by the wirewound resistor industry. Each size offers low profile case design with flexible tinned copper terminations for reliable solder joints. All styles utilise a fully welded construction technique, unlike other designs that rely solely on tinned termination connections. These features allow the S Series to withstand the higher temperatures associated with reflow, vapour phase, or infrared (IR) manufacturing processes without degradation.

#### **Key Features**

- Low Profile Design
- Available on Tape (3 Reel Sizes)
- Very Wide Value Range
- Ideal for Current Sensing
- Up to 3.0 Watts Power
- High TCR Versions (to 6000ppm)
- Stable to 5ppm/°C

#### **Characteristics -**

Electrical

	"SL" Lo Ohm	"SP" Power	"SU" Precision
Values S1/2:	R01 - R05	R06 - 1K4	
Values S1:	R005 - R075	R10 - 5K0	1R0 - 300K
Values S2:	R005 - R099	R10 - 10K	1R0 - 1 Meg
Values S3:	R005 - R099	R10 - 45K	1R0 - 2 Meg
Grid:	E24	E96	E192
Resistance Tolerances:	1%, 3%, 5%.	0.1% to 5%.	0.005% to 1%.
Power Rating @ 25°C S1/2:	0.5 Watt	0.75 Watts	
Power Rating @ 25°C S1:	1 Watt	1.5 Watt	0.125 Watts
Power Rating @ 25°C S2:	2 Watts	2.5 Watts	0.250 Watts
Power Rating @ 25°C S3:	3 Watts	3.5 Watts	0.500 Watts
Derating:	See Curve Below	See Curve Below	See Curve Below
Max. Operating Voltage S1/2:	√Power x Resistance	33 Volts	
Max Operating Voltage S1:	√Power x Resistance	58 Volts	100 Volts
Max Operating Voltage S2:	√Power x Resistance	127 Volts	300 Volts
Max Operating Voltage S3:	√Power x Resistance	212 Volts	400 Volts
Inductance:	< 7 Nanohenries		

#### **Characteristics -**Electrical

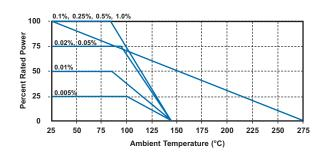
\_

		Typical ∆R
Solder Immersion:	260°C for 10 seconds.	0.1%
Load Life:	2000 hours at rated power at 25°C.	0.2%
Moisture Resistance:	240 hours with humidity ranging from 80% RH to 98% RH.	0.1%
Thermal Shock:	-55°C for 15 minutes no load.	0.1%
Dielectric Withstand:	1000 Volts.	
Short Term Overload:	5 times rated power for 5 seconds	0.1%
Solderability:	95% coverage within 1/16" of contact point.	
Flammability:	UL94V Rating.	

#### **Temperature Coefficient** of Resistance

(L) Low Ohm	(P) Power	(U) Precision
<100 PPM		
	±90ppm	
	±50ppm	±25ppm
	±30ppm	±10ppm
	±20ppm	±10ppm
	()	<100 PPM ±90ppm ±50ppm ±30ppm

#### **Power Derating**



Note: U Style derates to 145°C. All others derate to 275°C

Dimensions are shown for reference purposes only.

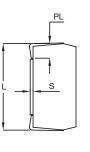
Dimensions are in millimetres unless otherwise specified. Specifications subject to change.

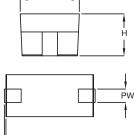




**Type S Series** 

# Dimensions





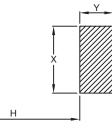
W

.006 FLAT LEAD THICKNESS

Size	Length (L)	Width (W)	Height (H)	Stand Off (S)	Pad Width (PW)	Pad Length (PL)
S 1/2	5.46	3.18	2.54	n/a	1.27	1.02
S1	6.48	3.81	2.84	0.50	1.27	1.25
S2	12.14	5.84	5.33	0.50	2.54	2.54
S3	15.24	7.00	6.48	0.50	2.29	1.27

#### Land Pattern





Туре	н	J	Х	Y
S 1/2	1.91	4.45	1.78	2.54
<b>S1</b> 3.43		5.97	5.97 2.03	2.54
S2	6.98	10.54	3.05	3.56
S3	10.42	14.78	2.80	3.56

### **Cleaning Conditions**

After soldering use cleaning solvents such as chlorosen, dyefreon, suitable aqueous or semi aqueous cleaner.

#### Storage

To prevent damage to the electrode, be sure to observe the following cautions for storage.

- Store in 40°C maximum ambient temperature, and 70% maximum R.H.
- · For maximum possible shelf life do not disturb polythene sleeve until you are ready to use.
- · Store where there are no harmful gases containing sulphur or chlorine.

S	L	1	1R0	J	T
Common Part	<b>Resistor Type</b>	Case Size	Resistance Value	Absolute Tol.	Pack Style
S - Standard Part	L - Low Ohmic P - Power U - Precision	1/2 - 5.5 x 3.2 1 - 6.5 x 3.8 2 - 12.1 x 5.9 3 - 15.3 x 7.0	0.1 Ohm (100 milli ohms) R10 1 Ohm (1000 milli ohms) 1R0 1K Ohm (1000 Ohms) 1K0	at +25°C K ±10% J ±5% E ±3% F ±1% D ±0.5% C ±0.25% B ±0.1% A ±0.05% Q ±0.02% T ±0.01%	L - Loose Piece T - 7" Reel R - 13" Reel

Dimensions are in millimetres unless otherwise specified. Specifications subject to change.

# **X-ON Electronics**

Largest Supplier of Electrical and Electronic Components

Click to view similar products for Current Sense Resistors - SMD category:

Click to view products by TE Connectivity manufacturer:

Other Similar products are found below :

5112 65709-330JE PF2512FKF7W0R007L PR2512FKF7W0R003L PR2512FKF7W0R005L RCWL0603R500JNEA ERJ-3BQF1R1V ERJ-L14UJ42MU 2-2176088-5 PF2512FKF7W0R006L PF2512FKF7W0R033L 2-2176089-4 CD2015FC-0.10-1% PR2512FKF7W0R004L CGSSL1R01J CGSSL1R047J RC1005F124CS RCWE2512R110FKEA RCWL0805R330JNEA RL73H3AR47FTE RL73K3AR56JTDF RL7520WT-R001-F RL7520WT-R009-G RL7520WT-R020-F RLP73N1ER43JTD TL3AR01FTDG TLR3A20DR0005FTDG LRC-LR2512LF-01-R820J ERJ-3BQF4R3V ERJ-L14UF68MU TLR3A20DR001FTDG TLR3A30ER0005FTDG WR06X104JGLJ RLP73K1ER82JTD TL2BR01F TLR3A20DR01FTDG WSR3R0600FEA32 ERJ-14BQF1R6U ERJ-14BQJR30U SP1220RJT SP1R12J ERJ-14BQF6R2U RL7520WT-R039-G PF1206FRF7W0R02L RL7520WT-R002-F RL7520WT-R047-F RLP73N2BR068FTDF RL7520WT-R005-F RCWE2512R220FKEA RCWE120625L0FMEA