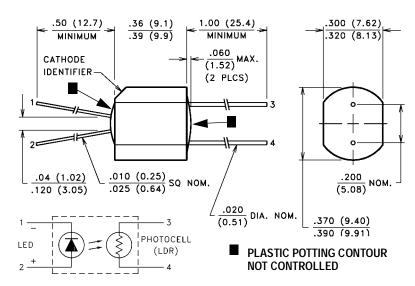


### PACKAGE DIMENSIONS INCH (MM)



### DESCRIPTION

VTL5C3 has a steep slope, good dynamic range, a very low temperature coefficient of resistance, and a small light history memory. VTL5C4 features a very low "on" resistance, fast response time, with a smaller temperature coefficient of resistance than VTL5C1.

### **ABSOLUTE MAXIMUM RATINGS @ 25°C**

Maximum Temperatures

Storage and Operating: -40°C to 75°C

Cell Power: 175 mW

Derate above 30°C: 3.9 mW/°C

LED Current: 40 mA 1

Derate above 30°C: 0.9 mA/°C

LED Reverse Breakdown Voltage: 3.0 V

LED Forward Voltage Drop @ 20 mA: 2.0V (1.65V Typ.)

Min. Isolation Voltage @ 70% Rel. Humidity: 2500 VRMS

Output Cell Capacitance: 5.0 pF

Cell Voltage: 250V (VTL5C3),

50V (VTL5C4)

Input - Output Coupling Capacitance: 0.5 pF

### **ELECTRO-OPTICAL CHARCTERISTICS @ 25°C**

Part Number	Material Type	ON Resistance 2		OFF 3	Slope	Dynamic Range	Response Time 4	
		Input current	Dark Adapted (Typ.)	Resistance @ 10 sec. (Min.)	(Typ.) R@ 0.5 mA R@ 5 mA	(Typ.)  R <sub>DARK</sub> R@ 20 mA	Turn-on to 63% Final R <sub>ON</sub> (Typ.)	Turn-off (Decay) to 100 kΩ (Max.)
VTL5C3	3	1 mA 10 mA 40 mA	$30 \text{ k}\Omega$ $5 \Omega$ $1.5 \Omega$	10 ΜΩ	20	75 db	2.5 ms	35 ms
VTL5C4	4	1 mA 10 mA 40 mA	1.2 kΩ 125 Ω 75 Ω	400 MΩ	18.7	72 db	6.0 ms	1.5 sec

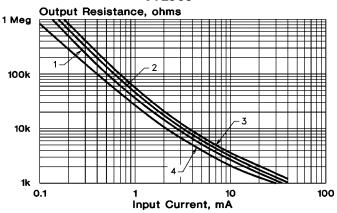
Refer to Specification Notes, page 41.

PerkinElmer Optoelectronics, 10900 Page Ave., St. Louis, MO 63132 USA

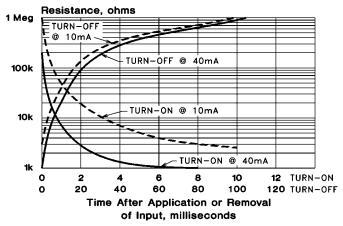
Phone: 314-423-4900 Fax: 314-423-3956 Web: www.perkinelmer.com/opto

# **Typical Performance Curves**

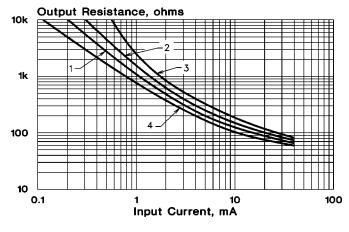
Output Resistance vs. Input Current VTL5C3



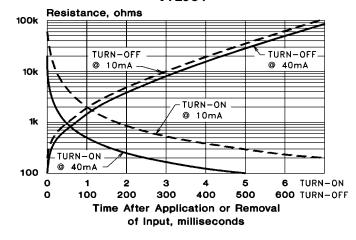
Response Time VTL5C3



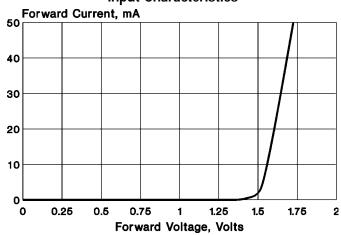
Output Resistance vs. Input Current VTL5C4



Response Time VTL5C4



### Input Characteristics



#### Notes:

- At 1.0 mA and below, units may have substantially higher resistance than shown in the typical curves. Consult factory if closely controlled characteristics are required at low input currents.
- 2. Output resistance vs input current transfer curves are given for the following light adapt conditions:
  - (1)  $25^{\circ}\text{C} 24 \text{ hours } @ \text{ no input}$
  - (2) 25°C 24 hours @ 40 mA input
  - (3) +50°C 24 hours @ 40 mA input
  - (4) -20°C 24 hours @ 40 mA input
- 3. Response time characteristics are based upon test following adapt condition (2) above.

PerkinElmer Optoelectronics, 10900 Page Ave., St. Louis, MO 63132 USA

Phone: 314-423-4900 Fax: 314-423-3956 Web: www.perkinelmer.com/opto

## **X-ON Electronics**

Largest Supplier of Electrical and Electronic Components

Click to view similar products for excelitas manufacturer:

Other Similar products are found below:

<u>PYQ1048 LHI968 PYQ1348 LHI874 VTD205H VTB9413BH VTT1225H LHI944 LHI1128 VTB8441BH LHI 878 VTE3324LAH VTP1220FBH VTT7125H VTB6061H VTE7173H VTE1295H VTB9412BH VTB1013H VTP1232FH VTE1291W-2H VTP4085H VTE1291-2H VTP8651H VTD206KH VTD34FH VTD205KH VTB5041BH VTE1163H VTB5051JH VTS3082H VTB5051H VTB5051H VTB3082H VTB5051H</u>