

1A, 50V - 1000V Surface Mount Fast Recovery Rectifiers

FEATURES

- Glass passivated chip junction
- Ideal for automated placement
- Fast switching for high efficiency
- Compliant to RoHS Directive 2011/65/EU and in accordance to WEEE 2002/96/EC
- Halogen-free according to IEC 61249-2-21 definition



DO-214AC (SMA)





MECHANICAL DATA

Case: DO-214AC (SMA)

Molding compound, UL flammability classification rating 94V-0

Moisture sensitivity level: level 1, per J-STD-020 Part No. with suffix "H" means AEC-Q101 qualified

Packing code with suffix "G" means green compound (halogen-free) **Terminal:** Matte tin plated leads, solderable per JESD22-B102

Meet JESD 201 class 2 whisker test **Polarity:** Indicated by cathode band **Weight:** 0.06 g (approximately)

MAXIMUM RATINGS AND ELECTRICAL CHARACTERISTICS (T _A =25°C unless otherwise noted)									
PARAMETER	SYMBOL	RS	RS	RS	RS	RS	RS	RS	UNIT
Maximum repetitive peak reverse voltage	V _{RRM}	1A 50	1B	1D 200	1G 400	1J 600	1K 800	1M 1000	V
Maximum RMS voltage	V _{RMS}	35	70	140	280	420	560	700	V
Maximum DC blocking voltage	V _{DC}	50	100	200	400	600	800	1000	V
Maximum average forward rectified current				<u>.</u>	Α				
Peak forward surge current, 8.3 ms single half sine-wave superimposed on rated load	I _{FSM}	30				А			
Maximum instantaneous forward voltage (Note 1) @ 1 A	V _F	1.3				V			
Maximum reverse current @ rated V_R $T_J=25^{\circ}C$ $T_J=125^{\circ}C$	I _R	5 50				μA			
Maximum reverse recovery time (Note 2)	t _{rr}	150		250	5	00	ns		
Typical junction capacitance (Note 3)	CJ	10			pF				
Typical thermal resistance	R _{eJC} R _{eJA}	32 105			°C/W				
Operating junction temperature range	TJ	- 55 to +150			°C				
Storage temperature range	T _{STG}	- 55 to +150					°C		

Note 1: Pulse test with PW=300µs, 1% duty cycle

Note 2: Reverse Recovery Test Conditions: I_F =0.5A, I_R =1.0A, I_{RR} =0.25A

Note 3: Measured at 1 MHz and Applied Reverse Voltage of 4.0V D.C.



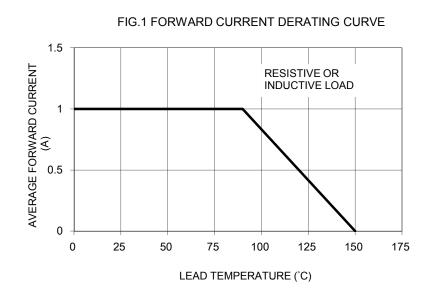
ORDERING INFORMATION					
PART NO.	PART NO.	PACKING CODE	PACING CODE	PACKAGE	PACKING
	SUFFIX		SUFFIX		
RS1x (Note 1)	Н	R3	O	SMA	1,800 / 7" Plastic reel
		R2		SMA	7,500 / 13" Paper reel
		M2		SMA	7,500 / 13" Plastic reel
		F3		Folded SMA	1,800 / 7" Plastic reel
		F2		Folded SMA	7,500 / 13" Paper reel
		F4		Folded SMA	7,500 / 13" Plastic reel
	N/A	E3		Clip SMA	1,800 / 7" Plastic reel
		E2		Clip SMA	7,500 / 13" Plastic reel

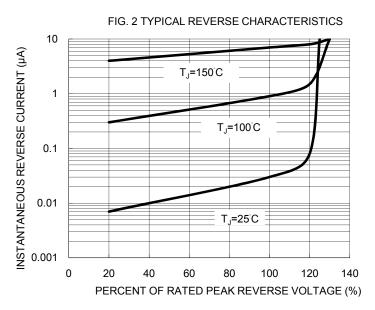
Note 1: "x" defines voltage from 50V (RS1A) to 1000V (RS1M)

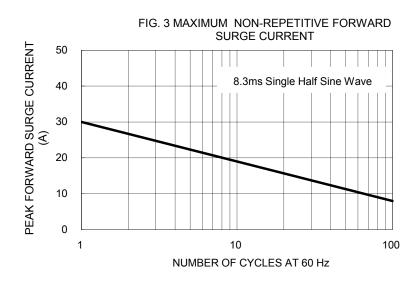
EXAMPLE						
PREFERRED PART NO.	PART NO.	PART NO. SUFFIX	PACKING CODE	PACING CODE SUFFIX	DESCRIPTION	
RS1MHR3G	RS1M	Н	R3	G	AEC-Q101 qualified Green compound	

RATINGS AND CHARACTERISTICS CURVES

(T_A=25°C unless otherwise noted)







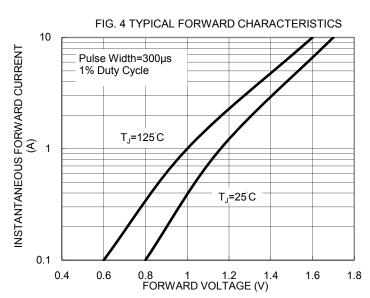




FIG. 5 TYPICAL JUNCTION CAPACITANCE

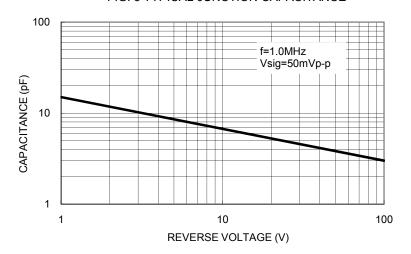
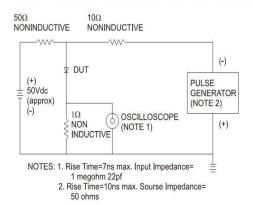
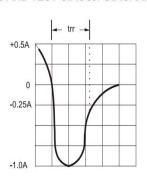
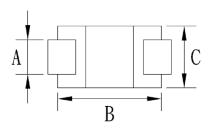


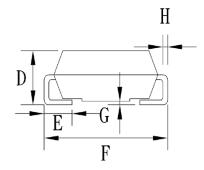
FIG.6- REVERSE RECOVERY TIME CHARACTERISTIC AND TEST CIRCUIT DIAGRAM





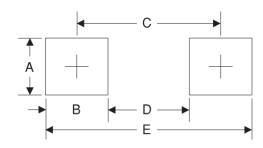
PACKAGE OUTLINE DIMENSIONS DO-214AC (SMA)





DIM.	Unit	(mm)	Unit (inch)		
DIIVI.	Min	Max	Min	Max	
Α	1.27	1.58	0.050	0.062	
В	4.06	4.60	0.160	0.181	
С	2.29	2.83	0.090	0.111	
D	1.99	2.50	0.078	0.098	
Е	0.90	1.41	0.035	0.056	
F	4.95	5.33	0.195	0.210	
G	0.10	0.20	0.004	0.008	
Н	0.15	0.31	0.006	0.012	

SUGGESTED PAD LAYOUT



Symbol	Unit (mm)	Unit (inch)
Α	1.68	0.066
В	1.52	0.060
С	3.93	0.155
D	2.41	0.095
E	5.45	0.215

MARKING DIAGRAM



P/N = Specific Device Code
G = Green Compound
YW = Date Code
F = Factory Code

Document Number: DS_D1411069



Notice

Specifications of the products displayed herein are subject to change without notice. TSC or anyone on its behalf, assumes no responsibility or liability for any errors or inaccuracies.

Information contained herein is intended to provide a product description only. No license, express or implied, to any intellectual property rights is granted by this document. Except as provided in TSC's terms and conditions of sale for such products, TSC assumes no liability whatsoever, and disclaims any express or implied warranty, relating to sale and/or use of TSC products including liability or warranties relating to fitness for a particular purpose, merchantability, or infringement of any patent, copyright, or other intellectual property right.

The products shown herein are not designed for use in medical, life-saving, or life-sustaining applications. Customers using or selling these products for use in such applications do so at their own risk and agree to fully indemnify TSC for any damages resulting from such improper use or sale.

Document Number: DS_D1411069 Version: K15

X-ON Electronics

Largest Supplier of Electrical and Electronic Components

Click to view similar products for Rectifiers category:

Click to view products by Taiwan Semiconductor manufacturer:

Other Similar products are found below:

D91A DA24F4100L DD89N1600K-A DD89N16K-K RL252-TP DSEI2X30-06C 1N4005-TR BAV199-TP UFS120Je3/TR13

JANS1N6640US DD89N16K DD89N16K-A 481235F 067907F MS306 ND104N08K SPA2003-B-D-A01 US2JFL-TP UFS105Je3/TR13

A1N5404G-G ACGRA4007-HF ACGRB207-HF RF301B2STL RF501B2STL UES1302 BAV199E6433HTMA1 ACGRC307-HF

ACEFC304-HF JANTXV1N5660A UES1106 GS2K-LTP D126A45C D251N08B SCHJ22.5K SM100 SCPA2 SDHD5K STTH20P035FP

VS-8EWS12S-M3 VS-12FL100S10 ACGRA4001-HF MUR420GP-TP 1N5404GP-E3/54 ND89N08K D1821SH45T PR D1251S45T

JANTX1N3890 SKN20/16 SKN70/16 1N3660R