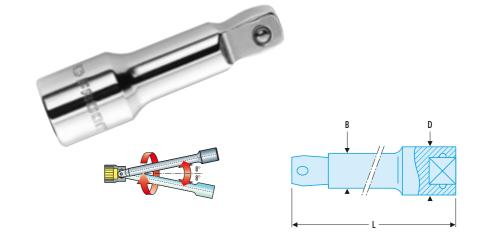
# Standard **□** 1/2" range

#### S 1/2" drive wobble extensions

- Square drive rounded profile gives 8° working angle.
- Useful where access is restricted.

<b>3</b> 0	"	D mm	B mm	L mm	∆∏∆ g
<b>S.208S</b>	1/2	23	16,5	75	130
S.210S	1/2	23	16,5	130	225
S.215S	1/2	23	16,5	250	420



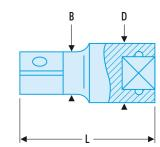
### S 1/2" drive extensions

▶ Performance : to ISO 3316, DIN 3123, NF ISO 3316.

• Chrome finish.

<b>=</b> 0	"	D mm	B mm	L mm	ΔΏ g
S.206	1/2	23	16,5	52,5	90
<b>S.208</b>	1/2	23	16,5	75,0	130
S.210	1/2	23	16,5	130,0	225
S.215	1/2	23	16,5	250,0	420
S.217	1/2	23	16,5	500,0	840





## 1/2" universal joint

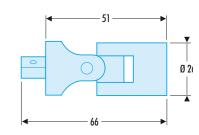
#### **S.240A**

▶ Performance : to ISO 3316, DIN 3123, NF ISO 3316.

- Spring-stiffened joint.
- Stays in position when reaching for fasteners.
- Significant time savings.

△□ : 150 g.





## 1/2" to 3/8" coupler

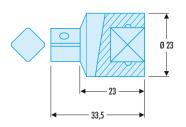
#### **S.230**

▶ Performance : to ISO 3316, DIN 3123, NF ISO 3316.

- 1/2" female to 3/8" male square drive.
- For adapting sockets and accessories 🛮 3/8".
- Max. torque 212 N.m.

△□ : 55 g.



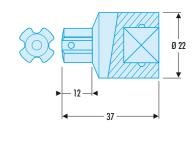


## 1/2" to CDX® coupler

#### **S.231**

• 1/2" female to CDX® male square drive.  $\Delta \Delta$ : 65 g.







## **X-ON Electronics**

Largest Supplier of Electrical and Electronic Components

Click to view similar products for facom manufacturer:

Other Similar products are found below:

92A.5,5 ARB.5.5X40 ANXR10X75 AEF.J6 AEF.J1 EH.107 256.2.5 MT.J3 986058 75.10 84E.J1 455B 440.19 44.6X7 440.21 R.306-25D R.217 R.5 J.13LA 431.LE 425.E R.216 601 AEF.1,5X35 AEX.9X75 AEX.7X35 EH.103 EH.102 251A.2.5 HB.2B 75.7 440.20 435.E 432.LMT 44.12X13 440.5H 440.22 R.304DA 427.MT 251A.3 AEF.1,8X35 440.30 440.18 440.8 R.4 J.19LA 44.JE8 417.PE 416.PE S.208