

## **SIGNAL LAMPS**

Signal lamps with integrated LED	3 - 3
Signal lamp with integrated LED - 5 mm, solder terminals	3 - 5
Signal lamp with integrated LED - 7 mm, solder terminals	3 - 9
Signal lamp with integrated LED - 9.1 mm, solder terminals	3 - 11
Signal lamp with integrated LED - 10 mm, quick-connect terminal	3 - 13
Signal lamp with integrated LED - 11.1 mm, solder terminals	3 - 16
Signal lamp with integrated LED - 16.2 mm, quick-connect terminal	3 - 18
Signal lamp with integrated LED - 16.2 mm, screw terminals	3 - 20
Signal lamp with integrated LED - 18,2 mm, quick-connect terminal	3 - 23
Signal lamp with integrated LED - 22.3 mm, screw terminals	3 - 25
Signal lamp with integrated LED - 30.5 mm, quick connector	3 - 27
Signal lamps with integrated lamp	3 - 31
Signal lamp with integrated neon lamp - 7 mm, solder terminals	3 - 33
Signal lamp with integrated neon lamp - 10 mm, quick-connect terminal	3 - 35
Signal lamp with integrated neon lamp - 10 mm, quick-connect terminal	3 - 37
Signal lamp with integrated peop lamp - 1/1 mm, quick-connect terminal	3 - 40

## SIGNAL LAMPS

### Signal Lamps with integral lamps/LED

The soldered lamps/LED without base cannot be replaced.

### Signal Lamps with lamp socket

An integral lamp socket allows replacement of lamps/LED of the appropriate type.

### Filament operating life

Operating life specifications refer to AC voltage operation. If operated with DC voltage, these values are reduced by 40%.

### **Color and lenses**

transparent = clear, grooved on inner surface for better

light diffusion

opaque = translucent

but not clear

### Standard mounting dimensions

We recommend use of mounting hole diameters 16, 22 and 30 mm, as these comply with international standard recommendations and DIN standards.

### Limit values

The voltage specified as the limit value is the standard insulating voltage for the signal lamps. The permitted ambient temperatures are always specified in conjunction with the maximum power of the lamps used, and the signal lamp should be located outside of the space subject to increased temperature.

### **Neon lamps**

Neon lamps may glow on a short time after having been switched off, for example in combination with long wires.

To avoid this, a parallel resistor with 1,2 M $\Omega$  1/4 W, can be used.





## Signal lamps

with integrated LED

Signal lamps with integral LED.

The mm specification in the product name indicates the appropriate mounting hole diameter of the signal lamps.

• All products are RoHS compliant.

Content	
Signal lamps with integrated LED 5 mm	3 - 5
Signal lamp with integrated LED 5 mm, protruding LED	3 - 6
Signal lamp with integrated LED 5 mm, round protruding lens	3 - 6
Signal lamp with integrated LED 5 mm, round flush lens	3 - 7
Signal lamp with integrated LED 5 mm, triangular flush lens	3 - 7
Signal lamps with integrated LED 7.0 mm	3 - 9
Signal lamp with integrated LED 7.0 mm, round protruding lens	3 - 10
Signal lamps with integrated LED 9.1 mm	3 - 11
Signal lamp with integrated LED 9.1 mm, round flat lens	3 - 12
Signal lamp with integrated LED 9.1 mm, round protruding lens	3 - 12
Signal lamps with integrated LED 10 mm	3 - 13
Signal lamp with integrated LED 10 mm, protruding LED	3 - 14
Signal lamp with integrated LED 10 mm, round flat lens	3 - 15
Signal lamps with integrated LED 11.1 mm	3 - 16
Signal lamp with integrated LED 11.1 mm, round flat lens	3 - 17
Signal lamps with integrated LED 16.2 mm, quick-connect terminal	3 - 18
Signal lamp with integrated LED 16.2 mm, lens round protruding	3 - 19
Signal lamp with integrated LED 16.2 mm, lens round	3 - 19
Signal lamps with integrated LED 16.2 mm, screw terminals	3 - 20
Signal lamp with integrated LED 16.2 mm, lens round protruding	3 - 21
Signal lamp with integrated LED 16.2 mm, round lens	3 - 21
Signal lamp with integrated LED 16.2 mm, lens round high	3 - 22
Signal lamps with integrated LED 18,2 mm	3 - 23
Signal lamp with integrated LED 18,2 mm, lens round protruding, ring chrome	3 - 24
Signal lamps with integrated LED 22,3 mm	3 - 25
Signal lamp with integrated LED 22.3 mm, lens round	3 - 26
Signal lamp with integrated LED 22.3 mm, lens round flat	3 - 26
Signal lamps with integrated LED 30.5 mm	3 - 27
Signal lamp with integrated LED 30.5 mm, lens round	3 - 28
Signal lamp with integrated LED 30.5 mm, lens round flat	3 - 29

3 - 30

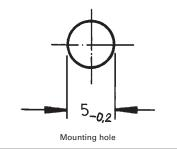
Signal lamp with integrated LED 30.5 mm, lens round high

## **SIGNAL LAMPS WITH INTEGRATED**

#### **Technical Data**

$\rightarrow$	General information	
	Form of lens	see order block
	Color of lens	see order block
	Diameter of collar	see order block
<b>→</b>	Dimensions	
	Length of collar	see order block
	Overall height	see order block
	Mounting depth	see order block
	Mounting hole	5 mm
<b>→</b>	Mechanical design	
	Mounting	pressing into hole
	Terminals	solder terminals
	Lamp socket	no
	Lamp	see order block
<b>→</b>	Electrical characteristics	
	Operating voltage U <sub>B</sub>	see order block
	Integrated currency resistor	see order block
	Forward voltage U <sub>F</sub> at 25 °C	at 10 mA forward current 2.2 V
	Reverse voltage U <sub>R</sub> at 25 °C	3 V
	Forward current, I <sub>F</sub> at 25 °C	see order block
	Reverse current I <sub>R</sub> at 25 °C	100 μA
	Power dissipation P <sub>tot</sub> at 25 °C	max. 120 mW
<b>→</b>	Other specifications	
	Degree of protection from front side	IP40 (DIN EN 60529)
	Weight	0.35 g
	ROHS compliant	yes





Operating voltage U<sub>B</sub>: DC voltage from 5 to 28 V

A suitable series resistor is installed in the unit; versions without series resistor must be fitted with an external one.

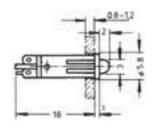
External resistor:  $R_{V}=(U_B - U_F):I_F$ 

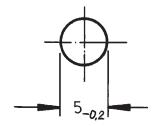
Recommended ratings of external resistors:

- for 5 7 V = 330  $\Omega$  0.25 W
- for 12 16 V = 1.1  $k\Omega$  0.25 W
- for 24 28 V = 2.4  $k\Omega$  0.5 W

## Signal lamp with integrated LED 5 mm, protruding LED

Technical data see page 3 - 5





Mounting hole

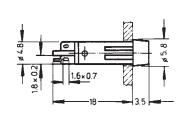
<b>→</b>	Color of lens	Lamp	Integrated currency resistor	Operating voltage U <sub>B</sub>	Forward current, I <sub>F</sub> at 25 °C	Order no.
	transparent red	LED red	yes	24 - 28 V	8 - 12 mA	1.69.508.804/0000
	transparent yellow	LED yellow	yes	24 - 28 V	8 - 12 mA	1.69.508.816/0000
	transparent green	LED green	yes	24 - 28 V	8 - 12 mA	1.69.508.810/0000

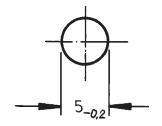
Long terminal is anode.



## **Signal lamp with integrated LED 5 mm, round protruding lens**

Technical data see page 3 - 5





Mounting hole

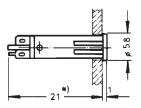
<b>→</b>	Color of lens	Lamp	Integrated currency resistor	Operating voltage U <sub>B</sub>	Forward current, I <sub>F</sub> at 25 °C	Order no.
	transparent red	LED red	yes	24 - 28 V	8 - 12 mA	1.69.508.834/1301
	transparent red	LED super bright red	yes	24 - 28 V	8 - 12 mA	1.69.508.835/1300
	transparent yellow	LED yellow	yes	24 - 28 V	8 - 12 mA	1.69.508.846/1402
	transparent yellow	LED super bright yellow	yes	24 - 28 V	8 - 12 mA	1.69.508.847/1400
	transparent green	LED green	yes	24 - 28 V	8 - 12 mA	1.69.508.840/1503

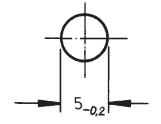
Long terminal is anode.

integr.

## Signal lamp with integrated LED 5 mm, round flush lens

Technical data see page 3 - 5







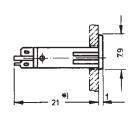
Mounting	hole

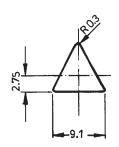
Color of lens	Lamp	Integrated currency resistor	Operating voltage U <sub>B</sub>	Forward current, I <sub>F</sub> at 25 °C	Order no.
transparent red	LED red	yes	24 - 28 V	8 - 12 mA	1.69.508.864/1301
transparent red	LED super bright red	yes	24 - 28 V	8 - 12 mA	1.69.508.865/1300
transparent yellow	LED yellow	yes	24 - 28 V	8 - 12 mA	1.69.508.876/1402
transparent yellow	LED super bright yellow	yes	24 - 28 V	8 - 12 mA	1.69.508.877/1400
transparent green	LED green	yes	24 - 28 V	8 - 12 mA	1.69.508.870/1503

Long terminal is anode.

## Signal lamp with integrated LED 5 mm, triangular flush lens

Technical data see page 3 - 5







Color of lens	Lamp	Integrated currency resistor	Operating voltage U <sub>B</sub>	Forward current, I <sub>F</sub> at 25 °C	Order no.
transparent red	LED red	yes	24 - 28 V	8 - 12 mA	1.69.508.934/1301
transparent red	LED super bright red	yes	24 - 28 V	8 - 12 mA	1.69.508.935/1300
transparent yellow	LED yellow	yes	24 - 28 V	8 - 12 mA	1.69.508.946/1402
transparent yellow	LED super bright yellow	yes	24 - 28 V	8 - 12 mA	1.69.508.947/1400
transparent green	LED green	yes	24 - 28 V	8 - 12 mA	1.69.508.940/1503

<sup>\*</sup> Without series resistor, mounting depth = 18 mm

-Table (continued) -

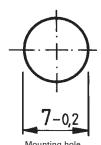
Signal lamps with integrated LED - 5 mm, triangular flush lens

Long terminal is anode.

\* Without series resistor, mounting depth = 18 mm

2

integr.



## **WITH INTEGRATED**

**SIGNAL LAMPS** 

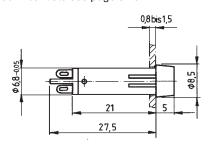
### **Technical Data**

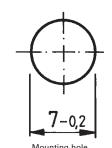
→ G	eneral information	
_	orm of lens	round protruding
	olor of lens	see order block
	iameter of collar	8.5 mm
→ Di	imensions	
	verall height	5 mm
	lounting depth	27.5 mm
	lounting hole	7.0 mm
→ M	lechanical design	
	lounting	pressing into hole
Te	erminals	solder terminals
La	amp socket	no
La	amp	see order block
→ EI	lectrical characteristics	
0	perating voltage U <sub>B</sub>	24 - 28 V
Fo	orward voltage U <sub>F</sub> at 25 °C	at 20 mA forward current 2.4 V
Re	everse current I <sub>R</sub> at 25 °C	3 V
Fo	orward current, I <sub>F</sub>	max. 20 mA
Re	everse current I <sub>R</sub> at 25 °C	100 μΑ
Po	ower dissipation P <sub>tot</sub> at 25 °C	max. 120 mW
Li	ght intensity	see order block
→ O	ther specifications	
	egree of protection from front side	IP40 (DIN EN 60529)
R	OHS compliant	yes
	EACH compliant	ves



## Signal lamp with integrated LED 7.0 mm, round protruding lens

Technical data see page 3 - 9





Color of lens	Lamp	Operating voltage U <sub>B</sub>	Forward current, I <sub>F</sub>	Light intensity	Order no.
transparent red	LED red	24 - 28 V	max. 20 mA	200 mcd	1.69.511.102/1300
transparent yellow	LED yellow	24 - 28 V	max. 20 mA	200 mcd	1.69.511.103/1400
transparent green	LED green	24 - 28 V	max. 20 mA	1000 mcd	1.69.511.104/1500
transparent blue	LED blue	24 - 28 V	max. 20 mA	300 mcd	1.69.511.105/1600
transparent colorless	LED white	24 - 28 V	max. 20 mA	400 mcd	1.69.511.101/1000

3

integr.

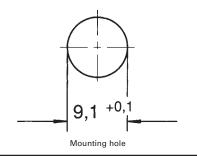
### integr. LED

## SIGNAL LAMPS WITH INTEGRATED LED 9.1 mm

### Technical Data

General information	
Form of lens	round protruding
Color of lens	see order block
Diameter of collar	11 mm
Dimensions	
Overall height	see order block
Mounting depth	30.5 mm
Mounting hole	9.1 mm
Mechanical design	
Mounting	ring nut
Terminals	solder terminals
Lamp socket	T 4.6
Lamp	LED
Electrical characteristics	
Operating voltage U <sub>B</sub>	24 - 28 V
Input current Icc type.	15 mA
Other specifications	
Degree of protection from front side	IP40 (DIN EN 60529)
Weight	2 g
ROHS compliant	yes
REACH compliant	yes
	Color of lens Diameter of collar  Dimensions Overall height Mounting depth Mounting hole  Mechanical design Mounting Terminals Lamp socket Lamp  Electrical characteristics Operating voltage U <sub>B</sub> Input current I <sub>CC</sub> type.  Other specifications Degree of protection from front side Weight ROHS compliant





Accessories Signal lamps with integrated LED - 9.1 mm

 → Description
 Photo
 Order no.
 Additional accessories see page

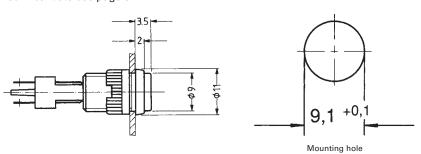
 Fixing spanner M 9, M 10
 5.58.002.025/0105
 5 - 25

### SIGNAL LAMPS



## **Signal lamp with integrated LED** 9.1 mm, round flat lens

Technical data see page 3 - 11



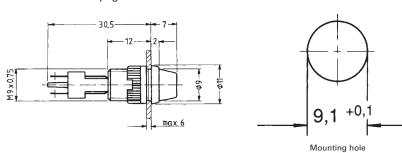
Lamp	Operating voltage U <sub>B</sub>	Order no.
LED	24 - 28 V	1.02.157.201/1300
LED	24 - 28 V	1.02.157.201/1400
LED	24 - 28 V	1.02.157.201/1500
LED	24 - 28 V	1.02.157.201/1000
	LED LED LED	LED 24 - 28 V  LED 24 - 28 V  LED 24 - 28 V

With integrated series resistor. Other voltages on request.



## **Signal lamp with integrated LED** 9.1 mm, round protruding lens

Technical data see page 3 - 11



<b>→</b>	Color of lens	Lamp	Operating voltage U <sub>B</sub>	Order no.
	translucent red	LED	24 - 28 V	1.02.157.211/1300
	translucent yellow	LED	24 - 28 V	1.02.157.211/1400
	translucent green	LED	24 - 28 V	1.02.157.211/1500
	translucent white	LED	24 - 28 V	1.02.157.211/1000

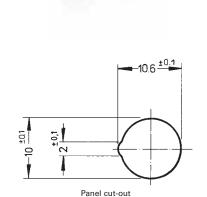
With integrated series resistor. Other voltages on request.

### integ LED

## SIGNAL LAMPS WITH INTEGRATED LED 10 mm

#### **Technical Data**

Form of lens	see order block
Color of lens	see order block
Diameter of collar	12.5 mm
Dimensions	
Overall height	see order block
Mounting depth	30.5 mm
Mounting hole	10 mm
Mechanical design	
Mounting	pressing into hole
Terminals	quick connector 2.8 x 0.8 mm
Lamp socket	no
Lamp	see order block
Electrical characteristics	
Operating voltage U <sub>B</sub>	see order block
Integrated currency resistor	see order block
Forward voltage U <sub>F</sub> at 25 °C	at 20 mA forward current 2.4 V
Reverse voltage U <sub>R</sub> at 25 °C	3 V
Forward current, I <sub>F</sub>	see order block
Reverse current I <sub>R</sub> at 25 °C	100 μΑ
Power dissipation P <sub>tot</sub> at 25 °C	max. 120 mW
Light intensity	see order block
Protecting diode	see order block
Other specifications	
Degree of protection from front side	IP40 (DIN EN 60529)
	2.44 q
Weight	
Weight ROHS compliant	yes



Operating voltage  $U_B$ : DC voltage from 6 to 28 V

A suitable series resistor is installed in the unit; versions without series resistor must be fitted with an external one. A version with an additional protective diode is available to protect the LED against any voltage peaks.

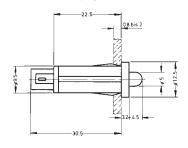
External resistor:  $R_{V}$ = ( $U_{B}$  -  $U_{F}$ ): $I_{F}$ 

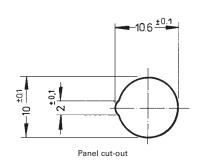
Recommended ratings of external resistors:

- for 6 7 V = 330  $\Omega$  0.25 W
- for 12 16 V = 680  $k\Omega$  0.5 W
- for 24 28 V = 1500 k $\Omega$  1 W

## Signal lamp with integrated LED 10 mm, protruding LED

Technical data see page 3 - 13





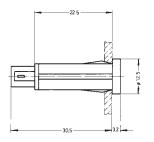
Color of lens	Operating voltage U <sub>B</sub>	Integrated currency resistor	Protecting diode	Forward current,	Light intensity	Order no.
red	24 - 28 V	yes	yes	15 - 20 mA	200 mcd	1.69.525.054/0000
red	24 - 28 V	yes	no	15 - 20 mA	200 mcd	1.69.525.004/0000
red	according to series resistor 6 - 28 V	no	yes	max. 20 mA	1000 mcd	1.69.525.051/0000
red	according to series resistor 6 - 28 V	no	no	max. 20 mA	200 mcd	1.69.525.001/0000
yellow	24 - 28 V	yes	yes	13 - 18.5 mA	200 mcd	1.69.525.064/0000
yellow	24 - 28 V	yes	no	13 - 18.5 mA	200 mcd	1.69.525.014/0000
yellow	according to series resistor 6 - 28 V	no	yes	max. 20 mA	200 mcd	1.69.525.061/0000
yellow	according to series resistor 6 - 28 V	no	no	max. 20 mA	200 mcd	1.69.525.011/0000
green	24 - 28 V	yes	yes	13 - 18.5 mA	1000 mcd	1.69.525.059/0000
green	24 - 28 V	yes	no	13 - 18.5 mA	1000 mcd	1.69.525.009/0000
green	according to series resistor 6 - 28 V	no	yes	max. 20 mA	1000 mcd	1.69.525.056/0000
green	according to series resistor 6 - 28 V	no	no	max. 20 mA	1000 mcd	1.69.525.006/0000

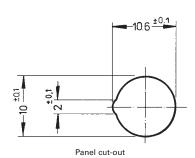
3

integr. LED

## Signal lamp with integrated LED 10 mm, round flat lens

Technical data see page 3 - 13

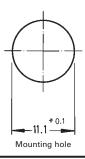




Color of lens	Operating voltage U <sub>B</sub>	Integrated currency resistor	Protecting diode	Forward current, I <sub>F</sub>	Light intensity	Order no.
red	24 - 28 V	yes	yes	15 - 20 mA	200 mcd	1.69.525.255/1300
red	24 - 28 V	yes	no	15 - 20 mA	200 mcd	1.69.525.205/1300
yellow	24 - 28 V	yes	yes	13 - 18.5 mA	200 mcd	1.69.525.265/1400
yellow	24 - 28 V	yes	no	13 - 18.5 mA	200 mcd	1.69.525.215/1400
green	24 - 28 V	yes	yes	13 - 18.5 mA	1000 mcd	1.69.525.260/1500
green	24 - 28 V	yes	no	13 - 18.5 mA	1000 mcd	1.69.525.210/1500
blue	24 - 28 V	yes	yes	-	300 mcd	1.69.525.266/1600
blue	24 - 28 V	yes	no	-	300 mcd	1.69.525.216/1600
white	24 - 28 V	yes	yes	-	400 mcd	1.69.525.271/1000
white	24 - 28 V	yes	no	-	400 mcd	1.69.525.221/1000

Other voltages on request.





## SIGNAL LAMPS WITH INTEGRATED LED

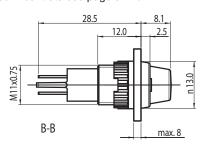
### **Technical Data**

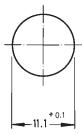
$\rightarrow$	General information	
	Form of lens	round protruding
	Color of lens	see order block
	Diameter of collar	13 mm
$\rightarrow$	Dimensions	
	Overall height	see order block
	Mounting depth	30.5 mm
	Mounting hole	11.1 mm
$\rightarrow$	Mechanical design	
	Mounting	ring nut
	Terminals	solder terminals
	Lamp socket	-
	Lamp	LED
$\rightarrow$	Electrical characteristics	
	Operating voltage U <sub>B</sub>	24 - 28 V
	Input current Icc type.	14 mA
$\rightarrow$	Other specifications	
	Degree of protection from front side	IP40 (DIN EN 60529)
	Weight	3 g
	ROHS compliant	yes
	REACH compliant	yes

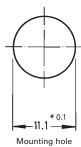
Accessories Signal lamps with integrated LED - 11.1 mm							
Description	Photo	Order no.	Additional acces sories see page				
Fixing spanner M 11, M 13		5.58.002.026/0105	5 - 25				

## Signal lamp with integrated LED 11.1 mm, round flat lens

Technical data see page 3 - 16





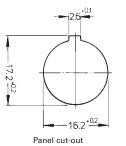


<b>→</b>	Color of lens	Lamp	Operating voltage U <sub>B</sub>	Order no.
	translucent red	LED	24 - 28 V	1.66.003.081/1300
	translucent yellow	LED	24 - 28 V	1.66.003.081/1400
	translucent green	LED	24 - 28 V	1.66.003.081/1500
	translucent blue	LED	24 - 28 V	1.66.003.081/1600
	translucent white	LED	24 - 28 V	1.66.003.081/1000

With integrated series resistor. Other voltages on request.

**Technical Data** 





## SIGNAL LAMPS WITH INTEGRATED LED 16.2 mm, quickconnect terminal

→	General information				
	Form of lens	round protruding			
	Color of lens	see order block			
	Diameter of collar	20 mm			
<b>→</b>	Dimensions				
	Overall height	see order block			
	Mounting depth	45.8 mm			
	Mounting hole	16.2 mm			
<b>→</b>	Mechanical design				
	Mounting	ring nut			
	Terminals	quick connector for 6.3 x 0.8 mm or			
	reminais	2x 2.8 x 0.8 mm			
	Lamp socket	-			
	Lamp	LED			
<b>→</b>	Electrical characteristics				
	Operating voltage U <sub>B</sub>	24 - 28 V			
	Input current lcc type.	20 mA			
<b>→</b>	Other specifications				

IP40 (DIN EN 60529)

12 g

yes

yes

Accessories Signal lamps with integrated LED - 16.2 mm, quick-connect terminal					
→	Description	Photo	Order no.	Additional accessories see page	
	Fixing spanner M 15, M 16		5.58.002.019/0105	5 - 25	

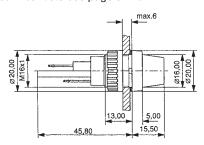
Degree of protection from front side

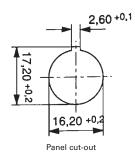
ROHS compliant

**REACH** compliant

## **Signal lamp with integrated LED 16.2 mm, lens round protruding**

Technical data see page 3 - 18





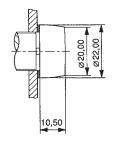


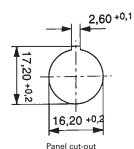
Color of lens	Lamp	Operating voltage U <sub>B</sub>	Order no.
translucent red	LED	24 - 28 V	1.63.004.011/1300
translucent yellow	LED	24 - 28 V	1.63.004.011/1400
translucent green	LED	24 - 28 V	1.63.004.011/1500
translucent blue	LED	24 - 28 V	1.63.004.011/1600
translucent white	LED	24 - 28 V	1.63.004.011/1000
translucent blue	LED	24 - 28 V	1.63.004.011/1

With integrated series resistor. Other voltages on request.

## Signal lamp with integrated LED 16.2 mm, lens round

Technical data see page 3 - 18







<b>→</b>	Color of lens	Lamp	Operating voltage U <sub>B</sub>	Order no.
	translucent red	LED	24 - 28 V	1.63.004.020/1300
	translucent yellow	LED	24 - 28 V	1.63.004.020/1400
	translucent green	LED	24 - 28 V	1.63.004.020/1500
	translucent blue	LED	24 - 28 V	1.63.004.020/1600
	translucent white	LED	24 - 28 V	1.63.004.020/1000

With integrated series resistor. Other voltages on request.



## SIGNAL LAMPS WITH INTEGRATED LED 16.2 mm, screw terminals

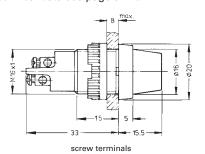
### **Technical Data**

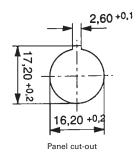
General information	
Form of lens	round protruding
Color of lens	see order block
Diameter of collar	20 mm
Dimensions	
Overall height	see order block
Mounting depth	see order block
Mounting hole	16.2 mm
Mechanical design	
Mounting	ring nut
Terminals	screw terminals
Lamp socket	-
Lamp	LED
Electrical characteristics	
Operating voltage U <sub>B</sub>	24 - 28 V
Input current Icc type.	20 mA
Other specifications	
Degree of protection from front side	IP40 (DIN EN 60529)
Weight	12 g
ROHS compliant	yes
REACH compliant	yes
	Form of lens Color of lens Diameter of collar  Dimensions Overall height Mounting depth Mounting hole  Mechanical design Mounting Terminals Lamp socket Lamp  Electrical characteristics Operating voltage UB Input current Icc type.  Other specifications Degree of protection from front side Weight ROHS compliant

A	cessories Signal lamps with integrated LED - 16.2 n	nm, screw terminals	
→	Description	Photo Order no.	Additional accessories see page
	Fixing spanner M 15, M 16	5.58.002.019/0105	5 - 25

## **Signal lamp with integrated LED 16.2 mm, lens round protruding**

Technical data see page 3 - 20





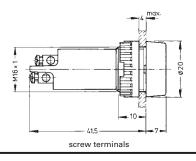


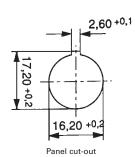
Color of lens	Lamp	Operating voltage U <sub>B</sub>	Order no.
translucent red	LED	24 - 28 V	1.60.502.162/1300
translucent yellow	LED	24 - 28 V	1.60.502.162/1400
translucent green	LED	24 - 28 V	1.60.502.162/1500
translucent blue	LED	24 - 28 V	1.60.502.162/1600
translucent white	LED	24 - 28 V	1.60.502.162/1000

With integrated series resistor. Other voltages on request.

## **Signal lamp with integrated LED 16.2 mm, round lens**

Technical data see page 3 - 20





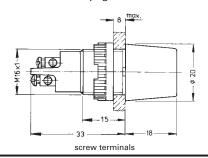


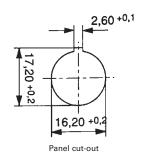
→	Color of lens	Lamp	Operating voltage U <sub>B</sub>	Order no.
	translucent red	LED	24 - 28 V	1.60.502.152/1300
	translucent yellow	LED	24 - 28 V	1.60.502.152/1400
	translucent green	LED	24 - 28 V	1.60.502.152/1500
	translucent blue	LED	24 - 28 V	1.60.502.152/1600
	translucent white	LED	24 - 28 V	1.60.502.152/1000

With integrated series resistor. Other voltages on request.

## Signal lamp with integrated LED 16.2 mm, lens round high

Technical data see page 3 - 20





Color of lens	Lamp	Operating voltage U <sub>B</sub>	Order no.
translucent red	LED	24 - 28 V	1.60.502.151/1300
translucent yellow	LED	24 - 28 V	1.60.502.151/1400
translucent green	LED	24 - 28 V	1.60.502.151/1500
translucent blue	LED	24 - 28 V	1.60.502.151/1600
translucent white	LED	24 - 28 V	1.60.502.151/1000

With integrated series resistor. Other voltages on request.

integr. LED

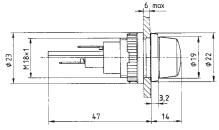
#### integ LED

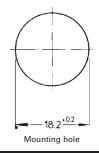
## SIGNAL LAMPS WITH INTEGRATED LED 18 2 mm

### **Technical Data**

Form of lens	round protruding
Color of lens	see order block
Diameter of collar	22 mm
Dimensions	
Overall height	14 mm
Mounting depth	47 mm
Mounting hole	18.2 mm
Mechanical design	
Mounting	ring nut
Terminals	solder terminals
Lamp socket	-
Lamp	LED
Electrical characteristics	
Operating voltage U <sub>B</sub>	24 - 28 V
Input current Icc type.	20 mA
Other specifications	
Degree of protection from front side	IP40 (DIN EN 60529)
Weight	15 g
ROHS compliant	yes
REACH compliant	yes







### **Approvals**



VDE 0710, T120°

### Accessories Signal lamps with integrated LED - 18,2 mm

→ Description	Photo	Order no.	Additional acces- sories see page
	-		

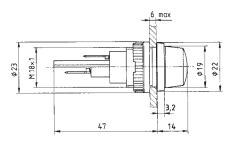
Protective sleeve for terminals made of Buna N (NBR)

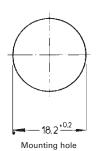


5.52.011.027/0100

## Signal lamp with integrated LED 18,2 mm, lens round protruding, ring chrome

Technical data see page 3 - 23





Lamp	Operating voltage U <sub>B</sub>	Order no.
LED	24 - 28 V	1.63.018.011/1300
LED	24 - 28 V	1.63.018.011/1400
LED	24 - 28 V	1.63.018.011/1500
LED	24 - 28 V	1.63.018.011/1600
LED	24 - 28 V	1.63.018.011/1000
	LED LED LED LED	LED 24 - 28 V  LED 24 - 28 V  LED 24 - 28 V  LED 24 - 28 V

With integrated series resistor. Other voltages on request.

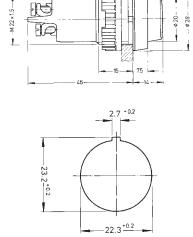
integr.

### integr. LED

## SIGNAL LAMPS WITH INTEGRATED LED 22,3 mm

Te	chnical Data	
<b>→</b>	General information	
	Form of lens	round
	Color of lens	see order block
	Diameter of collar	28 mm
<b>→</b>	Dimensions	
	Overall height	14 mm
	Mounting depth	46 mm
	Mounting hole	22.3 mm
<b>→</b>	Mechanical design	
	Mounting	ring nut
	Terminals	screw terminals brass nickel-plated
	Lamp socket	-
	Lamp	LED
<b>→</b>	Electrical characteristics	
	Operating voltage U <sub>B</sub>	24 - 28 V
	Input current Icc type.	16 mA
<b>→</b>	Other specifications	
	Degree of protection from front side	IP40 (DIN EN 60529)
	Weight	24 g
	ROHS compliant	yes
	REACH compliant	yes





Panel cut-out

### **Approvals**



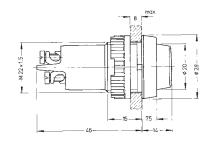
VDE 85°

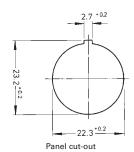
•	Description	Photo	Order no.	Additional accessories see page
	Sealing ring for IP65	0	5.30.075.010/0100	5 - 30
	Protection against contact to VBG 4	1	5.50.240.063/0209	5 - 31
	Protective sleeve for terminals made of Buna N (NBR)	-	5.52.011.029/0100	-
	Fixing spanner M 20, M 22, for ring nut		5.58.002.018/0105	5 - 25



## Signal lamp with integrated LED 22.3 mm, lens round

Technical data see page 3 - 25





Color of lens	Lamp	Operating voltage U <sub>B</sub>	Order no.
translucent red	LED	24 - 28 V	1.61.012.015/1300
translucent yellow	LED	24 - 28 V	1.61.012.015/1400
translucent green	LED	24 - 28 V	1.61.012.015/1500
translucent white	LED	24 - 28 V	1.61.012.015/1000

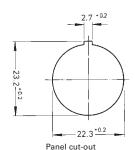
With integrated series resistor. Other voltages on request.



## Signal lamp with integrated LED 22.3 mm, lens round flat

Technical data see page 3 - 25





<b>→</b>	Color of lens	Lamp	Operating voltage U <sub>B</sub>	Order no.
	translucent red	LED	24 - 28 V	1.61.012.062/1300
	translucent yellow	LED	24 - 28 V	1.61.012.062/1400
	translucent green	LED	24 - 28 V	1.61.012.062/1500
	translucent white	LED	24 - 28 V	1.61.012.062/1000

With integrated series resistor. Other voltages on request.

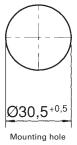
### integr LED

## SIGNAL LAMPS WITH INTEGRATED LED 30 5 mm

### **Technical Data**

General information	
Form of lens	round
Color of lens	see order block
Diameter of collar	36 mm
Dimensions	
Overall height	see order block
Mounting depth	58 mm
Mounting hole	30,5 <sup>+0.5</sup> mm
Mechanical design	
Mounting	ring nut
Terminals	quick connector for 2 x 2.8 x 0.8 mm
Lamp socket	-
Lamp	LED
Electrical characteristics	
Operating voltage U <sub>B</sub>	see order block
Input current Icc type.	see order block
Other specifications	
Degree of protection from front side	see order block
Weight	38 g
ROHS compliant	yes
REACH compliant	yes





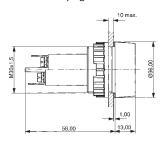
Accessories Signal lamps with integrated LED - 30.5 mm

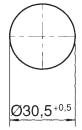
→ DescriptionPhotoOrder no.Additional accessories see pageFixing spanner M 25, M 305.58.002.020/01055 - 25



## Signal lamp with integrated LED 30.5 mm, lens round

Technical data see page 3 - 27





with lens round

Mounting hole

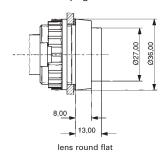
Color of lens	Operating voltage U <sub>B</sub>	Input current I <sub>CC</sub> type.	Order no.	
translucent red	24-28 V	16 mA	1.63.521.002/1300	
translucent red	130 V	6 mA	1.63.521.003/1300	
translucent red	230 V	5 mA	1.63.521.024/1300	
translucent yellow	24-28 V	16 mA	1.63.521.002/1400	
translucent yellow	130 V	6 mA	1.63.521.003/1400	
translucent yellow	230 V	5 mA	1.63.521.024/1400	
translucent green	24-28 V	16 mA	1.63.521.002/1500	
translucent green	130 V	6 mA	1.63.521.003/1500	
translucent green	230 V	5 mA	1.63.521.024/1500	
translucent white	24-28 V	16 mA	1.63.521.002/1000	
translucent white	130 V	6 mA	1.63.521.003/1000	
translucent white	230 V	5 mA	1.63.521.024/1000	

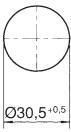
With integrated series resistor.

### integr. LED

## Signal lamp with integrated LED 30.5 mm, lens round flat

Technical data see page 3 - 27







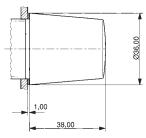
Color of lens	Operating voltage U <sub>B</sub>	Input current Icc type.	Order no.	
translucent red	24-28 V	16 mA	1.63.521.005/1300	
translucent red	130 V	6 mA	1.63.521.006/1300	
translucent red	230 V	5 mA	1.63.521.007/1300	
translucent yellow	24-28 V	16 mA	1.63.521.005/1400	
translucent yellow	130 V	6 mA	1.63.521.006/1400	
translucent yellow	230 V	5 mA	1.63.521.007/1400	
translucent green	24-28 V	16 mA	1.63.521.005/1500	
translucent green	130 V	6 mA	1.63.521.006/1500	
translucent green	230 V	5 mA	1.63.521.007/1500	
translucent white	24-28 V	16 mA	1.63.521.005/1000	
translucent white	130 V	6 mA	1.63.521.006/1000	
translucent white	230 V	5 mA	1.63.521.007/1000	

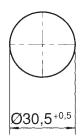
With integrated series resistor.



## Signal lamp with integrated LED 30.5 mm, lens round high

Technical data see page 3 - 27





lens round high

M	ounting	ho	le

Color of lens	Operating voltage U <sub>B</sub>	Input current I <sub>CC</sub> type.	Order no.	
translucent red	24-28 V	16 mA	1.63.521.012/1300	
translucent red	130 V	6 mA	1.63.521.013/1300	
translucent red	230 V	5 mA	1.63.521.014/1300	
translucent yellow	24-28 V	16 mA	1.63.521.012/1400	
translucent yellow	130 V	6 mA	1.63.521.013/1400	
translucent yellow	230 V	5 mA	1.63.521.014/1400	
translucent green	24-28 V	16 mA	1.63.521.012/1500	
translucent green	130 V	6 mA	1.63.521.013/1500	
translucent green	230 V	5 mA	1.63.521.014/1500	
translucent white	24-28 V	16 mA	1.63.521.012/1000	
translucent white	130 V	6 mA	1.63.521.013/1000	
translucent white	230 V	5 mA	1.63.521.014/1000	

With integrated series resistor.





with integrated lamp

Signal lamps with integral neon lamp or neon glow lamp.

The mm specification in the product name indicates the appropriate mounting hole diameter of the signal lamps.

• All products are RoHS compliant.



Content	
Signal lamps with integrated neon lamp 7 mm	3 - 33
Signal lamp with integrated filament/neon lamp 7 mm, solder terminals	3 - 33
Signal lamps with integrated neon lamp 10 mm	3 - 35
Signal lamp with integrated neon lamp 10 mm, round lens	3 - 35
Signal lamps with integrated neon lamp 10 mm	3 - 37
Signal lamp with integrated neon lamp 10 mm, round lens	3 - 38
Signal lamp with integrated neon lamp 10 mm, square lens	3 - 38
Signal lamp with integrated neon lamp 10 mm, lens in arrow shape	3 - 39
Signal lamps with integrated neon lamp 14 mm	3 - 40
Signal lamp with integrated neon lamp 14 mm, round lens, 230 V	3 - 40

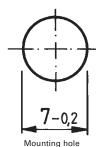
integr. Lamp

## SIGNAL LAMPS WITH INTEGRATED NEON LAMP 7 mm

#### **Technical Data**

$\rightarrow$	General information	
	Form of lens	round
	Color of lens	see order block
	Diameter of collar	8.5
	Dimensions	
$\rightarrow$		
	Overall height	5 mm
	Mounting depth	see order block
	Mounting hole	7 mm
<b>→</b>	Machanical design	
7	Mechanical design	
	Mounting	pressing into hole
	Terminals	see order block
	Lamp socket	no
	Lamp	see order block
<b>→</b>	Electrical characteristics	
•		
	Voltage limit max.	see order block
<b>→</b>	Other specifications	
	Operating life	see order block
	Degree of protection from front side	IP40 (DIN EN 60529)
	Weight	0.87 g
	ROHS compliant	yes
	REACH compliant	yes





### **Approvals**

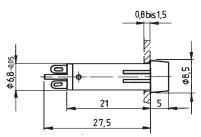


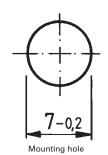
VDE T85° (only version with

### integr. Lamp

## Signal lamp with integrated filament/neon lamp 7 mm, solder terminals

Technical data see page 3 - 33







integr. Lamp

### -Table (continued) -

Signal lamps with integrated filament/neon lamp - 7 mm, solder terminals

<b>&gt;</b>	Color of lens	Lamp	Voltage limit max.	Terminals	Order no.
	transparent red	neon lamp	230 V	solder terminals	1.69.511.059/1301
	transparent yellow	neon lamp	230 V	solder terminals	1.69.511.059/1402
	transparent colorless	neon lamp	230 V	solder terminals	1.69.511.059/1002

Other voltages on request.

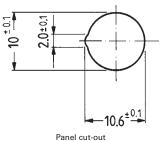
### integr. Lamp

## SIGNAL LAMPS WITH INTEGRATED NEON LAMP 10 mm

#### **Technical Data**

→	General information	
	Form of lens	see order block
	Color of lens	see order block
	Diameter of collar	see order block
<b>→</b>	Dimensions	
	Length of collar	see order block
	Width of collar	see order block
	Overall height	1.2 mm
	Mounting depth	32 mm
	Mounting hole	10 mm
<b>→</b>	Mechanical design	
	Mounting	pressing into hole
	Terminals	quick connector 2.8 x 0.8 mm
	Lamp socket	no
	Lamp	see order block
<b>→</b>	Electrical characteristics	
	Voltage limit max.	see order block
<b>→</b>	Other specifications	
	Degree of protection from front side	IP40 (DIN EN 60529)
	Weight	2.5 g
	ROHS compliant	ves
	REACH compliant	yes
	·	





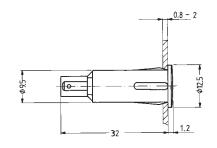
### **Approvals**

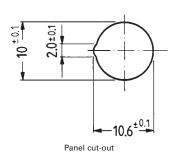


VDE T85° (only version with neon lamp)

## Signal lamp with integrated neon lamp 10 mm, round lens

Technical data see page 3 - 35







integr. Lamp

### -Table (continued) -

Signal lamps with integrated neon lamp - 10 mm, round lens

Color of lens	Lamp	Voltage limit max.	Order no.
transparent red	neon lamp	230 V	1.69.527.104/1301
transparent yellow	neon lamp	230 V	1.69.527.104/1402
transparent colorless	neon lamp	230 V	1.69.527.104/1002

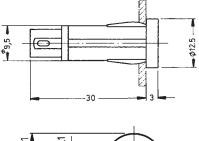
### integr.

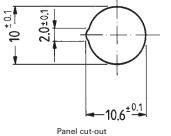
## **SIGNAL LAMPS WITH INTEGRATED NEON LAMP**

### **Technical Data**

<b>→</b>	General information				
	Form of lens	see order block			
	Color of lens	see order block			
	Diameter of collar	see order block			
<b>→</b>	Dimensions				
	Length of collar	see order block			
	Width of collar	see order block			
	Overall height	3 mm			
	Mounting depth	30 mm			
	Mounting hole	10 mm			
<b>→</b>	Mechanical design				
	Mounting	pressing into hole			
	Terminals	see order block			
	Lamp socket	no			
	Lamp	see order block			
<b>→</b>	Electrical characteristics				
	Voltage limit max.	see order block			
<b>→</b>	Other specifications				
	Degree of protection from front side	IP40 (DIN EN 60529)			
	Weight	2.5 g			
	ROHS compliant	yes			
	REACH compliant	yes			







### **Approvals**

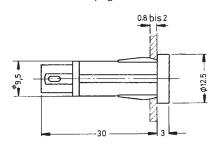


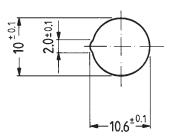
VDE 0710 (T85° for filament and T120° for neon lamp versions)



## Signal lamp with integrated neon lamp 10 mm, round lens

Technical data see page 3 - 37





Panel cut-out

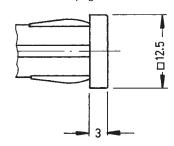
Color of lens	Lamp	Voltage limit max.	Terminals	Order no.
transparent red	neon lamp	230 V	quick connector 2.8 x 0.8 mm	1.69.507.117/1301
transparent yellow	neon lamp	230 V	quick connector 2.8 x 0.8 mm	1.69.507.117/1402
transparent green	neon glow lamp	230 V	quick connector 2.8 x 0.8 mm	1.69.507.118/1502
transparent colorless	neon lamp	230 V	quick connector 2.8 x 0.8 mm	1.69.507.117/1002
	transparent red transparent yellow transparent green	transparent red neon lamp transparent yellow neon lamp transparent green neon glow lamp	transparent red neon lamp 230 V transparent yellow neon lamp 230 V transparent green neon glow lamp 230 V	transparent red neon lamp 230 V quick connector 2.8 x 0.8 mm transparent yellow neon lamp 230 V quick connector 2.8 x 0.8 mm transparent green neon glow lamp 230 V quick connector 2.8 x 0.8 mm

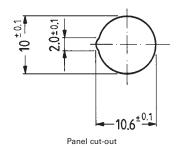
Other voltages and versions with connection cable on request.



## Signal lamp with integrated neon lamp 10 mm, square lens

Technical data see page 3 - 37



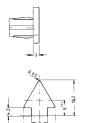


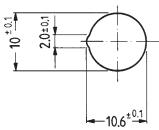
→	Color of lens	Lamp	Voltage limit max.	Terminals	Order no.
	transparent red	neon lamp	230 V	quick connector 2.8 x 0.8 mm	1.69.507.137/1301
	transparent yellow	neon lamp	230 V	quick connector 2.8 x 0.8 mm	1.69.507.137/1402
	transparent green	neon glow lamp	230 V	quick connector 2.8 x 0.8 mm	1.69.507.138/1502
	transparent colorless	neon lamp	230 V	quick connector 2.8 x 0.8 mm	1.69.507.137/1002
		<b>F</b>		4	

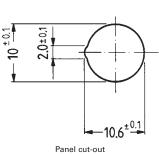
Other voltages and versions with connection cable on request.

### Signal lamp with integrated neon lamp 10 mm, lens in arrow shape

Technical data see page 3 - 37







→	Color of lens	Lamp	Voltage limit max.	Terminals	Order no.
	transparent red	neon lamp	230 V	quick connector 2.8 x 0.8 mm	1.69.507.157/1301
	transparent yellow	neon lamp	230 V	quick connector 2.8 x 0.8 mm	1.69.507.157/1402
	transparent green	neon glow lamp	230 V	quick connector 2.8 x 0.8 mm	1.69.507.158/1502
	transparent colorless	neon lamp	230 V	quick connector 2.8 x 0.8 mm	1.69.507.157/1002

Other voltages and versions with connection cable on request.

integr. Lamp





### **Approvals**



VDET85° (only version with neon lamp)

# SIGNAL LAMPS WITH INTEGRATED NEON LAMP 14 mm

#### **Technical Data**

$\rightarrow$	General information			
	Form of lens	see order block		
	Color of lens	see order block		

## Dimensions Dimensions of collar see order block Overall height 4 mm Mounting depth see order block Mounting hole 14 mm

$\rightarrow$	Mechanical design				
	Mounting	pressing into hole			
	Terminals	see order block			
	Lamp socket	no			
	Lamp	see order block			

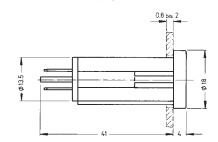
→	Electrical characteristics	
	Voltage limit max.	see order block

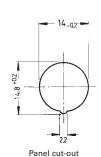
Degree of protection from front side	IP40 (DIN EN 60529)
Weight	5 g
ROHS compliant	yes
REACH compliant	yes



## Signal lamp with integrated neon lamp 14 mm, round lens, 230 V

Technical data see page 3 - 40





## SIGNAL LAMPS SIGNAL LAMPS WITH INTEGRATED NEON LAMP - 14 MM, QUICK-CONNECT TERMINAL

### -Table (continued) -Signal lamps with integrated neon lamp - 14 mm, round lens, 230 V

Color of lens	Lamp	Voltage limit max.	Terminals	Order no.
transparent red	neon lamp	230 V	quick connector 2.8 x 0.8 mm	1.02.614.502/1301
transparent yellow	neon lamp	230 V	quick connector 2.8 x 0.8 mm	1.02.614.502/1402
transparent green	neon glow lamp	230 V	quick connector 2.8 x 0.8 mm	1.02.614.503/1502
transparent colorless	neon lamp	230 V	quick connector 2.8 x 0.8 mm	1.02.614.502/1002

### **X-ON Electronics**

Largest Supplier of Electrical and Electronic Components

Click to view similar products for c&k manufacturer:

Other Similar products are found below:

ESMK1215NCL130 QS1 KQS1 BK S C 773302263 473202000 479603000 4151 SERU AU BRAUN 7101J50V5QE2 7101K2CWZBE 7101MD9ABE2 7101SDV7QE 7101SDZBE2 7103T1CWV3GE 7105K2CWZQE 7105TCWZBES 7108J2ZQE1 7201TCWCBE 7203MCWCQE 7203T1ZQE 7207SYCBE 7208L41YZQE 7211SPY3AV2SE2 7215J1AV2BE2 7215JBV6BE 7215L3YZQE ET05LD1AGE ET05MD1AVBE 7401J3ZQE3 7405MHZBE 7411J3ZQE1 752708000 FA0115RN02Q 8161LHZ3QE22 8161LHZQE2 FLT 2U EE 01A MMGGF5L0T MP01R133CBE A10403RNZQE 1.20123.0050000 A11205RNZQ A20303RNCG A30415RSCG 12TL402 ADPFF3J04AW 1.30070.0011002 DM22J11S205PQ DT450T E101J3V31QE2 E101JAAV2QE E201J11CQE32