

FEATURES

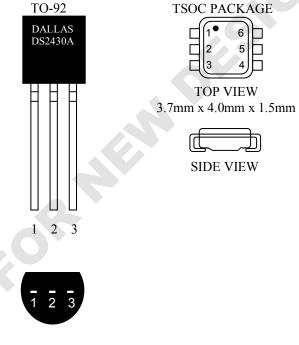
- 256-bit Electrically Erasable Programmable Read Only Memory (EEPROM) plus 64-bit one-time programmable application register
- Unique, factory-lasered and tested 64-bit registration number (8-bit family code + 48-bit serial number + 8-bit CRC tester) assures absolute identity because no two parts are alike
- Built-in multidrop controller ensures compatibility with other MicroLAN products
- EEPROM organized as one page of 32 bytes for random access
- Reduces control, address, data, and power to a single data pin
- Directly connects to a single port pin of a microprocessor and communicates at up to 15.3kbits per second
- 8-bit family code specifies DS2430A communication requirements to reader
- Presence detector acknowledges when reader first applies voltage
- Low cost TO-92 or 6-pin TSOC and UCSP surface mount package
- Reads and writes over a wide voltage range of 2.8V to 5.25V from -40°C to +85°C

ORDERING INFORMATION

-40°C to +85°C	3 TO 02
10 0 10 00 0	5 10-92
-40°C to +85°C	3 TO-92 (2k pcs)
-40°C to +85°C	6 TSOC
-40°C to +85°C	6 TSOC (4k pcs)
	-40°C to +85°C

+Denotes a lead(Pb)-free/RoHS-compliant package. T&R = Tape and reel.

PIN ASSIGNMENT



BOTTOM VIEW

NOTE: The leads of TO-92 packages on tape and reel are formed to approximately 100-mil (2.54mm) spacing. For details see the *Package Information*.

PIN DESCRIPTION

	TO-92	TSOC
Pin 1	Ground	Ground
Pin 2	Data	Data
Pin 3	NC	NC
Pin 4		NC
Pin 5		NC
Pin 6		NC

DESCRIPTION

The DS2430A 256-bit 1-Wire® EEPROM identifies and stores relevant information about the product to which it is associated. This lot or product specific information can be accessed with minimal interface, for example a single port pin of a microcontroller. The DS2430A consists of a factory-lasered registration number that includes a unique 48-bit serial number, an 8-bit CRC, and an 8-bit Family Code (14h) plus 256 bits of user-programmable EEPROM and a 64-bit one-time programmable application register. The power to read and write the DS2430A is derived entirely from the 1-Wire communication line. Data is transferred serially via the 1-Wire protocol, which requires only a single data lead and a ground return. The 48-bit serial number that is factory-lasered into each DS2430A provides a guaranteed unique identity that allows for absolute traceability. The TO-92 and TSOC packages provide a compact enclosure that allows standard assembly equipment to handle the device easily for attachment to printed circuit boards or wiring. Typical applications include storage of calibration constants, board identification, and product revision status.

OVERVIEW

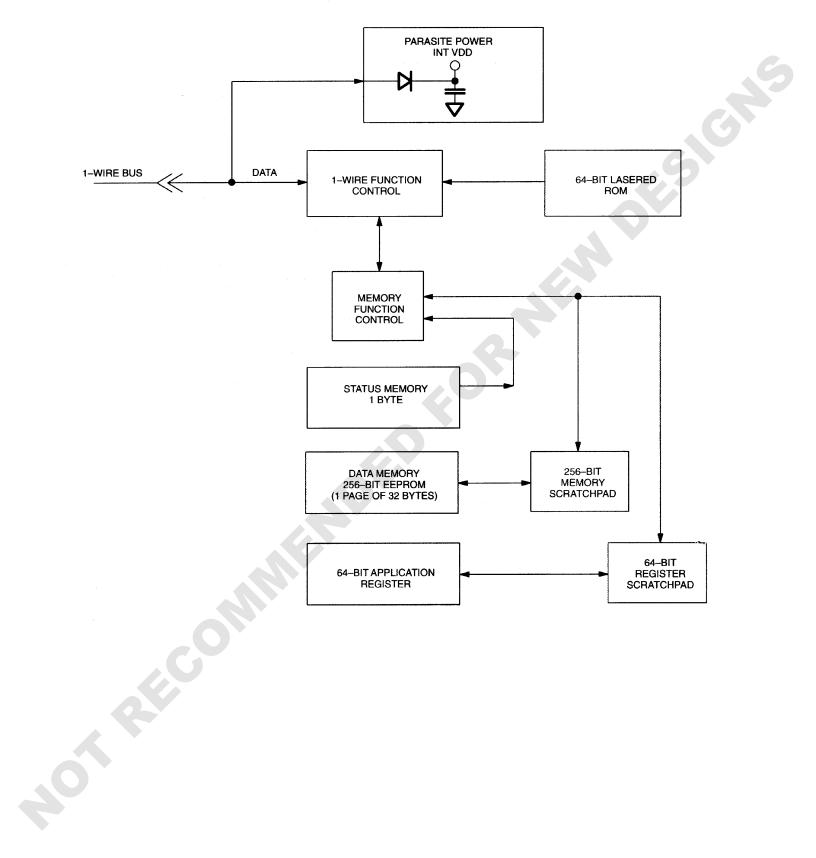
The block diagram in Figure 1 shows the relationships between the major control and memory sections of the DS2430A. The DS2430A has four main data components: 1) 64-bit lasered ROM, 2) 256-bit EEPROM data memory with scratchpad, 3) 64-bit one-time programmable application register with scratchpad and 4) 8-bit status memory. The hierarchical structure of the 1-Wire protocol is shown in Figure 2. The bus master must first provide one of the four ROM Function Commands: 1) Read ROM, 2) Match ROM, 3) Search ROM, 4) Skip ROM. The protocol required for these ROM Function Commands is described in Figure 8. After a ROM Function Command is successfully executed, the memory functions become accessible and the master can provide any one of the four memory function commands. The protocol for these memory function commands is described in Figure 6. All data is read and written least significant bit first.

64-BIT LASERED ROM

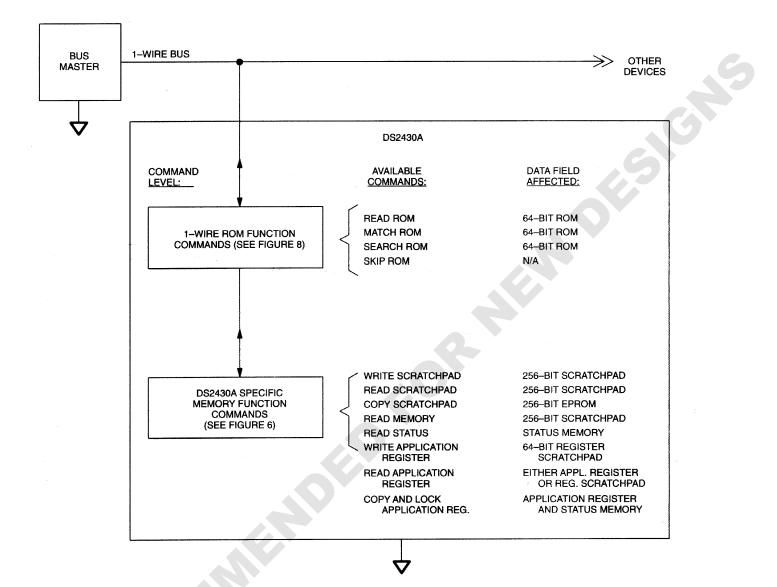
Each DS2430A contains a unique ROM code that is 64 bits long. The first 8 bits are a 1-Wire family code (14h). The next 48 bits are a unique serial number. The last 8 bits are a CRC of the first 56 bits. (Figure 3). The 1-Wire CRC is generated using a polynomial generator consisting of a shift register and XOR gates as shown in Figure 4. The polynomial is $X^8 + X^5 + X^4 + 1$. Additional information about the 1-Wire CRC is available in *Application Note 27*. The shift register bits are initialized to 0. Then starting with the least significant bit of the family code, one bit at a time is shifted in. After the 8th bit of the family code has been entered, then the serial number is entered. After the 48th bit of the serial number has been entered, the shift register contains the CRC value. Shifting in the 8 bits of CRC should return the shift register to all 0s.

1-Wire is a registered trademark of Maxim Integrated Products, Inc.

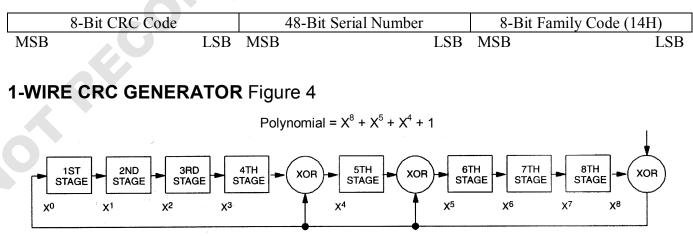
DS2430A BLOCK DIAGRAM Figure 1



HIERARCHICAL STRUCTURE FOR 1-WIRE PROTOCOL Figure 2

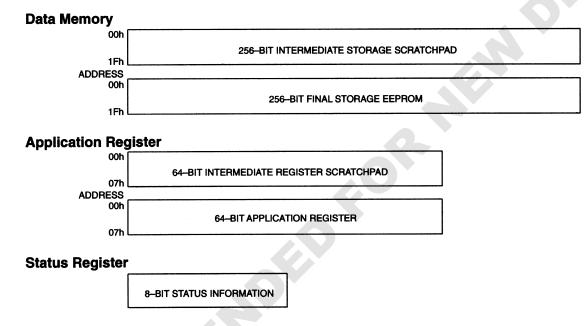


64-BIT LASERED ROM Figure 3



MEMORY

The memory of the DS2430A consists of three separate sections, called data memory, application register, and status register (Figure 5). The data memory and the application register each have its own intermediate storage area called scratchpad that acts as a buffer when writing to the device. The data memory can be read and written as often as desired. The application register, however, is one-time programmable only. Once the application register is programmed, it is automatically write protected. The status register indicates whether the application register is already locked or whether it is still available for storing data. As long as the application register is unprogrammed, the status register reads FFh. Copying data from the register scratchpad to the application register clears the 2 least significant bits of the status register, yielding an FCh the next time one reads the status register.



DS2430A MEMORY MAP Figure 5

MEMORY FUNCTION COMMANDS

The Memory Function Flow Chart (Figure 6) describes the protocols necessary for accessing the different memory sections of the DS2430A. An example is shown later in this document.

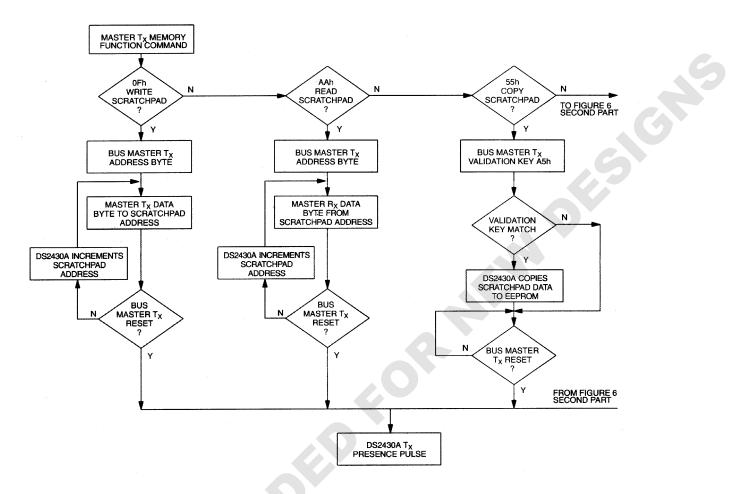
WRITE SCRATCHPAD [0Fh]

After issuing the Write Scratchpad command, the master must first provide a 1-byte address, followed by the data to be written to the scratchpad for the data memory. The DS2430A automatically increments the address after every byte it receives. After having received a data byte for address 1Fh, the address counter wraps around to 00h for the next byte and writing continues until the master sends a Reset Pulse.

READ SCRATCHPAD [AAh]

This command is used to verify data previously written to the scratchpad before it is copied into the final storage EEPROM memory. After issuing the Read Scratchpad command, the master must provide the 1-byte starting address from where data is to be read. The DS2430A automatically increments the address after every byte read by the master. After the data at address 1Fh has been read, the address counter wraps around to 00h for the next byte and reading continues until the master sends a Reset Pulse.

MEMORY FUNCTION FLOW CHART Figure 6



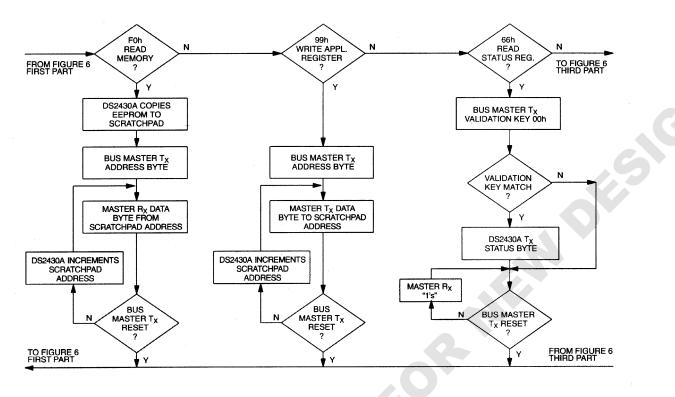
COPY SCRATCHPAD [55h]

After the data stored in the scratchpad has been verified the master may send the Copy Scratchpad command followed by a validation key of A5h to transfer data from the scratchpad to the EEPROM memory. This command always copies the data of the entire scratchpad. Therefore, if one desires to change only a few bytes of the EEPROM data, the scratchpad should contain a copy of the latest EEPROM data before the Write Scratchpad and Copy Scratchpad commands are issued. After this command and the validation key are issued, the data line must be held above V_{PUPmin} for at least t_{PROG} .

READ MEMORY [F0h]

The Read Memory command is used to read a portion or all of the EEPROM data memory and to copy the entire data memory into the scratchpad to prepare for changing a few bytes. To copy data from the data memory to the scratchpad and to read it, the master must issue the read memory command followed by the 1-byte starting address of the data to be read from the scratchpad. The DS2430A automatically increments the address after every byte read by the master. After the data of address 1Fh has been read, the address counter wraps around to 00h for the next byte and reading continues until the master sends a Reset Pulse. If one intends to copy the entire data memory to the scratchpad without reading data, a starting address is not required; the master may send a Reset Pulse immediately following the command code.

MEMORY FUNCTION FLOW CHART Figure 6 (continued)



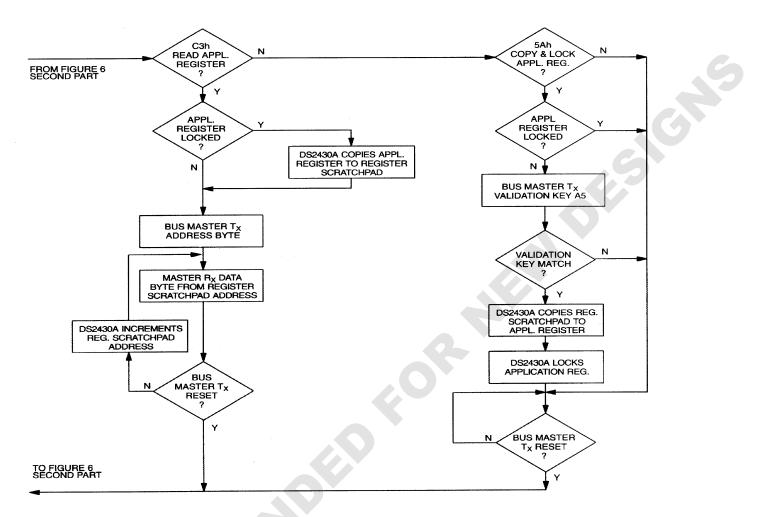
WRITE APPLICATION REGISTER [99h]

This command is essentially the same as the Write Scratchpad command, but it addresses the 64-bit register scratchpad. After issuing the command code, the master must provide a 1-byte address, followed by the data to be written. The DS2430A automatically increments the address after every byte it receives. After receiving the data byte for address 07h, the address counter wraps around to 00h for the next byte and writing continues until the master sends a Reset Pulse. The Write Application Register command can be used as long as the application register has not yet been locked. If issued for a device with the application register locked, the data written to the register scratchpad will be lost.

READ STATUS REGISTER [66h]

The status register is a means for the master to find out whether the application register has been programmed and locked. After issuing the read status register command, the master must provide the validation key 00h before receiving status information. The two least significant bits of the 8-bit status register are 0 if the application register was programmed and locked; all other bits always read 1. The master may finish the read status command by sending a Reset Pulse at any time.

MEMORY FUNCTION FLOW CHART Figure 6 (continued)



READ APPLICATION REGISTER [C3h]

This command is used to read the application register or the register scratchpad. As long as the application register is not yet locked, the DS2430A transmits data from the register scratchpad. After the application register is locked the DS2430A transmits data from the application register, making the register scratchpad inaccessible for reading. The contents of the status register indicate where the data received with this command came from. After issuing the Read Application Register command, the master must provide the 1-byte starting address from where data is to be read. The DS2430A automatically increments the address after every byte read by the master. After the data at address 07h has been read, the address counter wraps around to 00h for the next byte and reading continues until the master sends a Reset Pulse.

COPY & LOCK APPLICATION REGISTER [5Ah]

After the data stored in the register scratchpad has been verified the master may send the Copy & Lock Application Register command followed by a validation key of A5h to transfer the contents of the entire register scratchpad to the application register and to simultaneously write-protect it. The master may cancel this command by sending a Reset Pulse instead of the validation key. After the validation key is transmitted, the data line must be held above V_{PUPmin} for at least t_{PROG} . Once t_{PROG} has expired, the application register will contain the data of the register scratchpad. Further write accesses to the application register will be denied. **The Copy & Lock Application Register command can only be executed once.**

1-WIRE BUS SYSTEM

The 1-Wire bus is a system that has a single bus master and one or more slaves. In all instances, the DS2430A is a slave device. The bus master is typically a microcontroller. The discussion of this bus system is broken down into three topics: hardware configuration, transaction sequence, and 1-Wire signaling (signal type and timing). The 1-Wire protocol defines bus transactions in terms of the bus state during specified time slots that are initiated on the falling edge of sync pulses from the bus master.

Hardware Configuration

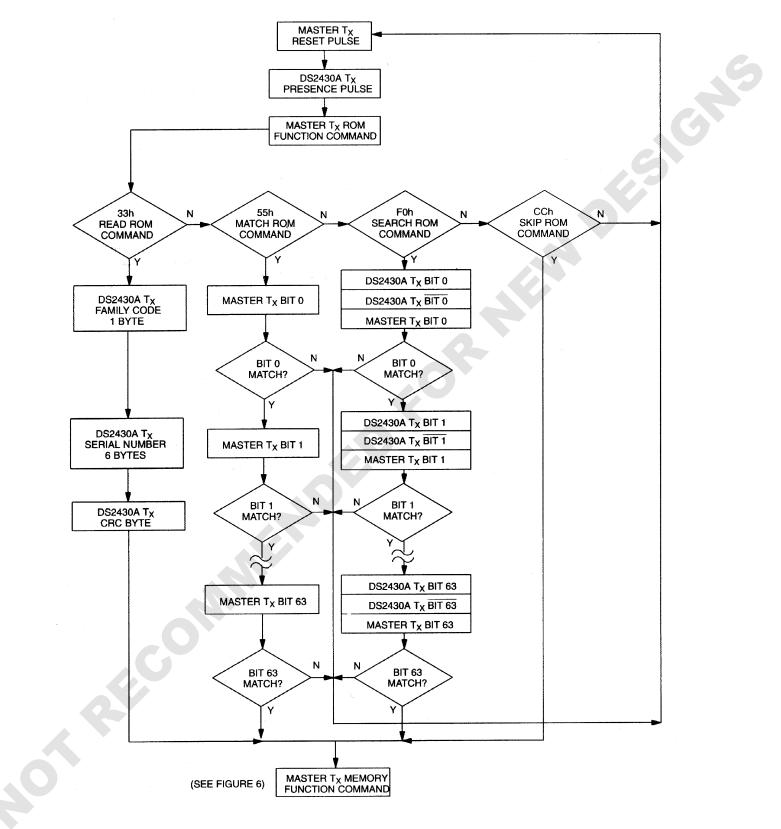
HARDWARE CONFIGURATION Figure 7

The 1-Wire bus has only a single line by definition; it is important that each device on the bus be able to drive it at the appropriate time. To facilitate this, each device attached to the 1-Wire bus must have open drain connection or three-state outputs. The 1-Wire port of the DS2430A is open drain with an internal circuit equivalent to that shown in Figure 7. A multidrop bus consists of a 1-Wire bus with multiple slaves attached. The DS2430A communicates at regular 1-Wire speed, 15.3kbits per second, and requires a pullup resistor as shown in Figure 7. The idle state for the 1-Wire bus is high. If for any reason a transaction needs to be suspended, the bus MUST be left in the idle state if the transaction is to resume. If this does not occur and the bus is left low for more than 120µs, one or more of the devices on the bus may be reset.

A) Open Drain VPUP DS2430A 1-WIRE PORT BUS MASTER R_{PU} OPEN DRAIN PORT PIN DATA Ry I_{L} т_х $R_X = RECEIVE$ 100Ω T_X = TRANSMIT MOSFET B) Standard TTL V_{PUP} **BUS MASTER** R_{PU} TO DATA CONNECTION OF DS2430A 5kΩ

Note: Depending on the 1-Wire communication speed and the bus characteristics, the optimal pullup resistor value will be in the $0.3k\Omega$ to $2.2k\Omega$ range. To write to a single device, a R_{PUPmax} resistor and V_{PUP} of at least 4.0V is sufficient. For writing multiple DS2430As simultaneously or operation at low V_{PUP}, the resistor should be bypassed by a low-impedance pullup to V_{PUP} while the device copies the scratchpad to EEPROM.

ROM FUNCTIONS FLOW CHART Figure 8



Transaction Sequence

The sequence for accessing the DS2430A via the 1-Wire port is as follows:

- Initialization
- ROM Function Command
- Memory Function Command
- Transaction/Data

INITIALIZATION

All transactions on the 1-Wire bus begin with an initialization sequence. The initialization sequence consists of a Reset Pulse transmitted by the bus master followed by a Presence Pulse(s) transmitted by the slave(s).

The Presence Pulse lets the bus master know that the DS2430A is on the bus and is ready to operate. For more details, see the 1-Wire Signaling section.

ROM FUNCTION COMMANDS

Once the bus master has detected a presence pulse, it can issue one of the four ROM function commands. All ROM function commands are 8 bits long. A list of these commands follows (refer to flowchart in Figure 8):

Read ROM [33h]

This command allows the bus master to read the DS2430A's 8-bit family code, 48-bit serial number, and 8-bit CRC. This command can be used only if there is a single DS2430A on the bus. If more than one slave is present on the bus, a data collision will occur when all slaves try to transmit at the same time (open drain produces a wired-AND result). The resultant family code and 48-bit serial number usually result in a mismatch of the CRC.

Match ROM [55h]

The Match ROM command, followed by a 64-bit ROM sequence, allows the bus master to address a specific DS2430A on a multidrop bus. Only the DS2430A that exactly matches the 64-bit ROM sequence will respond to the subsequent memory function command. All slaves that do not match the 64-bit ROM sequence will wait for a Reset Pulse. This command can be used with a single or multiple devices on the bus.

Skip ROM [CCh]

This command can save time in a single-drop bus system by allowing the bus master to access the memory functions without providing the 64-bit ROM code. If more than one slave is present on the bus and a read command is issued following the Skip ROM command, data collision will occur on the bus as multiple slaves transmit simultaneously (open drain pulldowns produces a wired-AND result).

Search ROM [F0h]

When a system is initially brought up, the bus master might not know the number of devices on the 1-Wire bus or their 64-bit ROM codes. The Search ROM command allows the bus master to use a process of elimination to identify the 64-bit ROM codes of all slave devices on the bus. The Search ROM process is the repetition of a simple, three-step routine: read a bit, read the complement of the bit, then write the desired value of that bit. The bus master performs this simple, three-step routine on each bit of the ROM. After one complete pass, the bus master knows the contents of the ROM in one device. The remaining number of devices and their ROM codes may be identified by additional passes. See *Application Note 187* for a comprehensive discussion of a search ROM, including an actual example.

1-Wire Signaling

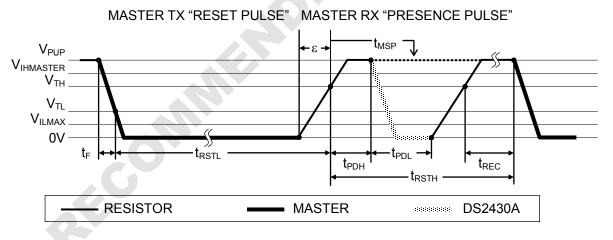
The DS2430A requires strict protocols to insure data integrity. The protocol consists of four types of signaling on one line: Reset Sequence with Reset Pulse and Presence Pulse, Write-0, Write-1 and Read-Data. All these signals (except Presence Pulse) are initiated by the bus master.

To get from idle to active, the voltage on the 1-Wire line needs to fall from V_{PUP} below the threshold V_{TL} . To get from active to idle, the voltage needs to rise from V_{ILMAX} past the threshold V_{TH} . The time it takes for the voltage to make this rise is seen in Figure 9 as ε , and its duration depends on the pullup resistor (R_{PUP}) used and the capacitance of the 1-Wire network attached. The voltage V_{ILMAX} is relevant for the DS2430A when determining a logical level, not triggering any events.

Figure 9 shows the initialization sequence required to begin any communication with the DS2430A. A Reset Pulse followed by a Presence Pulse indicates the DS2430A is ready to receive data, given the correct ROM and memory function command. If the bus master uses slew-rate control on the falling edge, it must pull down the line for $t_{RSTL} + t_F$ to compensate for the edge.

After the bus master has released the line it goes into Receive mode. Now the 1-Wire bus is pulled to V_{PUP} through the pullup resistor. When the threshold V_{TH} is crossed, the DS2340A waits for t_{PDH} and then transmits a Presence Pulse by pulling the line low for t_{PDL} . To detect a Presence Pulse, the master must test the logical state of the 1-Wire line at t_{MSP} . The t_{RSTH} window must be at least the sum of t_{PDHMAX} , t_{PDLMAX} , and t_{RECMIN} . Immediately after t_{RSTH} is expired, the DS2430A is ready for data communication.

INITIALIZATION PROCEDURE "RESET AND PRESENCE PULSES" Figure 9



Read/Write Time Slots

Data communication with the DS2430A takes place in time slots, which carry a single bit each. Write time slots transport data from bus master to slave. Read time slots transfer data from slave to master. Figure 10 illustrates the definitions of the write and read time slots.

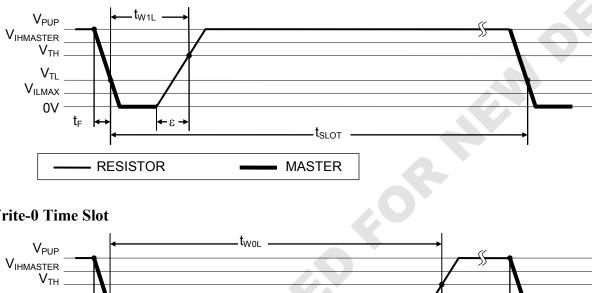
All communication begins with the master pulling the data line low. As the voltage on the 1-Wire line falls below the threshold V_{TL} , the DS2430A starts its internal timing generator that determines when the data line is sampled during a write time slot and how long data is valid during a read time slot.

Master-to-Slave

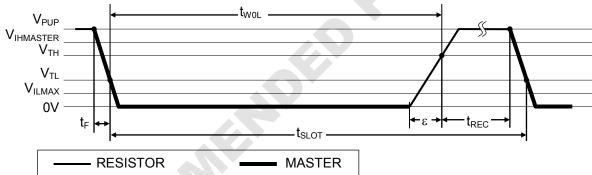
For a Write-1 time slot, the voltage on the data line must have crossed the V_{TH} threshold before the Write-1 low time t_{W1LMAX} is expired. For a Write-0 time slot, the voltage on the data line must stay below the V_{TH} threshold until the Write-0 low time t_{W0LMIN} is expired. For the most reliable communication, the voltage on the data line should not exceed V_{ILMAX} during the entire t_{W0L} or t_{W1L} window. After the V_{TH} threshold has been crossed, the DS2430A needs a recovery time t_{REC} before it is ready for the next time slot.

READ/WRITE TIMING DIAGRAM Figure 10

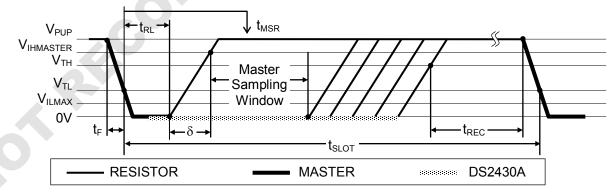




Write-0 Time Slot



Read-data Time Slot



Slave-to-Master

A **Read-data** time slot begins like a Write-1 time slot. The voltage on the data line must remain below V_{TL} until the read low time t_{RL} is expired. During the t_{RL} window, when responding with a 0, the DS2430A starts pulling the data line low; its internal timing generator determines when this pulldown ends and the voltage starts rising again. When responding with a 1, the DS2430A does not hold the data line low at all, and the voltage starts rising as soon as t_{RL} is over.

The sum of $t_{RL} + \delta$ (rise time) on one side and the internal timing generator of the DS2430A on the other side define the master sampling window (t_{MSRMIN} to t_{MSRMAX}) in which the master must perform a read from the data line. For the most reliable communication, t_{RL} should be as short as permissible, and the master should read close to but no later than t_{MSRMAX} . After reading from the data line, the master must wait until t_{SLOT} is expired. This guarantees sufficient recovery time t_{REC} for the DS2430A to get ready for the next time slot. Note that t_{REC} specified herein applies only to a single DS2430A attached to a 1-Wire line. For multidevice configurations, t_{REC} must be extended to accommodate the additional 1-Wire device input capacitance. Alternatively, an interface that performs active pullup during the 1-Wire recovery time such as the DS2482-x00 or DS2480B 1-Wire line drivers can be used.

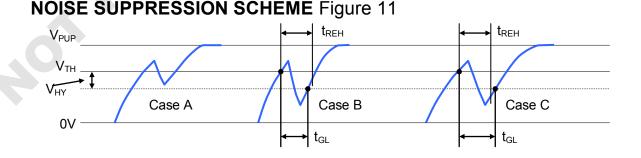
IMPROVED NETWORK BEHAVIOR (SWITCHPOINT HYSTERESIS)

In a 1-Wire environment, line termination is possible only during transients controlled by the bus master (1-Wire driver). 1-Wire networks, therefore, are susceptible to noise of various origins. Depending on the physical size and topology of the network, reflections from end points and branch points can add up, or cancel each other to some extent. Such reflections are visible as glitches or ringing on the 1-Wire communication line. Noise coupled onto the 1-Wire line from external sources can also result in signal glitching. A glitch during the rising edge of a time slot can cause a slave device to lose synchronization with the master and, consequently, result in a Search ROM command coming to a dead end or cause a device-specific function command to abort. For better performance in network applications, the DS2430A uses a new 1-Wire front end, which makes it less sensitive to noise.

The 1-Wire front end of the DS2430A differs from traditional slave devices in three characteristics.

- 1) There is additional low-pass filtering in the circuit that detects the falling edge at the beginning of a time slot. This reduces the sensitivity to high-frequency noise.
- 2) There is a hysteresis at the low-to-high switching threshold V_{TH} . If a negative glitch crosses V_{TH} but does not go below V_{TH} V_{HY} , it will not be recognized (Figure 11, Case A)..
- 3) There is a time window specified by the rising edge hold-off time t_{REH} during which glitches are ignored, even if they extend below V_{TH} V_{HY} threshold (Figure 11, Case B, $t_{GL} < t_{REH}$). Deep voltage droops or glitches that appear late after crossing the V_{TH} threshold and extend beyond the t_{REH} window cannot be filtered out and are taken as the beginning of a new time slot (Figure 11, Case C, $t_{GL} \ge t_{REH}$).

Devices that have the parameters V_{HY} , and t_{REH} specified in their electrical characteristics use the improved 1-Wire front end.



MEMORY FUNCTION EXAMPLE

Example: Write 2 data bytes to data memory locations 0006h and 0007h. Read entire data memory.

TXResetReset pulse (480µs to 960µs)RXPresencePresence pulseTXCChIssue "Skip ROM" commandTX0FhIssue "Write Scratchpad" commandTX06hStart address = 06hTX<2 Data Bytes>Write 2 bytes of data to scratchpadTXResetReset pulseRXPresencePresence pulseTXCChIssue "Skip ROM" commandTXAAhIssue "Read Scratchpad" commandTXAAhIssue "Read Scratchpad" commandTXO6hStart address = 06hRX<2 Data Bytes>Read scratchpad data and verifyTXAAhIssue "Scape pulseRX<2 Data Bytes>Read scratchpad data and verifyTXResetReset pulseRXPresencePresence pulseTXCChIssue "Skip ROM" commandTXAShValidation keyTXAShValidation keyTXAShValidation keyTXResetReset pulseRXPresencePresence pulseTXCChIssue "Skip ROM" commandTXCChIssue "Skip ROM" commandTXAShValidation keyTXResetReset pulseRXPresencePresence pulseTXRohIssue "Skip ROM" commandTXRohStart address = 00hRXPresencePresence pulseTXResetReset pulseRX <t< th=""><th>RXPresencePresence pulseTXCChIssue "Skip ROM" commandTX0FhIssue "Write Scratchpad" commandTX06hStart address = 06hTX<2 Data Bytes>Write 2 bytes of data to scratchpadTXResetReset pulseRXPresencePresence pulseTXCChIssue "Skip ROM" commandTXAAhIssue "Read Scratchpad" commandTX06hStart address = 06hRX2 Data Bytes>Read scratchpad" commandTX06hStart address = 06hRX<2 Data Bytes>Read scratchpad data and verifyTXResetReset pulseRXPresencePresence pulseTXCChIssue "Skip ROM" commandTXS5hIssue "Copy Scratchpad" commandTXA5hValidation keyTXResetReset pulseRXPresencePresence pulseTXCChIssue "Skip ROM" commandTXA5hValidation keyTXResetReset pulseRXPresencePresence pulseTXCChIssue "Skip ROM" commandTX00hStart address = 00hRX<32 Bytes>Read EEPROM data pageTXResetReset pulseRXPresencePresence pulseRXPresencePresence pulse</th><th>RXPresencePresence pulseTXCChIssue "Skip ROM" commandTX0FhIssue "Write Scratchpad" commandTX06hStart address = 06hTX<2 Data Bytes>Write 2 bytes of data to scratchpadTXResetReset pulseRXPresencePresence pulseTXCChIssue "Skip ROM" commandTXAAhIssue "Skip ROM" commandTXO6hStart address = 06hRX9ResetResetReset pulseRX06hStart address = 06hRX<2 Data Bytes>Read scratchpad" commandTX06hStart address = 06hRX<2 Data Bytes>Read scratchpad" commandTXCChIssue "Skip ROM" commandTXResetReset pulseRXPresencePresence pulseTXCChIssue "Copy Scratchpad" commandTXA5hValidation keyTXA5hValidation keyTXResetReset pulseRXPresencePresence pulseTXCChIssue "Skip ROM" commandTXCChIssue "Skip ROM" commandTX00hStart address = 00hRX<32 Bytes>Read EEPROM data pageTXResetReset pulseRXPresencePresence pulseTXResetReset pulseRXPresencePresence pulse</th><th>RXPresencePresence pulseTXCChIssue "Skip ROM" commandTX0FhIssue "Write Scratchpad" commandTX06hStart address = 06hTX<2 Data Bytes>Write 2 bytes of data to scratchpadTXResetReset pulseRXPresencePresence pulseTXCChIssue "Skip ROM" commandTXAAhIssue "Skip ROM" commandTXOfhStart address = 06hRX906hStart address = 06hRX<2 Data Bytes>Read scratchpad data and verifyTXResetReset pulseRXPresencePresence pulseTXCChIssue "Skip ROM" commandTXAAhIssue "Copy Scratchpad" commandTXCChIssue "Copy Scratchpad" commandTXA5hValidation keyTXResetReset pulseRXPresencePresence pulseTXCChIssue "Skip ROM" commandTXA5hValidation keyTXResetReset pulseRXPresencePresence pulseTXCChIssue "Skip ROM" commandTXCChIssue "Skip ROM" commandTXOhIssue "Skip ROM" commandTXCChIssue "Skip ROM" commandTXResetReset pulseRXPresencePresence pulseTXCChIssue "Skip ROM" commandTXRohIssue "Skip ROM" commandTX<</th><th>RX TX TX TX TX TX TX TX RX RX RX RX RX RX RX </th><th>PresenceCCh0Fh06h<2 Data Bytes>ResetPresenceCChAAh06h<2 Data Bytes>ResetPresenceCCh55h</th><th>Presence pulseIssue "Skip ROM" commandIssue "Write Scratchpad" commandStart address = 06hWrite 2 bytes of data to scratchpadReset pulsePresence pulseIssue "Skip ROM" commandIssue "Read Scratchpad" commandStart address = 06hRead scratchpad data and verifyReset pulsePresence pulse</th></t<>	RXPresencePresence pulseTXCChIssue "Skip ROM" commandTX0FhIssue "Write Scratchpad" commandTX06hStart address = 06hTX<2 Data Bytes>Write 2 bytes of data to scratchpadTXResetReset pulseRXPresencePresence pulseTXCChIssue "Skip ROM" commandTXAAhIssue "Read Scratchpad" commandTX06hStart address = 06hRX2 Data Bytes>Read scratchpad" commandTX06hStart address = 06hRX<2 Data Bytes>Read scratchpad data and verifyTXResetReset pulseRXPresencePresence pulseTXCChIssue "Skip ROM" commandTXS5hIssue "Copy Scratchpad" commandTXA5hValidation keyTXResetReset pulseRXPresencePresence pulseTXCChIssue "Skip ROM" commandTXA5hValidation keyTXResetReset pulseRXPresencePresence pulseTXCChIssue "Skip ROM" commandTX00hStart address = 00hRX<32 Bytes>Read EEPROM data pageTXResetReset pulseRXPresencePresence pulseRXPresencePresence pulse	RXPresencePresence pulseTXCChIssue "Skip ROM" commandTX0FhIssue "Write Scratchpad" commandTX06hStart address = 06hTX<2 Data Bytes>Write 2 bytes of data to scratchpadTXResetReset pulseRXPresencePresence pulseTXCChIssue "Skip ROM" commandTXAAhIssue "Skip ROM" commandTXO6hStart address = 06hRX9ResetResetReset pulseRX06hStart address = 06hRX<2 Data Bytes>Read scratchpad" commandTX06hStart address = 06hRX<2 Data Bytes>Read scratchpad" commandTXCChIssue "Skip ROM" commandTXResetReset pulseRXPresencePresence pulseTXCChIssue "Copy Scratchpad" commandTXA5hValidation keyTXA5hValidation keyTXResetReset pulseRXPresencePresence pulseTXCChIssue "Skip ROM" commandTXCChIssue "Skip ROM" commandTX00hStart address = 00hRX<32 Bytes>Read EEPROM data pageTXResetReset pulseRXPresencePresence pulseTXResetReset pulseRXPresencePresence pulse	RXPresencePresence pulseTXCChIssue "Skip ROM" commandTX0FhIssue "Write Scratchpad" commandTX06hStart address = 06hTX<2 Data Bytes>Write 2 bytes of data to scratchpadTXResetReset pulseRXPresencePresence pulseTXCChIssue "Skip ROM" commandTXAAhIssue "Skip ROM" commandTXOfhStart address = 06hRX906hStart address = 06hRX<2 Data Bytes>Read scratchpad data and verifyTXResetReset pulseRXPresencePresence pulseTXCChIssue "Skip ROM" commandTXAAhIssue "Copy Scratchpad" commandTXCChIssue "Copy Scratchpad" commandTXA5hValidation keyTXResetReset pulseRXPresencePresence pulseTXCChIssue "Skip ROM" commandTXA5hValidation keyTXResetReset pulseRXPresencePresence pulseTXCChIssue "Skip ROM" commandTXCChIssue "Skip ROM" commandTXOhIssue "Skip ROM" commandTXCChIssue "Skip ROM" commandTXResetReset pulseRXPresencePresence pulseTXCChIssue "Skip ROM" commandTXRohIssue "Skip ROM" commandTX<	RX TX TX TX TX TX TX TX RX RX RX RX RX RX RX	PresenceCCh0Fh06h<2 Data Bytes>ResetPresenceCChAAh06h<2 Data Bytes>ResetPresenceCCh55h	Presence pulseIssue "Skip ROM" commandIssue "Write Scratchpad" commandStart address = 06hWrite 2 bytes of data to scratchpadReset pulsePresence pulseIssue "Skip ROM" commandIssue "Read Scratchpad" commandStart address = 06hRead scratchpad data and verifyReset pulsePresence pulse
TXCChIssue "Skip ROM" commandTX0FhIssue "Write Scratchpad" commandTX06hStart address = 06hTX<2 Data Bytes>Write 2 bytes of data to scratchpadTXResetReset pulseRXPresencePresence pulseTXCChIssue "Skip ROM" commandTXAAhIssue "Read Scratchpad" commandTX06hStart address = 06hRX<2 Data Bytes>Read scratchpad data and verifyTX06hStart address = 06hRX<2 Data Bytes>Read scratchpad data and verifyTXResetReset pulseRXPresencePresence pulseTXCChIssue "Skip ROM" commandTXAShValidation keyTXCChIssue "Skip ROM" commandTXAShValidation keyTXAShValidation keyTXResetReset pulseRXPresencePresence pulseTXCChIssue "Skip ROM" commandTXResetReset pulseRXPresencePresence pulseTXCChIssue "Skip ROM" commandTXCChIssue "Skip ROM" commandTXResetReset pulseRXPresencePresence pulseTXCChIssue "Skip ROM" commandTXCChIssue "Read Memory" commandTXResetReset pulseRXF0hIssue "Read Memory" commandTX	TXCChIssue "Skip ROM" commandTX0FhIssue "Write Scratchpad" commandTX06hStart address = 06hTX<2 Data Bytes>Write 2 bytes of data to scratchpadTXResetReset pulseRXPresencePresence pulseTXCChIssue "Skip ROM" commandTXAAhIssue "Read Scratchpad" commandTXO6hStart address = 06hRX<2 Data Bytes>Read scratchpad data and verifyTXResetReset pulseRX<2 Data Bytes>Read scratchpad data and verifyTXResetReset pulseRXPresencePresence pulseTXCChIssue "Skip ROM" commandTXAShValidation keyTXCChIssue "Skip ROM" commandTXAShValidation keyTXCChIssue "Skip ROM" commandTXAShValidation keyTXResetReset pulseRXPresencePresence pulseTXCChIssue "Skip ROM" commandTXCChIssue "Skip ROM" commandTXResetReset pulseRXPresencePresence pulseTXCChIssue "Skip ROM" commandTXCChIssue "Read Memory" commandTXResetReset pulseRXPresencePresence pulseRXPresencePresence pulseTXCChIssue "Read Memory" commandTX	TXCChIssue "Skip ROM" commandTX0FhIssue "Write Scratchpad" commandTX06hStart address = 06hTX<2 Data Bytes>Write 2 bytes of data to scratchpadTXResetReset pulseRXPresencePresence pulseTXCChIssue "Skip ROM" commandTXAAhIssue "Read Scratchpad" commandTX06hStart address = 06hRX<2 Data Bytes>Read scratchpad data and verifyTX06hStart address = 06hRX<2 Data Bytes>Read scratchpad data and verifyTXResetReset pulseRXPresencePresence pulseTXCChIssue "Skip ROM" commandTXAShValidation keyTXS5hIssue "Skip ROM" commandTXAShValidation keyTXCChIssue "Skip ROM" commandTXResetReset pulseRXPresencePresence pulseTXCChIssue "Skip ROM" commandTXResetReset pulseRXPresencePresence pulseTXCChIssue "Skip ROM" commandTXCChIssue "Skip ROM" commandTXCChIssue "Skip ROM" commandTXResetReset pulseRXPresencePresence pulseTXCChIssue "Read Memory" commandTXCChIssue "Read Memory" commandTXRohIssue "Read EEPROM data page	TXCChIssue "Skip ROM" commandTX0FhIssue "Write Scratchpad" commandTX06hStart address = 06hTX<2 Data Bytes>Write 2 bytes of data to scratchpadTXResetReset pulseRXPresencePresence pulseTXCChIssue "Skip ROM" commandTXAAhIssue "Read Scratchpad" commandTX06hStart address = 06hRX<2 Data Bytes>Read scratchpad data and verifyTX06hStart address = 06hRX<2 Data Bytes>Read scratchpad data and verifyTXResetReset pulseRXPresencePresence pulseTXCChIssue "Skip ROM" commandTXAShValidation keyTXS5hIssue "Skip ROM" commandTXAShValidation keyTXCChIssue "Skip ROM" commandTXResetReset pulseRXPresencePresence pulseTXCChIssue "Skip ROM" commandTXResetReset pulseRXPresencePresence pulseTXCChIssue "Skip ROM" commandTXCChIssue "Skip ROM" commandTXCChIssue "Skip ROM" commandTXResetReset pulseRXPresencePresence pulseTXCChIssue "Read Memory" commandTXCChIssue "Read Memory" commandTXRohIssue "Read EEPROM data page	TX TX TX TX TX TX TX RX TX TX TX TX TX TX TX RX TX RX TX RX TX RX TX RX TX RX TX RX RX RX RX RX RX RX RX RX RX RX	CCh0Fh06h<2 Data Bytes>ResetPresenceCChAAh06h<2 Data Bytes>ResetPresenceCCh55h	Issue "Skip ROM" commandIssue "Write Scratchpad" commandStart address = 06hWrite 2 bytes of data to scratchpadReset pulsePresence pulseIssue "Skip ROM" commandIssue "Read Scratchpad" commandStart address = 06hRead scratchpad data and verifyReset pulsePresence pulse
TX0FhIssue "Write Scratchpad" commandTX06hStart address = 06hTX<2 Data Bytes>Write 2 bytes of data to scratchpadTXResetReset pulseRXPresencePresence pulseTXCChIssue "Skip ROM" commandTXAAhIssue "Read Scratchpad" commandTX06hStart address = 06hRX<2 Data Bytes>Read scratchpad data and verifyTXResetReset pulseRX<2 Data Bytes>Read scratchpad data and verifyTXResetReset pulseRXPresencePresence pulseTXCChIssue "Skip ROM" commandTXA5hValidation keyTXA5hValidation keyTXResetReset pulseRXPresencePresence pulseTXCChIssue "Skip ROM" commandTXA5hValidation keyTXResetReset pulseRXPresencePresence pulseTXCChIssue "Skip ROM" commandTXResetReset pulseRXPresencePresence pulseTXCOhIssue "Skip ROM" commandTXResetReset pulseRXPresencePresence pulseTXResetReset pulseRX<32 Bytes>Read EEPROM data pageTXResetReset pulseRXPresencePresence pulse	TX0FhIssue "Write Scratchpad" commandTX06hStart address = 06hTX<2 Data Bytes>Write 2 bytes of data to scratchpadTXResetReset pulseRXPresencePresence pulseTXCChIssue "Skip ROM" commandTXAAhIssue "Read Scratchpad" commandTX06hStart address = 06hRX<2 Data Bytes>Read scratchpad data and verifyTXResetReset pulseRX<2 Data Bytes>Read scratchpad data and verifyTXResetReset pulseRXPresencePresence pulseTXCChIssue "Skip ROM" commandTXS5hIssue "Copy Scratchpad" commandTXA5hValidation keyTXA5hValidation keyTXResetReset pulseRXPresencePresence pulseTXCChIssue "Skip ROM" commandTXA5hValidation keyTXResetReset pulseRXPresencePresence pulseTXCChIssue "Skip ROM" commandTXCChIssue "Skip ROM" commandTXG0hStart address = 00hRX<32 Bytes>Read EEPROM data pageTXResetReset pulseRXPresencePresence pulse	TX0FhIssue "Write Scratchpad" commandTX06hStart address = 06hTX<2 Data Bytes>Write 2 bytes of data to scratchpadTXResetReset pulseRXPresencePresence pulseTXCChIssue "Skip ROM" commandTXAAhIssue "Read Scratchpad" commandTX06hStart address = 06hRX<2 Data Bytes>Read scratchpad data and verifyTXResetReset pulseRX<2 Data Bytes>Read scratchpad data and verifyTXResetReset pulseRXPresencePresence pulseTXCChIssue "Skip ROM" commandTXA5hValidation keyTXA5hValidation keyTXResetReset pulseRXPresencePresence pulseTXCChIssue "Skip ROM" commandTXA5hValidation keyTXResetReset pulseRXPresencePresence pulseTXCChIssue "Skip ROM" commandTXResetReset pulseRXPresencePresence pulseTXCOhIssue "Skip ROM" commandTXResetReset pulseRXPresencePresence pulseTXResetReset pulseRX<32 Bytes>Read EEPROM data pageTXResetReset pulseRXPresencePresence pulse	TX0FhIssue "Write Scratchpad" commandTX06hStart address = 06hTX<2 Data Bytes>Write 2 bytes of data to scratchpadTXResetReset pulseRXPresencePresence pulseTXCChIssue "Skip ROM" commandTXAAhIssue "Read Scratchpad" commandTX06hStart address = 06hRX<2 Data Bytes>Read scratchpad data and verifyTXResetReset pulseRX<2 Data Bytes>Read scratchpad data and verifyTXResetReset pulseRXPresencePresence pulseTXCChIssue "Skip ROM" commandTXA5hValidation keyTXA5hValidation keyTXResetReset pulseRXPresencePresence pulseTXCChIssue "Skip ROM" commandTXA5hValidation keyTXResetReset pulseRXPresencePresence pulseTXCChIssue "Skip ROM" commandTXResetReset pulseRXPresencePresence pulseTXCOhIssue "Skip ROM" commandTXResetReset pulseRXPresencePresence pulseTXResetReset pulseRX<32 Bytes>Read EEPROM data pageTXResetReset pulseRXPresencePresence pulse	TX TX TX TX RX TX RX TX RX TX RX TX RX TX RX TX RX RX RX RX RX RX RX	0Fh06h<2 Data Bytes>ResetPresenceCChAAh06h<2 Data Bytes>ResetPresenceCCh55h	Issue "Write Scratchpad" commandStart address = 06hWrite 2 bytes of data to scratchpadReset pulsePresence pulseIssue "Skip ROM" commandIssue "Read Scratchpad" commandStart address = 06hRead scratchpad data and verifyReset pulsePresence pulse
TX06hStart address = 06hTX<2 Data Bytes>Write 2 bytes of data to scratchpadTXResetReset pulseRXPresencePresence pulseTXCChIssue "Skip ROM" commandTXAAhIssue "Read Scratchpad" commandTXO6hStart address = 06hRX<2 Data Bytes>Read scratchpad data and verifyTXResetReset pulseRX<2 Data Bytes>Read scratchpad data and verifyTXResetReset pulseRXPresencePresence pulseTXCChIssue "Skip ROM" commandTXS5hIssue "Copy Scratchpad" commandTXA5hValidation keyTXResetReset pulseRXPresencePresence pulseTXCChIssue "Skip ROM" commandTXA5hValidation keyTXResetReset pulseRXPresencePresence pulseTXCChIssue "Skip ROM" commandTXA5hValidation keyTXResetReset pulseRXPresencePresence pulseTXCChIssue "Skip ROM" commandTXG0hStart address = 00hRX<32 Bytes>Read EEPROM data pageTXResetReset pulseRXPresencePresence pulse	TX06hStart address = 06hTX<2 Data Bytes>Write 2 bytes of data to scratchpadTXResetReset pulseRXPresencePresence pulseTXCChIssue "Skip ROM" commandTXAAhIssue "Read Scratchpad" commandTXO6hStart address = 06hRX<2 Data Bytes>Read scratchpad data and verifyTXResetReset pulseRX<2 Data Bytes>Read scratchpad data and verifyTXResetReset pulseRXPresencePresence pulseTXCChIssue "Skip ROM" commandTXS5hIssue "Copy Scratchpad" commandTXA5hValidation keyTXResetReset pulseRXPresencePresence pulseTXCChIssue "Skip ROM" commandTXA5hValidation keyTXResetReset pulseRXPresencePresence pulseTXCChIssue "Skip ROM" commandTXA5hValidation keyTXResetReset pulseRXPresencePresence pulseTXCChIssue "Skip ROM" commandTXG0hStart address = 00hRX<32 Bytes>Read EEPROM data pageTXResetReset pulseRXPresencePresence pulse	TX06hStart address = 06hTX<2 Data Bytes>Write 2 bytes of data to scratchpadTXResetReset pulseRXPresencePresence pulseTXCChIssue "Skip ROM" commandTXAAhIssue "Read Scratchpad" commandTXO6hStart address = 06hRX<2 Data Bytes>Read scratchpad data and verifyTXResetReset pulseRX<2 Data Bytes>Read scratchpad data and verifyTXResetReset pulseRXPresencePresence pulseTXCChIssue "Skip ROM" commandTXS5hIssue "Copy Scratchpad" commandTXA5hValidation keyTXResetReset pulseRXPresencePresence pulseTXCChIssue "Skip ROM" commandTXA5hValidation keyTXResetReset pulseRXPresencePresence pulseTXCChIssue "Skip ROM" commandTXResetReset pulseRXPresencePresence pulseTXCOhIssue "Skip ROM" commandTXGOhStart address = 00hRX<32 Bytes>Read EEPROM data pageTXResetReset pulseRXPresencePresence pulse	TX06hStart address = 06hTX<2 Data Bytes>Write 2 bytes of data to scratchpadTXResetReset pulseRXPresencePresence pulseTXCChIssue "Skip ROM" commandTXAAhIssue "Read Scratchpad" commandTXO6hStart address = 06hRX<2 Data Bytes>Read scratchpad data and verifyTXResetReset pulseRX<2 Data Bytes>Read scratchpad data and verifyTXResetReset pulseRXPresencePresence pulseTXCChIssue "Skip ROM" commandTXS5hIssue "Copy Scratchpad" commandTXA5hValidation keyTXResetReset pulseRXPresencePresence pulseTXCChIssue "Skip ROM" commandTXA5hValidation keyTXResetReset pulseRXPresencePresence pulseTXCChIssue "Skip ROM" commandTXResetReset pulseRXPresencePresence pulseTXCOhIssue "Skip ROM" commandTXGOhStart address = 00hRX<32 Bytes>Read EEPROM data pageTXResetReset pulseRXPresencePresence pulse	TX TX TX TX RX TX TX TX TX RX TX RX TX TX RX TX TX TX RX TX TX RX TX RX TX RX TX RX	06h<2 Data Bytes>ResetPresenceCChAAh06h<2 Data Bytes>ResetPresenceCCh55h	Start address = 06hWrite 2 bytes of data to scratchpadReset pulsePresence pulseIssue "Skip ROM" commandIssue "Read Scratchpad" commandStart address = 06hRead scratchpad data and verifyReset pulsePresence pulse
TX<2 Data Bytes>Write 2 bytes of data to scratchpadTXResetReset pulseRXPresencePresence pulseTXCChIssue "Skip ROM" commandTXAAhIssue "Read Scratchpad" commandTX06hStart address = 06hRX<2 Data Bytes>Read scratchpad data and verifyTXResetReset pulseRXPresencePresence pulseTXCChIssue "Skip ROM" commandTXResetReset pulseRXPresencePresence pulseTXCChIssue "Skip ROM" commandTXA5hValidation keyTXA5hValidation keyTXResetReset pulseRXPresencePresence pulseTXCChIssue "Skip ROM" commandTXA5hValidation keyTXResetReset pulseRXPresencePresence pulseTXCChIssue "Skip ROM" commandTXResetReset pulseRXPresencePresence pulseTXCChIssue "Skip ROM" commandTXO0hStart address = 00hRX<32 Bytes>Read EEPROM data pageTXResetReset pulseRXPresencePresence pulseRXPresencePresence pulse	TX<2 Data Bytes>Write 2 bytes of data to scratchpadTXResetReset pulseRXPresencePresence pulseTXCChIssue "Skip ROM" commandTXAAhIssue "Read Scratchpad" commandTX06hStart address = 06hRX<2 Data Bytes>Read scratchpad data and verifyTXResetReset pulseRXPresencePresence pulseTXCChIssue "Skip ROM" commandTXResetReset pulseRXPresencePresence pulseTXCChIssue "Skip ROM" commandTXA5hValidation keyTXA5hValidation keyTXResetReset pulseRXPresencePresence pulseTXCChIssue "Skip ROM" commandTXA5hValidation keyTXResetReset pulseRXPresencePresence pulseTXCChIssue "Skip ROM" commandTXResetReset pulseRXPresencePresence pulseTXCChIssue "Skip ROM" commandTXO0hStart address = 00hRX<32 Bytes>Read EEPROM data pageTXResetReset pulseRXPresencePresence pulseRXPresencePresence pulse	TX<2 Data Bytes>Write 2 bytes of data to scratchpadTXResetReset pulseRXPresencePresence pulseTXCChIssue "Skip ROM" commandTXAAhIssue "Read Scratchpad" commandTX06hStart address = 06hRX<2 Data Bytes>Read scratchpad data and verifyTXResetReset pulseRXPresencePresence pulseTXCChIssue "Skip ROM" commandTXResetReset pulseRXPresencePresence pulseTXCChIssue "Skip ROM" commandTXA5hValidation keyTXA5hValidation keyTXResetReset pulseRXPresencePresence pulseTXCChIssue "Skip ROM" commandTXA5hValidation keyTXResetReset pulseRXPresencePresence pulseTXCChIssue "Skip ROM" commandTXResetReset pulseRXPresencePresence pulseTXG0hStart address = 00hRX<32 Bytes>Read EEPROM data pageTXResetReset pulseRXPresencePresence pulse	TX<2 Data Bytes>Write 2 bytes of data to scratchpadTXResetReset pulseRXPresencePresence pulseTXCChIssue "Skip ROM" commandTXAAhIssue "Read Scratchpad" commandTX06hStart address = 06hRX<2 Data Bytes>Read scratchpad data and verifyTXResetReset pulseRXPresencePresence pulseTXCChIssue "Skip ROM" commandTXResetReset pulseRXPresencePresence pulseTXCChIssue "Skip ROM" commandTXA5hValidation keyTXA5hValidation keyTXResetReset pulseRXPresencePresence pulseTXCChIssue "Skip ROM" commandTXA5hValidation keyTXResetReset pulseRXPresencePresence pulseTXCChIssue "Skip ROM" commandTXResetReset pulseRXPresencePresence pulseTXG0hStart address = 00hRX<32 Bytes>Read EEPROM data pageTXResetReset pulseRXPresencePresence pulse	TX - RX - TX - RX - TX - RX - RX <td< td=""><td>2 Data Bytes> Reset Presence CCh AAh 06h <2 Data Bytes> Reset Presence CCh 55h</td><td>Write 2 bytes of data to scratchpadReset pulsePresence pulseIssue "Skip ROM" commandIssue "Read Scratchpad" commandStart address = 06hRead scratchpad data and verifyReset pulsePresence pulse</td></td<>	2 Data Bytes> Reset Presence CCh AAh 06h <2 Data Bytes> Reset Presence CCh 55h	Write 2 bytes of data to scratchpadReset pulsePresence pulseIssue "Skip ROM" commandIssue "Read Scratchpad" commandStart address = 06hRead scratchpad data and verifyReset pulsePresence pulse
TXResetReset pulseRXPresencePresence pulseTXCChIssue "Skip ROM" commandTXAAhIssue "Read Scratchpad" commandTX06hStart address = 06hRX<2 Data Bytes>Read scratchpad data and verifyTXResetReset pulseRXPresencePresence pulseTXCChIssue "Skip ROM" commandTXCChIssue "Skip ROM" commandTXS5hIssue "Copy Scratchpad" commandTXA5hValidation keyTX <data high="" line="">Data line must be above VPUPmin for tPROG.TXResetResetReset pulseRXPresencePresencePresence pulseTXCChIssue "Skip ROM" commandTXA5hValidation keyTXResetReset pulseRXPresencePresence pulseTXCOhIssue "Skip ROM" commandTXResetReset pulseTXO0hStart address = 00hRX<32 Bytes>Read EEPROM data pageTXResetReset pulseRXPresencePresenceReset pulseRXPresenceReset pulseRXPresencePresenceRXPresenceRXPresenceReset pulseRX</data>	TXResetReset pulseRXPresencePresence pulseTXCChIssue "Skip ROM" commandTXAAhIssue "Read Scratchpad" commandTX06hStart address = 06hRX<2 Data Bytes>Read scratchpad data and verifyTXResetReset pulseRXPresencePresence pulseTXCChIssue "Skip ROM" commandTXCChIssue "Skip ROM" commandTXS5hIssue "Copy Scratchpad" commandTXA5hValidation keyTX <data high="" line="">Data line must be above VPUPmin for tPROG.TXResetResetReset pulseRXPresencePresencePresence pulseTXCChIssue "Skip ROM" commandTXResetResetReset pulseRXPresencePresencePresence pulseTXG0hStart address = 00hRX<32 Bytes>Read EEPROM data pageTXResetResetReset pulseRXPresencePresenceResetReset pulseRX<32 Bytes>Read EEPROM data pageRXPresencePresencePresence pulse</data>	TXResetReset pulseRXPresencePresence pulseTXCChIssue "Skip ROM" commandTXAAhIssue "Read Scratchpad" commandTX06hStart address = 06hRX<2 Data Bytes>Read scratchpad data and verifyTXResetReset pulseRXPresencePresence pulseTXCChIssue "Skip ROM" commandTXCChIssue "Skip ROM" commandTXS5hIssue "Copy Scratchpad" commandTXA5hValidation keyTX <data high="" line="">Data line must be above VPUPmin for tPROG.TXResetResetReset pulseRXPresencePresencePresence pulseTXCChIssue "Skip ROM" commandTXA5hValidation keyTXResetReset pulseRXPresencePresence pulseTXCOhIssue "Skip ROM" commandTXResetReset pulseTXO0hStart address = 00hRX<32 Bytes>Read EEPROM data pageTXResetReset pulseRXPresencePresenceReset pulseRXPresenceReset pulseRXPresencePresenceRXPresenceReset pulseRXPresencePresence<t< td=""><td>TXResetReset pulseRXPresencePresence pulseTXCChIssue "Skip ROM" commandTXAAhIssue "Read Scratchpad" commandTX06hStart address = 06hRX<2 Data Bytes>Read scratchpad data and verifyTXResetReset pulseRXPresencePresence pulseTXCChIssue "Skip ROM" commandTXCChIssue "Skip ROM" commandTXS5hIssue "Copy Scratchpad" commandTXA5hValidation keyTX<data high="" line="">Data line must be above VPUPmin for tPROG.TXResetResetReset pulseRXPresencePresencePresence pulseTXCChIssue "Skip ROM" commandTXA5hValidation keyTXResetReset pulseRXPresencePresence pulseTXCOhIssue "Skip ROM" commandTXResetReset pulseTXO0hStart address = 00hRX<32 Bytes>Read EEPROM data pageTXResetReset pulseRXPresencePresenceReset pulseRXPresenceReset pulseRXPresencePresenceRXPresenceReset pulseRXPresencePresence<t< td=""><td>TX RX TX TX TX RX TX RX TX RX TX RX TX RX TX RX TX RX TX RX TX RX RX RX RX RX </td><td>ResetPresenceCChAAh06h<2 Data Bytes>ResetPresenceCCh55h</td><td>Reset pulsePresence pulseIssue "Skip ROM" commandIssue "Read Scratchpad" commandStart address = 06hRead scratchpad data and verifyReset pulsePresence pulse</td></t<></data></td></t<></data>	TXResetReset pulseRXPresencePresence pulseTXCChIssue "Skip ROM" commandTXAAhIssue "Read Scratchpad" commandTX06hStart address = 06hRX<2 Data Bytes>Read scratchpad data and verifyTXResetReset pulseRXPresencePresence pulseTXCChIssue "Skip ROM" commandTXCChIssue "Skip ROM" commandTXS5hIssue "Copy Scratchpad" commandTXA5hValidation keyTX <data high="" line="">Data line must be above VPUPmin for tPROG.TXResetResetReset pulseRXPresencePresencePresence pulseTXCChIssue "Skip ROM" commandTXA5hValidation keyTXResetReset pulseRXPresencePresence pulseTXCOhIssue "Skip ROM" commandTXResetReset pulseTXO0hStart address = 00hRX<32 Bytes>Read EEPROM data pageTXResetReset pulseRXPresencePresenceReset pulseRXPresenceReset pulseRXPresencePresenceRXPresenceReset pulseRXPresencePresence<t< td=""><td>TX RX TX TX TX RX TX RX TX RX TX RX TX RX TX RX TX RX TX RX TX RX RX RX RX RX </td><td>ResetPresenceCChAAh06h<2 Data Bytes>ResetPresenceCCh55h</td><td>Reset pulsePresence pulseIssue "Skip ROM" commandIssue "Read Scratchpad" commandStart address = 06hRead scratchpad data and verifyReset pulsePresence pulse</td></t<></data>	TX RX TX TX TX RX TX RX TX RX TX RX TX RX TX RX TX RX TX RX TX RX RX RX RX RX	ResetPresenceCChAAh06h<2 Data Bytes>ResetPresenceCCh55h	Reset pulsePresence pulseIssue "Skip ROM" commandIssue "Read Scratchpad" commandStart address = 06hRead scratchpad data and verifyReset pulsePresence pulse
RXPresencePresence pulseTXCChIssue "Skip ROM" commandTXAAhIssue "Read Scratchpad" commandTX06hStart address = 06hRX<2 Data Bytes>Read scratchpad data and verifyTXResetReset pulseRXPresencePresence pulseTXCChIssue "Skip ROM" commandTXS5hIssue "Copy Scratchpad" commandTXA5hValidation keyTXA5hValidation keyTXResetReset pulseRXPresencePresence pulseTXCChIssue "Skip ROM" commandTXCChIssue "Copy Scratchpad" commandTXA5hValidation keyTXCChIssue "Copy Scratchpad" commandTXResetReset pulseRXPresencePresence pulseTXCChIssue "Skip ROM" commandTXO0hStart address = 00hRX<32 Bytes>Read EEPROM data pageTXResetReset pulseRXPresencePresence pulse	RXPresencePresence pulseTXCChIssue "Skip ROM" commandTXAAhIssue "Read Scratchpad" commandTX06hStart address = 06hRX<2 Data Bytes>Read scratchpad data and verifyTXResetReset pulseRXPresencePresence pulseTXCChIssue "Skip ROM" commandTXS5hIssue "Copy Scratchpad" commandTXA5hValidation keyTXA5hValidation keyTXResetReset pulseRXPresencePresence pulseTXCChIssue "Skip ROM" commandTXA5hValidation keyTXResetReset pulseRXPresencePresence pulseTXCChIssue "Skip ROM" commandTXOthIssue "Skip ROM" commandTXCChIssue "Skip ROM" commandTXCChIssue "Read Memory" commandTXF0hIssue "Read Memory" commandTXOthStart address = 00hRX<32 Bytes>Read EEPROM data pageTXResetReset pulseRXPresencePresence pulse	RXPresencePresence pulseTXCChIssue "Skip ROM" commandTXAAhIssue "Read Scratchpad" commandTX06hStart address = 06hRX<2 Data Bytes>Read scratchpad data and verifyTXResetReset pulseRXPresencePresence pulseTXCChIssue "Skip ROM" commandTXS5hIssue "Copy Scratchpad" commandTXA5hValidation keyTXA5hValidation keyTXResetReset pulseRXPresencePresence pulseTXCChIssue "Skip ROM" commandTXCChIssue "Skip ROM" commandTXFohData line must be above VPUPmin for tPROG.TXResetReset pulseRXPresencePresence pulseTXCChIssue "Skip ROM" commandTXO0hStart address = 00hRX<32 Bytes>Read EEPROM data pageTXResetReset pulseRXPresencePresence pulse	RXPresencePresence pulseTXCChIssue "Skip ROM" commandTXAAhIssue "Read Scratchpad" commandTX06hStart address = 06hRX<2 Data Bytes>Read scratchpad data and verifyTXResetReset pulseRXPresencePresence pulseTXCChIssue "Skip ROM" commandTXS5hIssue "Copy Scratchpad" commandTXA5hValidation keyTXA5hValidation keyTXResetReset pulseRXPresencePresence pulseTXCChIssue "Skip ROM" commandTXCChIssue "Skip ROM" commandTXFohData line must be above VPUPmin for tPROG.TXResetReset pulseRXPresencePresence pulseTXCChIssue "Skip ROM" commandTXO0hStart address = 00hRX<32 Bytes>Read EEPROM data pageTXResetReset pulseRXPresencePresence pulse	RX TX TX TX RX TX RX TX RX TX RX TX RX TX RX TX RX TX RX RX RX RX	Presence CCh AAh 06h <2 Data Bytes> Reset Presence CCh 55h	Presence pulseIssue "Skip ROM" commandIssue "Read Scratchpad" commandStart address = 06hRead scratchpad data and verifyReset pulsePresence pulse
TXCChIssue "Skip ROM" commandTXAAhIssue "Read Scratchpad" commandTX06hStart address = 06hRX<2 Data Bytes>Read scratchpad data and verifyTXResetReset pulseRXPresencePresence pulseTXCChIssue "Skip ROM" commandTX55hIssue "Copy Scratchpad" commandTXA5hValidation keyTXA5hValidation keyTXResetReset pulseRXPresencePresence pulseTXCChIssue "Skip ROM" commandTXCChIssue "Skip ROM" commandTXResetReset pulseRXPresencePresence pulseTXCChIssue "Skip ROM" commandTXO0hStart address = 00hRX<32 Bytes>Read EEPROM data pageTXResetReset pulseRXPresencePresence pulse	TXCChIssue "Skip ROM" commandTXAAhIssue "Read Scratchpad" commandTX06hStart address = 06hRX<2 Data Bytes>Read scratchpad data and verifyTXResetReset pulseRXPresencePresence pulseTXCChIssue "Skip ROM" commandTX55hIssue "Copy Scratchpad" commandTXA5hValidation keyTX <a5h< td="">Validation keyTXResetReset pulseRXPresencePresence pulseTXCChIssue "Skip ROM" commandTXCChIssue "Skip ROM" commandTXCChIssue "Skip ROM" commandTXResetReset pulseRXPresencePresence pulseTXCChIssue "Skip ROM" commandTX00hStart address = 00hRX<32 Bytes>Read EEPROM data pageTXResetReset pulseRXPresencePresence pulse</a5h<>	TXCChIssue "Skip ROM" commandTXAAhIssue "Read Scratchpad" commandTX06hStart address = 06hRX<2 Data Bytes>Read scratchpad data and verifyTXResetReset pulseRXPresencePresence pulseTXCChIssue "Skip ROM" commandTX55hIssue "Copy Scratchpad" commandTXA5hValidation keyTXA5hValidation keyTXResetReset pulseRXPresencePresence pulseTXCChIssue "Skip ROM" commandTXCChIssue "Skip ROM" commandTXResetReset pulseRXPresencePresence pulseTXCChIssue "Skip ROM" commandTXO0hStart address = 00hRX<32 Bytes>Read EEPROM data pageTXResetReset pulseRXPresencePresence pulse	TXCChIssue "Skip ROM" commandTXAAhIssue "Read Scratchpad" commandTX06hStart address = 06hRX<2 Data Bytes>Read scratchpad data and verifyTXResetReset pulseRXPresencePresence pulseTXCChIssue "Skip ROM" commandTX55hIssue "Copy Scratchpad" commandTXA5hValidation keyTXA5hValidation keyTXResetReset pulseRXPresencePresence pulseTXCChIssue "Skip ROM" commandTXCChIssue "Skip ROM" commandTXResetReset pulseRXPresencePresence pulseTXCChIssue "Skip ROM" commandTXO0hStart address = 00hRX<32 Bytes>Read EEPROM data pageTXResetReset pulseRXPresencePresence pulse	TX TX TX RX TX RX TX RX TX RX TX RX TX RX TX RX TX RX RX RX RX	CCh AAh 06h <2 Data Bytes> Reset Presence CCh 55h	Issue "Skip ROM" commandIssue "Read Scratchpad" commandStart address = 06hRead scratchpad data and verifyReset pulsePresence pulse
TXAAhIssue "Read Scratchpad" commandTX06hStart address = 06hRX<2 Data Bytes>Read scratchpad data and verifyTXResetReset pulseRXPresencePresence pulseTXCChIssue "Skip ROM" commandTX55hIssue "Copy Scratchpad" commandTXA5hValidation keyTX <data high="" line="">Data line must be above VPUPmin for tPROG.TXResetReset pulseRXPresencePresence pulseTXCChIssue "Skip ROM" commandTX<data high="" line="">Data line must be above VPUPmin for tPROG.TXResetReset pulseRXPresencePresence pulseTXCChIssue "Skip ROM" commandTX00hStart address = 00hRX<32 Bytes>Read EEPROM data pageTXResetReset pulseRXPresencePresence pulse</data></data>	TXAAhIssue "Read Scratchpad" commandTX06hStart address = 06hRX<2 Data Bytes>Read scratchpad data and verifyTXResetReset pulseRXPresencePresence pulseTXCChIssue "Skip ROM" commandTX55hIssue "Copy Scratchpad" commandTXA5hValidation keyTX <data high="" line="">Data line must be above VPUPmin for tPROG.TXResetReset pulseRXPresencePresence pulseTXCChIssue "Skip ROM" commandTX<data high="" line="">Data line must be above VPUPmin for tPROG.TXResetReset pulseRXPresencePresence pulseTXCChIssue "Skip ROM" commandTX00hStart address = 00hRX<32 Bytes>Read EEPROM data pageTXResetReset pulseRXPresencePresence pulse</data></data>	TXAAhIssue "Read Scratchpad" commandTX06hStart address = 06hRX<2 Data Bytes>Read scratchpad data and verifyTXResetReset pulseRXPresencePresence pulseTXCChIssue "Skip ROM" commandTX55hIssue "Copy Scratchpad" commandTXA5hValidation keyTX <data high="" line="">Data line must be above VPUPmin for tPROG.TXResetReset pulseRXPresencePresence pulseTXCChIssue "Skip ROM" commandTX<data high="" line="">Data line must be above VPUPmin for tPROG.TXResetReset pulseRXPresencePresence pulseTXCChIssue "Skip ROM" commandTX00hStart address = 00hRX<32 Bytes>Read EEPROM data pageTXResetReset pulseRXPresencePresence pulse</data></data>	TXAAhIssue "Read Scratchpad" commandTX06hStart address = 06hRX<2 Data Bytes>Read scratchpad data and verifyTXResetReset pulseRXPresencePresence pulseTXCChIssue "Skip ROM" commandTX55hIssue "Copy Scratchpad" commandTXA5hValidation keyTX <data high="" line="">Data line must be above VPUPmin for tPROG.TXResetReset pulseRXPresencePresence pulseTXCChIssue "Skip ROM" commandTX<data high="" line="">Data line must be above VPUPmin for tPROG.TXResetReset pulseRXPresencePresence pulseTXCChIssue "Skip ROM" commandTX00hStart address = 00hRX<32 Bytes>Read EEPROM data pageTXResetReset pulseRXPresencePresence pulse</data></data>	TX TX RX TX RX TX RX TX RX TX RX TX RX RX RX	AAh 06h <2 Data Bytes> Reset Presence CCh 55h	Issue "Read Scratchpad" command Start address = 06h Read scratchpad data and verify Reset pulse Presence pulse
TX06hStart address = 06hRX<2 Data Bytes>Read scratchpad data and verifyTXResetReset pulseRXPresencePresence pulseTXCChIssue "Skip ROM" commandTX55hIssue "Copy Scratchpad" commandTXA5hValidation keyTX <data high="" line="">Data line must be above V_{PUPmin} for t_{PROG}.TXResetReset pulseRXPresencePresence pulseTXCChIssue "Skip ROM" commandTXResetReset pulseRXPresencePresence pulseTXCChIssue "Skip ROM" commandTXO0hStart address = 00hRX<32 Bytes>Read EEPROM data pageTXResetReset pulseRXPresencePresence pulse</data>	TX06hStart address = 06hRX<2 Data Bytes>Read scratchpad data and verifyTXResetReset pulseRXPresencePresence pulseTXCChIssue "Skip ROM" commandTX55hIssue "Copy Scratchpad" commandTXA5hValidation keyTX <data high="" line="">Data line must be above V_{PUPmin} for t_{PROG}.TXResetReset pulseRXPresencePresence pulseTXCChIssue "Skip ROM" commandTXResetReset pulseRXPresencePresence pulseTXCChIssue "Skip ROM" commandTXO0hStart address = 00hRX<32 Bytes>Read EEPROM data pageTXResetReset pulseRXPresencePresence pulse</data>	TX06hStart address = 06hRX<2 Data Bytes>Read scratchpad data and verifyTXResetReset pulseRXPresencePresence pulseTXCChIssue "Skip ROM" commandTX55hIssue "Copy Scratchpad" commandTXA5hValidation keyTX <data high="" line="">Data line must be above V_{PUPmin} for t_{PROG}.TXResetReset pulseRXPresencePresence pulseTXCChIssue "Skip ROM" commandTXResetReset pulseRXPresencePresence pulseTXCChIssue "Skip ROM" commandTXO0hStart address = 00hRX<32 Bytes>Read EEPROM data pageTXResetReset pulseRXPresencePresence pulse</data>	TX06hStart address = 06hRX<2 Data Bytes>Read scratchpad data and verifyTXResetReset pulseRXPresencePresence pulseTXCChIssue "Skip ROM" commandTX55hIssue "Copy Scratchpad" commandTXA5hValidation keyTX <data high="" line="">Data line must be above V_{PUPmin} for t_{PROG}.TXResetReset pulseRXPresencePresence pulseTXCChIssue "Skip ROM" commandTXResetReset pulseRXPresencePresence pulseTXCChIssue "Skip ROM" commandTXO0hStart address = 00hRX<32 Bytes>Read EEPROM data pageTXResetReset pulseRXPresencePresence pulse</data>	TX RX TX RX TX RX TX RX TX RX TX RX RX RX RX	06h <2 Data Bytes> Reset Presence CCh 55h	Start address = 06hRead scratchpad data and verifyReset pulsePresence pulse
RX<2 Data Bytes>Read scratchpad data and verifyTXResetReset pulseRXPresencePresence pulseTXCChIssue "Skip ROM" commandTX55hIssue "Copy Scratchpad" commandTXA5hValidation keyTX <data high="" line="">Data line must be above VPUPmin for tPROG.TXResetResetReset pulseRXPresencePresencePresence pulseTXCChIssue "Skip ROM" commandTXF0hIssue "Skip ROM" commandTX00hStart address = 00hRX<32 Bytes>Read EEPROM data pageTXResetResetReset pulseRXPresencePresenceRX<t< td=""><td>RX<2 Data Bytes>Read scratchpad data and verifyTXResetReset pulseRXPresencePresence pulseTXCChIssue "Skip ROM" commandTX55hIssue "Copy Scratchpad" commandTXA5hValidation keyTX<data high="" line="">Data line must be above VPUPmin for tPROG.TXResetRSPresencePresencePresence pulseTXCChIssue "Skip ROM" commandTXPresenceRXPresenceTXCChIssue "Skip ROM" commandTXF0hIssue "Skip ROM" commandTX00hStart address = 00hRX<32 Bytes>Read EEPROM data pageTXResetResetReset pulseRXPresencePresencePresence pulse</data></td><td>RX<2 Data Bytes>Read scratchpad data and verifyTXResetReset pulseRXPresencePresence pulseTXCChIssue "Skip ROM" commandTX55hIssue "Copy Scratchpad" commandTXA5hValidation keyTX<data high="" line="">Data line must be above VPUPmin for tPROG.TXResetResetReset pulseRXPresencePresencePresence pulseTXCChIssue "Skip ROM" commandTXF0hIssue "Skip ROM" commandTX00hStart address = 00hRX<32 Bytes>Read EEPROM data pageTXResetResetReset pulseRXPresencePresenceRXPresenceRXPresenceRXPresenceRXPresencePresence pulse</data></td><td>RX<2 Data Bytes>Read scratchpad data and verifyTXResetReset pulseRXPresencePresence pulseTXCChIssue "Skip ROM" commandTX55hIssue "Copy Scratchpad" commandTXA5hValidation keyTX<data high="" line="">Data line must be above VPUPmin for tPROG.TXResetReset pulseRXPresencePresence pulseTXCChIssue "Skip ROM" commandTXResetReset pulseRXPresencePresence pulseTXCChIssue "Skip ROM" commandTX00hStart address = 00hRX<32 Bytes>Read EEPROM data pageTXResetReset pulseRXPresencePresence pulse</data></td><td>RXTXRXTXTXTXTXTXTXTXRXTXTXRXTXRXTXRXRXRXRXRXRXRX</td><td><2 Data Bytes> Reset Presence CCh 55h</td><td>Read scratchpad data and verify Reset pulse Presence pulse</td></t<></data>	RX<2 Data Bytes>Read scratchpad data and verifyTXResetReset pulseRXPresencePresence pulseTXCChIssue "Skip ROM" commandTX55hIssue "Copy Scratchpad" commandTXA5hValidation keyTX <data high="" line="">Data line must be above VPUPmin for tPROG.TXResetRSPresencePresencePresence pulseTXCChIssue "Skip ROM" commandTXPresenceRXPresenceTXCChIssue "Skip ROM" commandTXF0hIssue "Skip ROM" commandTX00hStart address = 00hRX<32 Bytes>Read EEPROM data pageTXResetResetReset pulseRXPresencePresencePresence pulse</data>	RX<2 Data Bytes>Read scratchpad data and verifyTXResetReset pulseRXPresencePresence pulseTXCChIssue "Skip ROM" commandTX55hIssue "Copy Scratchpad" commandTXA5hValidation keyTX <data high="" line="">Data line must be above VPUPmin for tPROG.TXResetResetReset pulseRXPresencePresencePresence pulseTXCChIssue "Skip ROM" commandTXF0hIssue "Skip ROM" commandTX00hStart address = 00hRX<32 Bytes>Read EEPROM data pageTXResetResetReset pulseRXPresencePresenceRXPresenceRXPresenceRXPresenceRXPresencePresence pulse</data>	RX<2 Data Bytes>Read scratchpad data and verifyTXResetReset pulseRXPresencePresence pulseTXCChIssue "Skip ROM" commandTX55hIssue "Copy Scratchpad" commandTXA5hValidation keyTX <data high="" line="">Data line must be above VPUPmin for tPROG.TXResetReset pulseRXPresencePresence pulseTXCChIssue "Skip ROM" commandTXResetReset pulseRXPresencePresence pulseTXCChIssue "Skip ROM" commandTX00hStart address = 00hRX<32 Bytes>Read EEPROM data pageTXResetReset pulseRXPresencePresence pulse</data>	RXTXRXTXTXTXTXTXTXTXRXTXTXRXTXRXTXRXRXRXRXRXRXRX	<2 Data Bytes> Reset Presence CCh 55h	Read scratchpad data and verify Reset pulse Presence pulse
TXResetReset pulseRXPresencePresence pulseTXCChIssue "Skip ROM" commandTX55hIssue "Copy Scratchpad" commandTXA5hValidation keyTX <data high="" line="">Data line must be above VPUPmin for tPROG.TXResetReset pulseRXPresencePresence pulseTXCChIssue "Skip ROM" commandTXResetReset pulseTXOthIssue "Skip ROM" commandTXF0hIssue "Skip ROM" commandTXF0hIssue "Read Memory" commandTX00hStart address = 00hRX<32 Bytes>Read EEPROM data pageTXResetReset pulseRXPresencePresence pulse</data>	TXResetReset pulseRXPresencePresence pulseTXCChIssue "Skip ROM" commandTXS5hIssue "Copy Scratchpad" commandTXA5hValidation keyTX <data high="" line="">Data line must be above VPUPmin for tPROG.TXResetReset pulseRXPresencePresence pulseTXCChIssue "Skip ROM" commandTXResetReset pulseTXOChIssue "Skip ROM" commandTXF0hIssue "Read Memory" commandTX00hStart address = 00hRX<32 Bytes>Read EEPROM data pageTXResetReset pulseRXPresencePresence pulse</data>	TXResetReset pulseRXPresencePresence pulseTXCChIssue "Skip ROM" commandTX55hIssue "Copy Scratchpad" commandTXA5hValidation keyTX <data high="" line="">Data line must be above VPUPmin for tPROG.TXResetReset pulseRXPresencePresence pulseTXCChIssue "Skip ROM" commandTXCChIssue "Skip ROM" commandTXPresencePresence pulseTXO0hStart address = 00hRX<32 Bytes>Read EEPROM data pageTXResetReset pulseRXPresencePresence pulse</data>	TXResetReset pulseRXPresencePresence pulseTXCChIssue "Skip ROM" commandTX55hIssue "Copy Scratchpad" commandTXA5hValidation keyTX <data high="" line="">Data line must be above VPUPmin for tPROG.TXResetReset pulseRXPresencePresence pulseTXCChIssue "Skip ROM" commandTXCChIssue "Skip ROM" commandTXPresencePresence pulseTXO0hStart address = 00hRX<32 Bytes>Read EEPROM data pageTXResetReset pulseRXPresencePresence pulse</data>	TX RX TX TX TX TX TX TX TX TX RX TX TX RX TX RX TX RX TX RX RX RX RX RX	Reset Presence CCh 55h	Reset pulse Presence pulse
RXPresencePresence pulseTXCChIssue "Skip ROM" commandTX55hIssue "Copy Scratchpad" commandTXA5hValidation keyTX <data high="" line="">Data line must be above VPUPmin for tPROG.TXResetReset pulseRXPresencePresence pulseTXCChIssue "Skip ROM" commandTXCChIssue "Skip ROM" commandTXF0hIssue "Read Memory" commandTX00hStart address = 00hRX<32 Bytes>Read EEPROM data pageTXResetReset pulseRXPresencePresence pulse</data>	RXPresencePresence pulseTXCChIssue "Skip ROM" commandTX55hIssue "Copy Scratchpad" commandTXA5hValidation keyTX <data high="" line="">Data line must be above V_{PUPmin} for t_{PROG}.TXResetReset pulseRXPresencePresence pulseTXCChIssue "Skip ROM" commandTXCChIssue "Skip ROM" commandTXOhStart address = 00hRX<32 Bytes>Read EEPROM data pageTXResetReset pulseRXPresencePresence pulse</data>	RXPresencePresence pulseTXCChIssue "Skip ROM" commandTX55hIssue "Copy Scratchpad" commandTXA5hValidation keyTX <data high="" line="">Data line must be above VPUPmin for tPROG.TXResetReset pulseRXPresencePresence pulseTXCChIssue "Skip ROM" commandTXCChIssue "Skip ROM" commandTXF0hIssue "Read Memory" commandTX00hStart address = 00hRX<32 Bytes>Read EEPROM data pageTXResetReset pulseRXPresencePresence pulse</data>	RXPresencePresence pulseTXCChIssue "Skip ROM" commandTX55hIssue "Copy Scratchpad" commandTXA5hValidation keyTX <data high="" line="">Data line must be above VPUPmin for tPROG.TXResetReset pulseRXPresencePresence pulseTXCChIssue "Skip ROM" commandTXCChIssue "Skip ROM" commandTXF0hIssue "Read Memory" commandTX00hStart address = 00hRX<32 Bytes>Read EEPROM data pageTXResetReset pulseRXPresencePresence pulse</data>	RX TX TX TX TX TX RX TX RX TX RX TX RX TX RX RX RX RX RX RX RX	Presence CCh 55h	Presence pulse
TXCChIssue "Skip ROM" commandTX55hIssue "Copy Scratchpad" commandTXA5hValidation keyTX <data high="" line="">Data line must be above VPUPmin for tPROG.TXResetReset pulseRXPresencePresence pulseTXCChIssue "Skip ROM" commandTXF0hIssue "Read Memory" commandTX00hStart address = 00hRX<32 Bytes>Read EEPROM data pageTXResetReset pulseRXPresencePresence pulse</data>	TXCChIssue "Skip ROM" commandTX55hIssue "Copy Scratchpad" commandTXA5hValidation keyTX <data high="" line="">Data line must be above VPUPmin for tPROG.TXResetReset pulseRXPresencePresence pulseTXCChIssue "Skip ROM" commandTXF0hIssue "Read Memory" commandTX00hStart address = 00hRX<32 Bytes>Read EEPROM data pageTXResetReset pulseRXPresencePresence pulse</data>	TXCChIssue "Skip ROM" commandTX55hIssue "Copy Scratchpad" commandTXA5hValidation keyTX <data high="" line="">Data line must be above VPUPmin for tPROG.TXResetReset pulseRXPresencePresence pulseTXCChIssue "Skip ROM" commandTXF0hIssue "Read Memory" commandTX00hStart address = 00hRX<32 Bytes>Read EEPROM data pageTXResetReset pulseRXPresencePresence pulse</data>	TXCChIssue "Skip ROM" commandTX55hIssue "Copy Scratchpad" commandTXA5hValidation keyTX <data high="" line="">Data line must be above VPUPmin for tPROG.TXResetReset pulseRXPresencePresence pulseTXCChIssue "Skip ROM" commandTXF0hIssue "Read Memory" commandTX00hStart address = 00hRX<32 Bytes>Read EEPROM data pageTXResetReset pulseRXPresencePresence pulse</data>	TX TX TX TX TX RX TX RX TX RX TX RX TX RX TX RX RX RX RX RX RX	CCh 55h	
TXCChIssue "Skip ROM" commandTX55hIssue "Copy Scratchpad" commandTXA5hValidation keyTX <data high="" line="">Data line must be above VPUPmin for tPROG.TXResetReset pulseRXPresencePresence pulseTXCChIssue "Skip ROM" commandTXF0hIssue "Read Memory" commandTX00hStart address = 00hRX<32 Bytes>Read EEPROM data pageTXResetReset pulseRXPresencePresence pulse</data>	TXCChIssue "Skip ROM" commandTX55hIssue "Copy Scratchpad" commandTXA5hValidation keyTX <data high="" line="">Data line must be above VPUPmin for tPROG.TXResetReset pulseRXPresencePresence pulseTXCChIssue "Skip ROM" commandTXF0hIssue "Read Memory" commandTX00hStart address = 00hRX<32 Bytes>Read EEPROM data pageTXResetReset pulseRXPresencePresence pulse</data>	TXCChIssue "Skip ROM" commandTX55hIssue "Copy Scratchpad" commandTXA5hValidation keyTX <data high="" line="">Data line must be above VPUPmin for tPROG.TXResetReset pulseRXPresencePresence pulseTXCChIssue "Skip ROM" commandTXF0hIssue "Read Memory" commandTX00hStart address = 00hRX<32 Bytes>Read EEPROM data pageTXResetReset pulseRXPresencePresence pulse</data>	TXCChIssue "Skip ROM" commandTX55hIssue "Copy Scratchpad" commandTXA5hValidation keyTX <data high="" line="">Data line must be above VPUPmin for tPROG.TXResetReset pulseRXPresencePresence pulseTXCChIssue "Skip ROM" commandTXF0hIssue "Read Memory" commandTX00hStart address = 00hRX<32 Bytes>Read EEPROM data pageTXResetReset pulseRXPresencePresence pulse</data>	TX TX TX TX RX TX TX TX TX TX TX TX RX TX RX RX RX RX RX	CCh 55h	
TX55hIssue "Copy Scratchpad" commandTXA5hValidation keyTX <data high="" line="">Data line must be above VPUPmin for tPROG.TXResetReset pulseRXPresencePresence pulseTXCChIssue "Skip ROM" commandTXF0hIssue "Read Memory" commandTX00hStart address = 00hRX<32 Bytes>Read EEPROM data pageTXResetReset pulseRXPresencePresence pulse</data>	TX55hIssue "Copy Scratchpad" commandTXA5hValidation keyTX <data high="" line="">Data line must be above VPUPmin for tPROG.TXResetReset pulseRXPresencePresence pulseTXCChIssue "Skip ROM" commandTXF0hIssue "Read Memory" commandTX00hStart address = 00hRX<32 Bytes>Read EEPROM data pageTXResetReset pulseRXPresencePresence pulse</data>	TX55hIssue "Copy Scratchpad" commandTXA5hValidation keyTX <data high="" line="">Data line must be above VPUPmin for tPROG.TXResetReset pulseRXPresencePresence pulseTXCChIssue "Skip ROM" commandTXF0hIssue "Read Memory" commandTX00hStart address = 00hRX<32 Bytes>Read EEPROM data pageTXResetReset pulseRXPresencePresence pulse</data>	TX55hIssue "Copy Scratchpad" commandTXA5hValidation keyTX <data high="" line="">Data line must be above VPUPmin for tPROG.TXResetReset pulseRXPresencePresence pulseTXCChIssue "Skip ROM" commandTXF0hIssue "Read Memory" commandTX00hStart address = 00hRX<32 Bytes>Read EEPROM data pageTXResetReset pulseRXPresencePresence pulse</data>	TX TX TX RX TX TX TX TX RX TX RX RX RX RX		Issue "Skip ROM" command
TXA5hValidation keyTX <data high="" line="">Data line must be above VPUPmin for tPROG.TXResetReset pulseRXPresencePresence pulseTXCChIssue "Skip ROM" commandTXF0hIssue "Read Memory" commandTX00hStart address = 00hRX<32 Bytes>Read EEPROM data pageTXResetReset pulseRXPresencePresence pulse</data>	TXA5hValidation keyTX <data high="" line="">Data line must be above VPUPmin for tPROG.TXResetReset pulseRXPresencePresence pulseTXCChIssue "Skip ROM" commandTXF0hIssue "Read Memory" commandTX00hStart address = 00hRX<32 Bytes>Read EEPROM data pageTXResetReset pulseRXPresencePresence pulse</data>	TXA5hValidation keyTX <data high="" line="">Data line must be above VPUPmin for tPROG.TXResetReset pulseRXPresencePresence pulseTXCChIssue "Skip ROM" commandTXF0hIssue "Read Memory" commandTX00hStart address = 00hRX<32 Bytes>Read EEPROM data pageTXResetReset pulseRXPresencePresence pulse</data>	TXA5hValidation keyTX <data high="" line="">Data line must be above VPUPmin for tPROG.TXResetReset pulseRXPresencePresence pulseTXCChIssue "Skip ROM" commandTXF0hIssue "Read Memory" commandTX00hStart address = 00hRX<32 Bytes>Read EEPROM data pageTXResetReset pulseRXPresencePresence pulse</data>	TX<TXRXTXTXTXRXTXRXRXRX	•	
TXResetReset pulseRXPresencePresence pulseTXCChIssue "Skip ROM" commandTXF0hIssue "Read Memory" commandTX00hStart address = 00hRX<32 Bytes>Read EEPROM data pageTXResetReset pulseRXPresencePresence pulse	TXResetReset pulseRXPresencePresence pulseTXCChIssue "Skip ROM" commandTXF0hIssue "Read Memory" commandTX00hStart address = 00hRX<32 Bytes>Read EEPROM data pageTXResetReset pulseRXPresencePresence pulse	TXResetReset pulseRXPresencePresence pulseTXCChIssue "Skip ROM" commandTXF0hIssue "Read Memory" commandTX00hStart address = 00hRX<32 Bytes>Read EEPROM data pageTXResetReset pulseRXPresencePresence pulse	TXResetReset pulseRXPresencePresence pulseTXCChIssue "Skip ROM" commandTXF0hIssue "Read Memory" commandTX00hStart address = 00hRX<32 Bytes>Read EEPROM data pageTXResetReset pulseRXPresencePresence pulse	TX RX TX TX TX RX TX RX RX	A5h	
TXResetReset pulseRXPresencePresence pulseTXCChIssue "Skip ROM" commandTXF0hIssue "Read Memory" commandTX00hStart address = 00hRX<32 Bytes>Read EEPROM data pageTXResetReset pulseRXPresencePresence pulse	TXResetReset pulseRXPresencePresence pulseTXCChIssue "Skip ROM" commandTXF0hIssue "Read Memory" commandTX00hStart address = 00hRX<32 Bytes>Read EEPROM data pageTXResetReset pulseRXPresencePresence pulse	TXResetReset pulseRXPresencePresence pulseTXCChIssue "Skip ROM" commandTXF0hIssue "Read Memory" commandTX00hStart address = 00hRX<32 Bytes>Read EEPROM data pageTXResetReset pulseRXPresencePresence pulse	TXResetReset pulseRXPresencePresence pulseTXCChIssue "Skip ROM" commandTXF0hIssue "Read Memory" commandTX00hStart address = 00hRX<32 Bytes>Read EEPROM data pageTXResetReset pulseRXPresencePresence pulse	TX RX TX TX TX RX TX RX RX	Data Line High>	Data line must be above V _{PUPmin} for t _{PROG} .
RXPresencePresence pulseTXCChIssue "Skip ROM" commandTXF0hIssue "Read Memory" commandTX00hStart address = 00hRX<32 Bytes>Read EEPROM data pageTXResetReset pulseRXPresencePresence pulse	RXPresencePresence pulseTXCChIssue "Skip ROM" commandTXF0hIssue "Read Memory" commandTX00hStart address = 00hRX<32 Bytes>Read EEPROM data pageTXResetReset pulseRXPresencePresence pulse	RXPresencePresence pulseTXCChIssue "Skip ROM" commandTXF0hIssue "Read Memory" commandTX00hStart address = 00hRX<32 Bytes>Read EEPROM data pageTXResetReset pulseRXPresencePresence pulse	RXPresencePresence pulseTXCChIssue "Skip ROM" commandTXF0hIssue "Read Memory" commandTX00hStart address = 00hRX<32 Bytes>Read EEPROM data pageTXResetReset pulseRXPresencePresence pulse	TX TX TX RX TX RX RX		
TXCChIssue "Skip ROM" commandTXF0hIssue "Read Memory" commandTX00hStart address = 00hRX<32 Bytes>Read EEPROM data pageTXResetReset pulseRXPresencePresence pulse	TXCChIssue "Skip ROM" commandTXF0hIssue "Read Memory" commandTX00hStart address = 00hRX<32 Bytes>Read EEPROM data pageTXResetReset pulseRXPresencePresence pulse	TXCChIssue "Skip ROM" commandTXF0hIssue "Read Memory" commandTX00hStart address = 00hRX<32 Bytes>Read EEPROM data pageTXResetReset pulseRXPresencePresence pulse	TXCChIssue "Skip ROM" commandTXF0hIssue "Read Memory" commandTX00hStart address = 00hRX<32 Bytes>Read EEPROM data pageTXResetReset pulseRXPresencePresence pulse	TX TX RX TX RX RX	Presence	
TXF0hIssue "Read Memory" commandTX00hStart address = 00hRX<32 Bytes>Read EEPROM data pageTXResetReset pulseRXPresencePresence pulse	TXF0hIssue "Read Memory" commandTX00hStart address = 00hRX<32 Bytes>Read EEPROM data pageTXResetReset pulseRXPresencePresence pulse	TXF0hIssue "Read Memory" commandTX00hStart address = 00hRX<32 Bytes>Read EEPROM data pageTXResetReset pulseRXPresencePresence pulse	TXF0hIssue "Read Memory" commandTX00hStart address = 00hRX<32 Bytes>Read EEPROM data pageTXResetReset pulseRXPresencePresence pulse	TX RX TX RX	CCh	
TX00hStart address = 00hRX<32 Bytes>Read EEPROM data pageTXResetReset pulseRXPresencePresence pulse	TX00hStart address = 00hRX<32 Bytes>Read EEPROM data pageTXResetReset pulseRXPresencePresence pulse	TX00hStart address = 00hRX<32 Bytes>Read EEPROM data pageTXResetReset pulseRXPresencePresence pulse	TX00hStart address = 00hRX<32 Bytes>Read EEPROM data pageTXResetReset pulseRXPresencePresence pulse	RX TX RX	F0h	
TXResetReset pulseRXPresencePresence pulse	TXResetReset pulseRXPresencePresence pulse	TXResetReset pulseRXPresencePresence pulse	TXResetReset pulseRXPresencePresence pulse	TX RX	00h	
TX Reset Reset pulse RX Presence Presence pulse	TX Reset Reset pulse RX Presence Presence pulse	TXResetReset pulseRXPresencePresence pulse	TXResetReset pulseRXPresencePresence pulse	RX	<32 Bytes>	Read EEPROM data page
RX Presence Presence pulse	RX Presence Presence pulse	RX Presence Presence pulse	RX Presence Presence pulse			10
						1

ABSOLUTE MAXIMUM RATINGS

Voltage Range on DATA to Ground
DATA Sink Current
Operating Temperature Range
Junction Temperature
Storage Temperature Range
Lead Temperature (soldering, 10s)
Soldering Temperature (reflow)
TSOC
TO-92

+260°C +250°C

-0.5V to +6.0V

-40°C to +85°C

-55°C to +125°C

20mA

+150°C

+300°C

Stresses beyond those listed under "Absolute Maximum Ratings" may cause permanent damage to the device. These are stress ratings only, and functional operation of the device at these or any other conditions beyond those indicated in the operational sections of the specifications is not implied. Exposure to the absolute maximum rating conditions for extended periods may affect device reliability.

ELECTRICAL CHARACTERISTICS

$\frac{T_A = -40^{\circ}C \text{ to } +85^{\circ}C,}{PARAMETER}$	SYMBOL	CONDITIONS	MIN	TYP MAX	UNITS
		CONDITIONS	MIIN	IYP MAX	UNIIS
DATA PIN GENERA				5.25	17
1-Wire Pullup Voltage	V _{PUP}	(Notes 2)	2.8	5.25	V
1-Wire Pullup Resistance	R _{PUP}	(Notes 2, 3)	-0.3	2.2	kΩ
Input Capacitance	C _{IO}	(Notes 4, 5)	0.05	1000	pF
Input Load Current	IL	DATA pin at V _{PUP}	0.05	15	μΑ
High-to-Low Switching Threshold	V _{TL}	(Notes 5, 6, 7)	0.46	V _{PUP} - 1.8V	V
Input Low Voltage	V _{IL}	(Notes 2, 8)		0.5	V
Low-to-High Switching Threshold	V_{TH}	(Notes 5, 6, 9)	1.0	V _{PUP} - 1.1V	V
Switching Hysteresis	V _{HY}	(Notes 5, 6, 10)	0.21	1.70	V
Output Low Voltage	V _{OL}	At 4mA (Note 11)		0.4	V
Recovery Time	t _{REC}	$R_{PUP} = 2.2k\Omega$ (Notes 2,12)	5		μs
Rising-Edge Hold-off Time	t _{REH}	(Notes 5, 13)	0.5	5.0	μs
Timeslot Duration	t _{SLOT}	(Notes 2, 14)	65		μs
		RESENCE DETECT CYCLI	Ē		
Reset Low Time	t _{RSTL}	(Note 2)	480	960	μs
Presence Detect High Time	t _{PDH}		15	60	μs
Presence Detect Low Time	t _{PDL}		60	240	μs
Presence Detect Sample Time	t _{MSP}	(Notes 2, 15)	60	75	μs
DATA PIN, 1-Wire V	VRITE		- I		
Write-0 Low Time	t _{W0L}	(Notes 2, 16)	60	120 - ε	μs
Write-1 Low Time	t _{W1L}	(Notes 2, 16)	1	15 - ε	μs
DATA PIN, 1-Wire R				10 0	1
Read Low Time	t _{RL}	(Notes 2, 17)	1	15 - δ	μs
Read Sample Time	t _{MSR}	(Notes 2, 17)	$t_{RL} + \delta$	15	μs
EEPROM	UMSK	(1,000 -, 1,1)	$t_{RL} + 0$	10	μο
Programming Current	Т	(Notes 5, 18)		0.5	mA
Programming Current Programming Time	I _{PROG}	(Note 19)		0.5	mA
Write/Erase Cycles	t _{PROG}	At 25°C	200k	10	ms
(Endurance)	N _{CY}		50k		
(Notes 20, 21)	¹ CY	At 85°C (worst case)	JUK		
Data Retention (Notes 22, 23, 24)	t _{DR}	At 85°C (worst case)	40		years

ELECTRICAL CHARACTERISTICS (continued)

 $(T_A = -40^{\circ}C \text{ to } +85^{\circ}C, \text{ unless otherwise noted.})$ (Note 1)

- Note 1: Limits are 100% production tested at $T_A = +25^{\circ}C$ and/or $T_A = +85^{\circ}C$. Limits over the operating temperature range and relevant supply voltage range are guaranteed by design and characterization. Typical values are not guaranteed.
- Note 2: System requirement.
- **Note 3:** Maximum allowable pullup resistance is a function of the number of 1-Wire devices in the system and 1-Wire recovery times. The specified value here applies to systems with only one device and with the minimum t_{REC} . For more heavily loaded systems, an active pullup such as that found in the DS2482-x00, DS2480B, or DS2490 may be required. If longer t_{REC} is used, higher R_{PUP} values may be able to be tolerated.
- **Note 4:** Maximum value represents the internal parasite capacitance when V_{PUP} is first applied. If a 2.2k Ω resistor is used to pull up the data line, 2.5µs after V_{PUP} has been applied the parasite capacitance will not affect normal communications.
- Note 5: Guaranteed by design, characterization and/or simulation only. Not production tested.
- Note 6: V_{TL} , V_{TH} , and V_{HY} are a function of the internal supply voltage which is itself a function of V_{PUP} , R_{PUP} , 1-Wire timing, and capacitive loading on DATA. Lower V_{PUP} , higher R_{PUP} , shorter t_{REC} , and heavier capacitive loading all lead to lower values of V_{TL} , V_{TH} , and V_{HY} .
- Note 7: Voltage below which, during a falling edge on DATA, a logic 0 is detected.
- Note 8: The voltage on DATA needs to be less or equal to $V_{IL(MAX)}$ at all times the master is driving DATA to a logic-0 level.
- Note 9: Voltage above which, during a rising edge on DATA, a logic 1 is detected.
- Note 10: After V_{TH} is crossed during a rising edge on DATA, the voltage on DATA has to drop by at least V_{HY} to be detected as logic '0'.
- Note 11: The I-V characteristic is linear for voltages less than 1V.
- Note 12: Applies to a single device attached to a 1-Wire line.
- Note 13: The earliest recognition of a negative edge is possible at t_{REH} after V_{TH} has been reached on the preceding rising edge.
- Note 14: Defines maximum possible bit rate. Equal to $1/(t_{W0L(min)} + t_{REC(min)})$.
- Note 15: Interval after t_{RSTL} during which a bus master is guaranteed to sample a logic-0 on DATA if there is a DS2430A present. Minimum limit is $t_{PDH(max)}$; maximum limit is $t_{PDH(min)} + t_{PDL(min)}$.
- Note 16: ϵ in Figure 10 represents the time required for the pullup circuitry to pull the voltage on DATA up from V_{IL} to V_{TH}. The actual maximum duration for the master to pull the line low is $t_{W1Lmax} + t_F$ and $t_{W0Lmax} + t_F$ respectively.
- Note 17: δ in Figure 10 represents the time required for the pullup circuitry to pull the voltage on DATA up from V_{IL} to the input high threshold of the bus master. The actual maximum duration for the master to pull the line low is $t_{RLmax} + t_{F.}$
- **Note 18:** Current drawn from DATA during the EEPROM programming interval. The pullup circuit on DATA during the programming interval should be such that the voltage at DATA is greater than or equal to V_{PUPMIN} . If V_{PUP} in the system is close to V_{PUPMIN} , a low-impedance bypass of R_{PUP} , which can be activated during programming, may need to be added.
- Note 19: Interval begins t_{REHmax} after the trailing rising edge on DATA for the last timeslot of the validation key for a valid copy sequence. Interval ends once the device's self-timed EEPROM programming cycle is complete and the current drawn by the device has returned from I_{PROG} to I_L .
- Note 20: Write-cycle endurance is degraded as T_A increases.
- Note 21: Not 100% production-tested; guaranteed by reliability monitor sampling.
- Note 22: Data retention is degraded as T_A increases.
- **Note 23:** Guaranteed by 100% production test at elevated temperature for a shorter time; equivalence of this production test to data sheet limit at operating temperature range is established by reliability testing.
- **Note 24:** EEPROM writes can become nonfunctional after the data-retention time is exceeded. Long-term storage at elevated temperatures is not recommended; the device can lose its write capability after 10 years at +125°C or 40 years at +85°C.

PACKAGE INFORMATION

For the latest package outline information and land patterns (footprints), go to <u>www.maxim-ic.com/packages</u>. Note that a "+", "#", or "-" in the package code indicates RoHS status only. Package drawings may show a different suffix character, but the drawing pertains to the package regardless of RoHS status.

	PACKAGE CODE	OUTLINE NO.	LAND PATTERN NO
3 TO-92 (Bulk)	Q3+1	<u>21-0248</u>	—
3 TO-92 (T&R)	Q3+4	<u>21-0250</u>	— (
6 TSOC	D6+1	<u>21-0382</u>	<u>90-0321</u>

REVISION HISTORY

REVISION DATE	DESCRIPTION	PAGES CHANGED
4/3/95	Initial release	—
8/26/96	Changed "C-lead" package to "TSOC" package. Deleted V _{IHmax} specification value. Note "Under certain low voltage conditions V _{ILMAX} may have to be reduced to as much as 0.5V to always guarantee a presence pulse." added to V _{IL} specification, changed V _{CC} to V _{PUP} in Note 6.	Various
3/26/97	Changed "Touch Memory" to "iButton".	Various
12/8/98	Programming time changed from 100ms to 10ms, change V_{DD} to V_{PUP} , revised note below Figure 7, programming current changed from 600µA to 500µA, Q_{OP} removed from EC table, deleted from Note 5 "and will remain valid for 14µs minimum (15µs total from falling edge on 1-wire bus)." Endurance added to EC table with note "The Copy Scratchpad takes 10 ms maximum, during which the voltage on the 1-Wire bus must not fall below 2.8V."	Various
1/20/99	Chip scale package added to ordering information	1
5/20/99	Deleted duplicate t _{PDL} and contradicting t _{PROG} spec from EC table	15
10/21/99	Template conversion, style changes (capitalization of command names, "Write- one" to "Write-1", "Write-zero" to "Write-0")	All
2/2/02	Part number corrections, style corrections, note below figure 7 revised explain- ing the appropriate R_{PUP} range, corrections in the Memory Functions Example (removed Read Memory section at the beginning), changed solder spec from 260°C to JEDEC reference, added notes 11, 12, 13 to EC table, changed $t_{RSTLmax}$ from 5000µs to 960µs, revised text of EC table note 8.	Various
11/1/05	NRFND watermark added	All
1/16/07	Lead free part numbers added; added flip chip graphic with bump electrical assignment, orientation mark and marking; Added flip chip 56-level drawing number, changed "Chip Scale" name to "Flip Chip"; replaced references to the Book of <u>i</u> Button Standards with the corresponding application notes.	Various
8/8/07	Note on formed leads for TO-92 TRL and URL to 56-G0006-003 added, I_{Lmin} and I_{Lmax} spec values added to EC table. Data retention added to EC table.	1, 15
4/10	Ordering information for standard and flip chip versions deleted, pin assignment for flip chip version deleted, data rate changed from 16.3kbps to 15.3 kbps. Style corrections and minor text updates for clarification. New 1-Wire front end, improved EEPROM and related EC table with notes. Package information section added.	1 Various 12-14, 16-1 18
0/40	Reformatted the Ordering Information, deleted the reference to the UCSP package.	1
2/12	Revised EC table notes 1 and 18; added the Land Pattern No. to the <i>Package Information</i> section.	17, 18

19 of 19

Maxim cannot assume responsibility for use of any circuitry other than circuitry entirely embodied in a Maxim product. No circuit patent licenses are implied. Maxim reserves the right to change the circuitry and specifications without notice at any time.

Maxim Integrated Products, 120 San Gabriel Drive,
© 2012 Maxim Integrated ProductsSunnyvale, CA 94086 408-737-7600
Maxim is a registered trademark of Maxim Integrated Products, Inc.

X-ON Electronics

Largest Supplier of Electrical and Electronic Components

Click to view similar products for EEPROM category:

Click to view products by Maxim manufacturer:

Other Similar products are found below :

M29F040-70K6 718278CB 718620G AT28C256-15PU-ND 444358RB 444362FB BR93C46-WMN7TP 442652G 701986CB TC58NVG0S3HBAI4 5962-8751413XA TC58BVG0S3HBAI4 TH58NYG3S0HBAI6 CAT25320YIGT-KK CAT25320DWF LE24C162-R-E 5962-8751417YA 5962-8751409YA CAT25M01LI-G DS28E11P+ BR9016AF-WE2 LE2464DXATBG CAS93C66VP2I-GT3 DS28E25+T DS28EL15Q+T M95320-DFDW6TP DS28E05GB+T AT25320B-SSPDGV-T HE24C64WLCSPD BL24SA128B-CSRC 24FC16T-I/OT 24FC08T-I/OT M24128-BFMN6TP S-24CS04AFM-TFH-U M24C04-FMC5TG M24C16-DRMN3TPK M24C64-DFMN6TP 34AA02-EMS M95080-RMC6TG M95128-DFCS6TP/K M95128-DFDW6TP M95256-DFMN6TP M95320-RDW6TP M95640-RDW6TP AT17LV010-10CU AT24C01C-SSHM-B AT24C01D-MAHM-T AT24C04D-MAHM-T AT24C04D-SSHM-T AT24C08C-SSHM-B