

#### Is Now Part of



# ON Semiconductor®

# To learn more about ON Semiconductor, please visit our website at www.onsemi.com

Please note: As part of the Fairchild Semiconductor integration, some of the Fairchild orderable part numbers will need to change in order to meet ON Semiconductor's system requirements. Since the ON Semiconductor product management systems do not have the ability to manage part nomenclature that utilizes an underscore (\_), the underscore (\_) in the Fairchild part numbers will be changed to a dash (-). This document may contain device numbers with an underscore (\_). Please check the ON Semiconductor website to verify the updated device numbers. The most current and up-to-date ordering information can be found at <a href="www.onsemi.com">www.onsemi.com</a>. Please email any questions regarding the system integration to Fairchild <a href="guestions@onsemi.com">guestions@onsemi.com</a>.

ON Semiconductor and the ON Semiconductor logo are trademarks of Semiconductor Components Industries, LLC dba ON Semiconductor or its subsidiaries in the United States and/or other countries. ON Semiconductor owns the rights to a number of patents, trademarks, copyrights, trade secrets, and other intellectual property. A listing of ON Semiconductor's product/patent coverage may be accessed at www.onsemi.com/site/pdf/Patent-Marking.pdf. ON Semiconductor reserves the right to make changes without further notice to any products herein. ON Semiconductor makes no warranty, representation or guarantee regarding the suitability of its products for any particular purpose, nor does ON Semiconductor assume any liability arising out of the application or use of any product or circuit, and specifically disclaims any and all liability, including without limitation special, consequential or incidental damages. Buyer is responsible for its products and applications using ON Semiconductor products, including compliance with all laws, regulations and safety requirements or standards, regardless of any support or applications information provided by ON Semiconductor. "Typical" parameters which may be provided in ON Semiconductor data sheets and/or specifications can and do vary in different applications and actual performance may vary over time. All operating parameters, including "Typicals" must be validated for each customer application by customer's technical experts. ON Semiconductor does not convey any license under its patent rights nor the rights of others. ON Semiconductor products are not designed, intended, or authorized for use as a critical component in life support systems or any EDA Class 3 medical devices or medical devices with a same or similar classification in a foreign jurisdiction or any devices intended for implantation in the human body. Should Buyer purchase or use ON Semiconductor products for any such unintended or unauthorized application, Buyer shall indemnify and hold ON Semiconductor and its officer



November 2015

# BZX84C3V3 - BZX84C33 Zeners

Tolerance: C = 5%



DIAGRAM

3

1 2 NC

CONNECTION

## **Absolute Maximum Ratings**(1),(2)

Stresses exceeding the absolute maximum ratings may damage the device. The device may not function or be operable above the recommended operating conditions and stressing the parts to these levels is not recommended. In addition, extended exposure to stresses above the recommended operating conditions may affect device reliability. The absolute maximum ratings are stress ratings only. Values are at  $T_A = 25^{\circ}\text{C}$  unless otherwise noted.

| Symbol           | Par  | ameter   | Value       | Unit  |  |
|------------------|--|--|-------------|-------|--|
| I <sub>FRM</sub> | Repetitive Peak Forward Current                                      |  | 250         | mA    |  |
| I <sub>ZRM</sub> | Repetitive Peak Working Current                                      |  | 250         | mA    |  |
| D                | Dower Dissipation  | Referencing R <sub>θJA</sub> , T <sub>A</sub> = 25°C | 250         | mW    |  |
| $P_{D}$          | Power Dissipation  | Referencing $\psi_{JL}$ , $T_L = 25^{\circ}C$        | 550         | IIIVV |  |
| $R_{\theta JA}$  | Junction-to-Ambient Thermal Resistance <sup>(3)</sup>                |  | 465         | °C/W  |  |
| $\Psi_{JL}$      | Junction-to-Lead Thermal Characteristics (with reference to Cathode) |  | 220         | °C/W  |  |
| T <sub>STG</sub> | Storage Temperature Range  |  | -55 to +150 | °C    |  |
| TJ               | Operating Junction Temperature                                       |  | -55 to +150 | °C    |  |

#### Notes

- 1. These ratings are based on a maximum junction temperature of 150°C.
- 2. These are steady-state limits. Fairchild Semiconductor should be consulted on applications involving pulsed or low-duty-cycle operations.
- 3. Device mounted on FR-4 PCB, board size = 76.2 mm x 114.3 mm

## **Electrical Characteristics**

Values are at  $T_A = 25$ °C unless otherwise noted.

|           | Mark | I <sub>Z</sub> = 5.0 mA |      | I <sub>Z</sub> = 1.0 mA |                    |      | I <sub>Z</sub> = 20 mA |                    |      |                    |
|-----------|------|-------------------------|------|-------------------------|--------------------|------|------------------------|--------------------|------|--------------------|
| Device    |      | V <sub>Z</sub> (V)      |      | <b>-</b> (0)            | V <sub>Z</sub> (V) |      | 7 (0)                  | V <sub>Z</sub> (V) |      | 7 (0)              |
|           |      | Min.                    | Max. | $Z_{Z}(\Omega)$         | Min.               | Max. | $Z_Z(\Omega)$          | Min.               | Max. | Z <sub>Z</sub> (Ω) |
| BZX84C3V3 | Z14  | 3.1                     | 3.5  | 95                      | 2.3                | 2.9  | 600                    | 3.6                | 4.2  | 40                 |
| BZX84C3V6 | Z15  | 3.4                     | 3.8  | 90                      | 2.7                | 3.3  | 600                    | 3.9                | 4.5  | 40                 |
| BZX84C3V9 | Z16  | 3.7                     | 4.1  | 90                      | 2.9                | 3.5  | 600                    | 4.1                | 4.7  | 30                 |
| BZX84C4V3 | Z17  | 4.0                     | 4.6  | 90                      | 3.3                | 4.0  | 600                    | 4.4                | 5.1  | 30                 |
| BZX84C4V7 | Z1   | 4.4                     | 5.0  | 80                      | 3.7                | 4.7  | 500                    | 4.5                | 5.4  | 15                 |
| BZX84C5V1 | Z2   | 4.8                     | 5.4  | 60                      | 4.2                | 5.3  | 480                    | 5.0                | 5.9  | 15                 |
| BZX84C5V6 | Z3   | 5.2                     | 6.0  | 40                      | 4.8                | 6.0  | 400                    | 5.2                | 6.3  | 10                 |
| BZX84C6V2 | Z4   | 5.8                     | 6.6  | 10                      | 5.6                | 6.6  | 150                    | 5.8                | 6.8  | 6                  |
| BZX84C6V8 | Z5   | 6.4                     | 7.2  | 15                      | 6.3                | 7.2  | 80                     | 6.4                | 7.4  | 6                  |
| BZX84C7V5 | Z6   | 7.0                     | 7.9  | 15                      | 6.9                | 7.9  | 80                     | 7.0                | 8.0  | 6                  |
| BZX84C8V2 | Z7   | 7.7                     | 8.7  | 15                      | 7.6                | 8.7  | 80                     | 7.7                | 8.8  | 6                  |
| BZX84C9V1 | Z8   | 8.5                     | 9.6  | 15                      | 8.4                | 9.6  | 100                    | 8.5                | 9.7  | 8                  |
| BZX84C10  | Z9   | 9.4                     | 10.6 | 20                      | 9.3                | 10.6 | 150                    | 9.4                | 10.7 | 10                 |
| BZX84C11  | Y1   | 10.4                    | 11.6 | 20                      | 10.2               | 11.6 | 150                    | 10.4               | 11.8 | 10                 |
| BZX84C12  | Y2   | 11.4                    | 12.7 | 25                      | 11.2               | 12.7 | 150                    | 11.4               | 12.9 | 10                 |
| BZX84C13  | Y3   | 12.4                    | 14.1 | 30                      | 12.3               | 14.0 | 170                    | 12.5               | 14.2 | 15                 |
| BZX84C15  | Y4   | 13.8                    | 15.6 | 30                      | 13.7               | 15.5 | 200                    | 13.9               | 15.7 | 20                 |
| BZX84C16  | Y5   | 15.3                    | 17.1 | 40                      | 15.2               | 17.0 | 200                    | 15.4               | 17.2 | 20                 |
| BZX84C18  | Y6   | 16.8                    | 19.1 | 45                      | 16.7               | 19.0 | 225                    | 16.9               | 19.2 | 20                 |
| BZX84C20  | Y7   | 18.8                    | 21.2 | 55                      | 18.7               | 21.1 | 225                    | 18.9               | 21.4 | 20                 |
| BZX84C22  | Y8   | 20.8                    | 23.3 | 55                      | 20.7               | 23.2 | 250                    | 20.9               | 23.4 | 25                 |
| BZX84C24  | Y9   | 22.8                    | 25.6 | 70                      | 22.7               | 25.5 | 250                    | 22.9               | 25.7 | 25                 |
| BZX84C27  | Y10  | 25.1                    | 28.9 | 80                      | 25.0               | 28.9 | 300                    | 25.2               | 29.3 | 45                 |
| BZX84C30  | Y11  | 28.0                    | 32.0 | 80                      | 27.8               | 32.0 | 300                    | 28.1               | 32.4 | 50                 |
| BZX84C33  | Y12  | 31.0                    | 35.0 | 80                      | 30.8               | 35.0 | 325                    | 31.1               | 35.4 | 55                 |

 $V_F$  Forward Voltage = 0.9 V Maximum at  $I_F$  =10 mA for all BZX84 series

## **Electrical Characteristics** (Continued)

Values are at  $T_A$  = 25°C unless otherwise noted.

| Davisa    | V <sub>R</sub> (V) | I <sub>R</sub> (μA) | Cap <sup>(4)</sup> (pF) | D <sub>VZ</sub> / D <sub>t</sub> at 5.0 mA (mV/k) |      |  |
|-----------|--------------------|---------------------|-------------------------|---|------|--|
| Device    |                    |                     |                         | Min.  | Max. |  |
| BZX84C3V3 | 1.0                | 5.0                 | 450                     | -3.5  | 0.0  |  |
| BZX84C3V6 | 1.0                | 5.0                 | 450                     | -3.5  | 0.0  |  |
| BZX84C3V9 | 1.0                | 5.0                 | 450                     | -3.5  | 0.0  |  |
| BZX84C4V3 | 1.0                | 5.0                 | 450                     | -3.5  | 0.0  |  |
| BZX84C4V7 | 2.0                | 3                   | 260                     | -3.5  | 0.2  |  |
| BZX84C5V1 | 2.0                | 2                   | 225                     | -2.7  | 1.2  |  |
| BZX84C5V6 | 2.0                | 1                   | 200                     | -2.0  | 2.5  |  |
| BZX84C6V2 | 4.0                | 3                   | 185                     | 0.4   | 3.7  |  |
| BZX84C6V8 | 4.0                | 2                   | 155                     | 1.2   | 4.5  |  |
| BZX84C7V5 | 5.0                | 1                   | 140                     | 2.5   | 5.3  |  |
| BZX84C8V2 | 5.0                | 0.7                 | 135                     | 3.2   | 6.2  |  |
| BZX84C9V1 | 6.0                | 0.5                 | 130                     | 3.8   | 7.0  |  |
| BZX84C10  | 7.0                | 0.2                 | 130                     | 4.5   | 8.0  |  |
| BZX84C11  | 8.0                | 0.1                 | 130                     | 5.4   | 9.0  |  |
| BZX84C12  | 8.0                | 0.1                 | 130                     | 6.0   | 10   |  |
| BZX84C13  | 8.0                | 0.1                 | 120                     | 7.0   | 11   |  |
| BZX84C15  | 10.5               | 0.05                | 110                     | 9.2   | 13   |  |
| BZX84C16  | 11.2               | 0.05                | 105                     | 10.4  | 14   |  |
| BZX84C18  | 12.6               | 0.05                | 100                     | 12.4  | 16   |  |
| BZX84C20  | 14                 | 0.05                | 85                      | 14.4  | 18   |  |
| BZX84C22  | 15.4               | 0.05                | 85                      | 16.4  | 20   |  |
| BZX84C24  | 16.8               | 0.05                | 80                      | 18.4  | 22   |  |
| BZX84C27  | 18.9               | 0.05                | 70                      | 21.4  | 25.3 |  |
| BZX84C30  | 21                 | 0.05                | 70                      | 24.4  | 29.4 |  |
| BZX84C33  | 23.1               | 0.05                | 70                      | 27.4  | 33.4 |  |

#### Note:

4. Capacitance at  $V_R$ = 0.0 V, f = 1.0 MHz.

### **Typical Performance Characteristics**

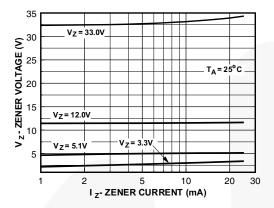


Figure 1. Zener Current vs. Zener Voltage

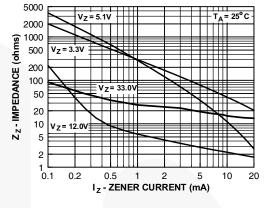


Figure 2. Zener Current vs. Zener Impedance

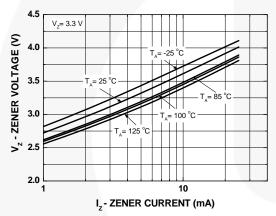


Figure 3. 3.3 V Zener Voltage vs. Temperature

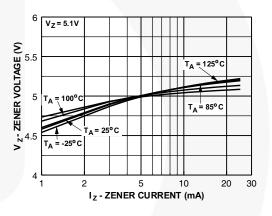


Figure 4. 5.1 V Zener Voltage vs. Temperature

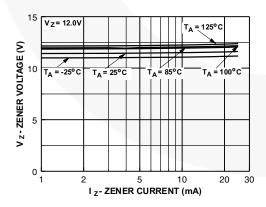


Figure 5. 12 V Zener Voltage vs. Zener Temperature

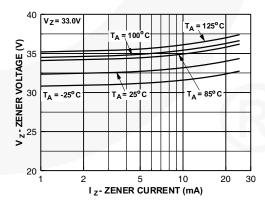


Figure 6. 33 V Zener Voltage vs. Zener Temperature



ON Semiconductor and in are trademarks of Semiconductor Components Industries, LLC dba ON Semiconductor or its subsidiaries in the United States and/or other countries. ON Semiconductor owns the rights to a number of patents, trademarks, copyrights, trade secrets, and other intellectual property. A listing of ON Semiconductor's product/patent coverage may be accessed at <a href="www.onsemi.com/site/pdt/Patent-Marking.pdf">www.onsemi.com/site/pdt/Patent-Marking.pdf</a>. ON Semiconductor reserves the right to make changes without further notice to any products herein. ON Semiconductor assume any liability arising out of the application or use of any product or circuit, and specifically disclaims any and all liability, including without limitation special, consequential or incidental damages. Buyer is responsible for its products and applications using ON Semiconductor products, including compliance with all laws, regulations and safety requirements or standards, regardless of any support or applications information provided by ON Semiconductor. "Typical" parameters which may be provided in ON Semiconductor data sheets and/or specifications can and do vary in different applications and actual performance may vary over time. All operating parameters, including "Typicals" must be validated for each customer application by customer's technical experts. ON Semiconductor does not convey any license under its patent rights nor the rights of others. ON Semiconductor products are not designed, intended, or authorized for use as a critical component in life support systems or any FDA Class 3 medical devices or medical devices with a same or similar classification in a foreign jurisdiction or any devices intended for implantation in the human body. Should Buyer purchase or use ON Semiconductor products for any such unintended or unauthorized application, Buyer shall indemnify and hold ON Semiconductor and its officers, employees, subsidiaries, affiliates, and distributors harmless against all claims, costs, damages, and exp

#### **PUBLICATION ORDERING INFORMATION**

#### LITERATURE FULFILLMENT:

Literature Distribution Center for ON Semiconductor 19521 E. 32nd Pkwy, Aurora, Colorado 80011 USA Phone: 303-675-2175 or 800-344-3860 Toll Free USA/Canada Fax: 303-675-2176 or 800-344-3867 Toll Free USA/Canada Email: orderlit@onsemi.com N. American Technical Support: 800–282–9855 Toll Free USA/Canada
Europe, Middle East and Africa Technical Support: Phone: 421 33 790 2910
Japan Customer Focus Center
Phone: 81–3–5817–1050

ON Semiconductor Website: www.onsemi.com

Order Literature: http://www.onsemi.com/orderlit

For additional information, please contact your local Sales Representative

## **X-ON Electronics**

Largest Supplier of Electrical and Electronic Components

Click to view similar products for Zener Diodes category:

Click to view products by ON Semiconductor manufacturer:

Other Similar products are found below:

MMSZ5245BS-7-F RKZ13B2KG#P1 RKZ5.6B2KJ#R1 EDZTE6113B EDZTE6116B EDZTE616.8B 1N747A 1N966B NTE5116A

NTE5121A NTE5139A NTE5147A NTE5152A NTE5156A NTE5164A JANS1N4974US SMAJ4764A-TP RKZ5.1BKU#P6

3SMAJ5946B-TP 3SMAJ5950B-TP 3SMBJ5920B-TP 3SMBJ5925B-TP TDZTR24 441774C MMSZ4678-TP BZG04-36 BZG05C9V1
HE3-TR HZM30NBTR-E UDZTE-175.1B 3SMAJ5945B-TP 3SMAJ5947B-TP 3SMBJ5941B-TP DL4746A-TP RKZ18B2KK#R1

RKZ10B2KL#R1 RKZ6.8B2KL#R1 RKZ8.2B2KL#R1 DZ2S240M0L SMAZ27-TP SMBZ5920B-E3/52 ZMM3.0 RD16UM-T1-A RD39S
T1-A RD9.1S-T1-A RD10S-T1-A RD20S-T1-A RD2.2S-T1-A RD2.7UM-T1-A HZM24NB1TL-E HZM2.7NB2TL-E