

KM2520SRC09

Subminiature Solid State Lamp

DESCRIPTIONS

- The Super Bright Red source color devices are made with Gallium Aluminum Arsenide Red Light Emitting
- · Electrostatic discharge and power surge could damage the LEDs
- It is recommended to use a wrist band or anti-electrostatic glove when handling the LEDs
- · All devices, equipments and machineries must be electrically grounded

FEATURES

- Subminiature package
- Z-bend lead
- · Long life solid state reliability
- Low package profile
- Moisture sensitivity level: 3
- Package: 1000 pcs / reel
- RoHS compliant

APPLICATIONS

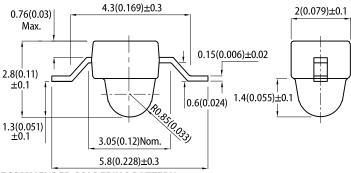
- Backlight
- Status indicator
- Home and smart appliances
- · Wearable and portable devices
- · Healthcare applications

ATTENTION

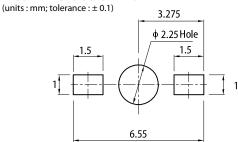
Observe precautions for handling electrostatic discharge sensitive devices



PACKAGE DIMENSIONS 1.1(0.043) $\phi 1.9(0.075)$ $0.4(0.016)\pm0.05$ $0.5(0.02)\pm0.05$



RECOMMENDED SOLDERING PATTERN



Notes

- All dimensions are in millimeters (inches).
 Tolerance is ±0.25(0.01") unless otherwise noted.
- 3. The specifications, characteristics and technical data described in the datasheet are subject to change without prior notice.

 4. The device has a single mounting surface. The device must be mounted according to the specifications

SELECTION GUIDE

Dard Named and	Emitting Color	I T	Iv (mcd) @ 20mA [2]		Viewing Angle [1]
Part Number	(Material)	Lens Type	Min.	lin. Typ.	201/2
KM2520SRC09	■ Super Bright Red (GaAlAs)	Water Clear	600	800	20°
			*300	*600	20

Notes.

1. 61/2 is the angle from optical centerline where the luminous intensity is 1/2 of the optical peak value.

2. Luminous intensity / luminous flux: +/-15%.

* Luminous intensity value is traceable to CIE127-2007 standards.





ELECTRICAL / OPTICAL CHARACTERISTICS at T_A=25°C

Parameter	Symbol	Emitting Color	Value		Unit
Parameter		Emitting Color	Тур.	Max.	Unit
Wavelength at Peak Emission I _F = 20mA	λ_{peak}	Super Bright Red	655	-	nm
Dominant Wavelength I _F = 20mA	λ _{dom} ^[1]	Super Bright Red	640	-	nm
Spectral Bandwidth at 50% Φ REL MAX I _F = 20mA	Δλ	Super Bright Red	20	-	nm
Capacitance	С	Super Bright Red	45	-	pF
Forward Voltage I _F = 20mA	V _F ^[2]	Super Bright Red	1.85	2.5	V
Reverse Current (V _R = 5V)	I _R	Super Bright Red	-	10	uA

Notes:

ABSOLUTE MAXIMUM RATINGS at $T_A=25$ °C

Parameter	Symbol	Value	Unit
Power Dissipation	P _D	75	mW
Reverse Voltage	V _R	5	V
Junction Temperature	Tj	115	°C
Operating Temperature	T _{op}	-40 to +85	°C
Storage Temperature	T _{stg}	-40 to +85	°C
DC Forward Current	I _F	30	mA
Peak Forward Current	I _{FM} ^[1]	155	mA
Electrostatic Discharge Threshold (HBM)	-	3000	V

Notes:
1. 1/10 Duty Cycle, 0.1ms Pulse Width.
2. Relative humidity levels maintained between 40% and 60% in production area are recommended to avoid the build-up of static electricity – Ref JEDEC/JESD625-A and JEDEC/J-STD-033.

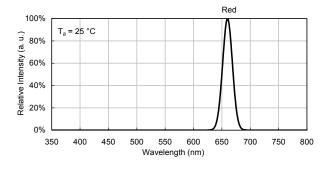


^{1.} The dominant wavelength (λd) above is the setup value of the sorting machine. (Tolerance λd:±1nm.)
2. Forward voltage: ±0.1V.
3. Wavelength value is traceable to CIE127-2007 standards.
4. Excess driving current and / or operating temperature higher than recommended conditions may result in severe light degradation or premature failure.

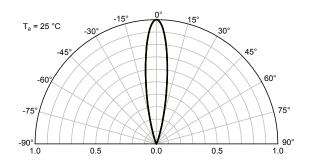


TECHNICAL DATA

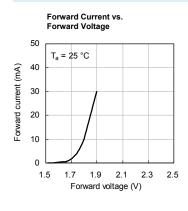
RELATIVE INTENSITY vs. WAVELENGTH

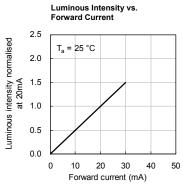


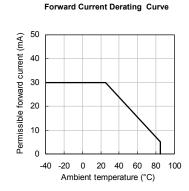
SPATIAL DISTRIBUTION

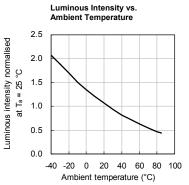


SUPER BRIGHT RED

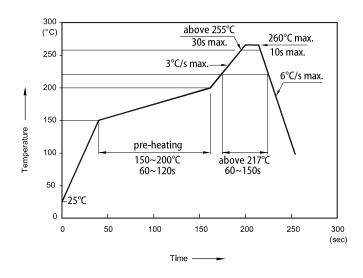








REFLOW SOLDERING PROFILE for LEAD-FREE SMD PROCESS



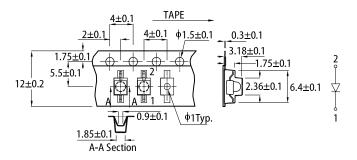
Notes.

- 1. Don't cause stress to the LEDs while it is exposed to high temperature.

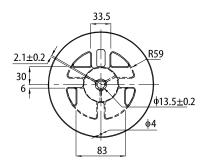
 2. The maximum number of reflow soldering passes is 2 times.

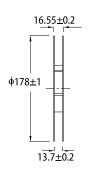
 3. Reflow soldering is recommended. Other soldering methods are not recommended as they might cause damage to the product.

TAPE SPECIFICATIONS (units: mm)



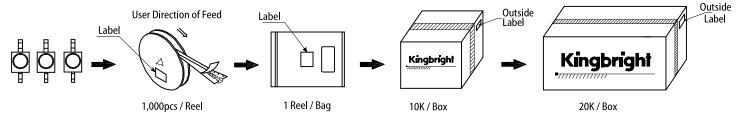
REEL DIMENSION (units: mm)







PACKING & LABEL SPECIFICATIONS





PRECAUTIONARY NOTES

- The information included in this document reflects representative usage scenarios and is intended for technical reference only.

 The part number, type, and specifications mentioned in this document are subject to future change and improvement without notice. Before production usage customer should refer to the latest datasheet for the updated specifications.
- When using the products referenced in this document, please make sure the product is being operated within the environmental and electrical limits specified in the datasheet. If customer usage exceeds the specified limits, Kingbright will not be responsible for any subsequent issues.

 The information in this document applies to typical usage in consumer electronics applications. If customer's application has special reliability requirements or have life-threatening
- liabilities, such as automotive or medical usage, please consult with Kingbright representative for further assistance. The contents and information of this document may not be reproduced or re-transmitted without permission by Kingbright. All design applications should refer to Kingbright application notes available at https://www.kingbright.com/application_note



X-ON Electronics

Largest Supplier of Electrical and Electronic Components

Click to view similar products for Standard LEDs - SMD category:

Click to view products by Kingbright manufacturer:

Other Similar products are found below:

LTST-C19GD2WT LTST-N683GBEW 597-3006-607F 597-3403-607F LTW-K140SZR40 LTW-M140ZVS 598-8110-100F 598-8170-100F 598-8610-202F 7012X7 AAAF5060QBFSEEZGS 12-22SURSYGC/S530-A3/E2/TR8 1383SURT/S530-A3/TR1(R) APT1608QGW EASV1803BA0 SML310BATT86 SML-512VWT86A SML-LX0606SISUGC/A SML-LXL1307SRC-TR SML-LXR851SIUPGUBC LT1ED53A 17-21/G6C-FM1N2B/3T FAT801-S SSL-LXA227IC-TR31A AM27ZGC03 APB3025SGNC APHK1608VGCA APT2012QGW CLMVC-FKA-CA1E1L81BB7C3C3 CLYBA-FKA-CFHHKL9BBB7A363 CMD11504UR LTW-020ZDCG LTW-21TS5 LTW-K140SZR30 HSMY-C177 UYGT801-S KVH1C100MF6R 42-21SYGC/S530-E1/TR8 YGFR411-H 597-2311-402F 597-2712-602F 5973212407NF 597-3302-607F 597-5202-407F 598-8330-117F SAW8WA2A-L35M40-CA SML013WBDW1 SML-LX0402IC-TR CLMVC-FKA-CLBDGL7LBB79353 VLMKG3400-GS08