Silicon NPN Phototransistor Version 1.3

SFH 309



Features:

• Spectral range of sensitivity: (typ) 380 ... 1150 nm

• Package: 3mm Radial (T 1), Epoxy

Special: High photosensitivity

High linearity

· Available in groups

Applications

Photointerrupters

· Industrial electronics

For control and drive circuits

Ordering Information

| Туре: | Photocurrent $I_{PCE} \; [\mu A]$ $\lambda = 950 \; nm, \; E_e = 0.5 \; mW/cm^2,$ $V_{CE} = 5 \; V$ | Ordering Code |
|-------------|---|---------------|
| SFH 309 | 400 5000 | Q62702P0859 |
| SFH 309-3/4 | 630 2000 | Q62702P3592 |
| SFH 309-4 | 1000 2000 | Q62702P0998 |
| SFH 309-4/5 | 1000 3200 | Q62702P3593 |
| SFH 309-5 | 1600 3200 | Q62702P0999 |
| SFH 309-5/6 | 1600 5000 | Q62702P3594 |

Note: Only one bin within one packing unit (variation less than 2:1)



$\underbrace{\text{Maximum Ratings}}_{\text{Ratings}} (T_{\text{A}} = 25 \, ^{\circ}\text{C})$

| Parameter | Symbol | Values | Unit |
|--|------------------------------------|---------|------|
| Operating and storage temperature range | T _{op} ; T _{stg} | -40 100 | °C |
| Collector-emitter voltage | V _{CE} | 35 | V |
| Collector current | I _C | 15 | mA |
| Collector surge current (τ < 10 μs) | I _{cs} | 75 | mA |
| Total Power dissipation | P _{tot} | 165 | mW |
| Thermal resistance | R _{thJA} | 450 | K/W |
| ESD withstand voltage (acc. to ANSI/ ESDA/ JEDEC JS-001 - HBM) | V _{ESD} | 2000 | V |

Characteristics ($T_A = 25$ °C)

| Parameter | | Symbol | Values | Unit |
|---|--------------|--------------------------|----------------------|-----------------|
| Wavelength of max. sensitivity | (typ) | $\lambda_{\text{S max}}$ | 860 | nm |
| Spectral range of sensitivity | (typ) | λ _{10%} | (typ) 380 1150 | nm |
| Radiant sensitive area (Ø 220 µm) | (typ) | А | 0.038 | mm ² |
| Dimensions of chip area | (typ) | LxW | (typ) 0.45 x 0.45 | mm x mm |
| Distance chip front to case surface | (min max) | Н | (min max) 2.4 2.8 | mm |
| Half angle | (typ) | φ | ± 12 | 0 |
| Capacitance (V _{CE} = 0 V, f = 1 MHz, E = 0) | (typ) | C _{CE} | 5 | pF |
| Dark current (V _{CE} = 20 V, E = 0) | (typ (max)) | I _{CE0} | 1 (≤ 50) | nA |



Grouping (T_A = 25 °C, λ = 950 nm)

| Group | Min Photocurrent | Max Photocurrent | Typ Photocurrent | Rise and fall time |
|-------|--|--|--|--|
| | $\begin{aligned} \mathbf{E}_{\mathbf{e}} &= 0.5 \; \mathbf{mW/cm^2}, \\ \mathbf{V}_{\mathbf{CE}} &= 5 \; \mathbf{V} \end{aligned}$ | $\begin{aligned} \mathbf{E}_{\mathbf{e}} &= 0.5 \; \mathbf{mW/cm^2}, \\ \mathbf{V}_{\mathbf{CE}} &= 5 \; \mathbf{V} \end{aligned}$ | $E_V = 1000 lx, Std.$ Light A, $V_{CE} = 5 V$ | $I_C = 1 \text{ mA}, V_{CC} = 5$ V, $R_L = 1 \text{ k}\Omega$ |
| | I _{PCE, min} [μA] | I _{PCE, max} [μA] | I _{PCE} [μΑ] | t _r , t _f [μs] |
| -2 | 400 | 800 | 1500 | 5 |
| -3 | 630 | 1250 | 2800 | 6 |
| -4 | 1000 | 2000 | 4500 | 7 |
| -5 | 1600 | 3200 | 7200 | 8 |
| -6 | 2500 | 5000 | 11200 | 9 |

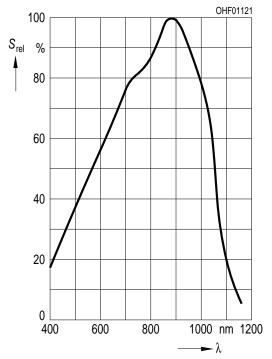
| Group | Collector-emitter saturation voltage |
|-------|---|
| | $I_C = I_{PCEmin} \times 0.3$, $E_e = 0.5 \text{ mW/cm}^2$ |
| | V _{CEsat} [mV] |
| -2 | 200 |
| -3 | 200 |
| -4 | 200 |
| -5 | 200 |
| -6 | 200 |

Note.: I_{PCEmin} is the min. photocurrent of the specified group.



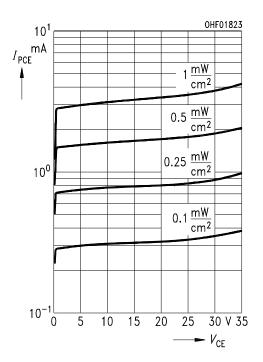
Relative Spectral Sensitivity 1) page 9

 $S_{rel} = f(\lambda)$



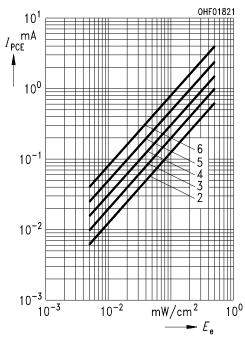
Photocurrent 1) page 9

 $I_{PCE} = f(V_{CE}), E_e = Parameter$



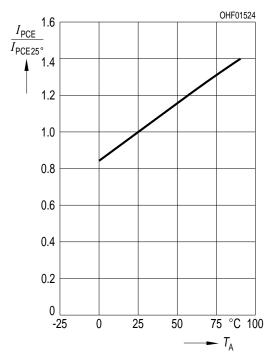
Photocurrent 1) page 9

 $I_{PCE} = f(E_e), \ V_{CE} = 5 \text{ V}$



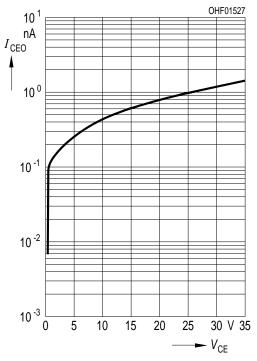
Photocurrent 1) page 9

 $I_{PCE} / I_{PCE} (25^{\circ}C) = f(T_A), V_{CE} = 5 \text{ V}$



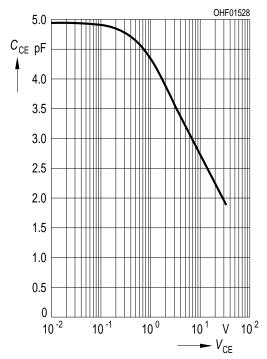
Dark Current 1) page 9

$$I_{CEO} = f(V_{CE}), E = 0$$



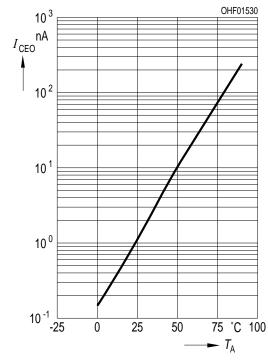
Collector-Emitter Capacitance 1) page 9

$$C_{CE} = f(V_{CE}), f = 1 MHz, E = 0$$



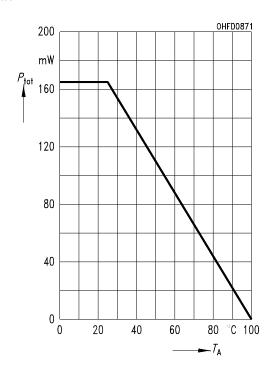
Dark Current 1) page 9

$$I_{CE0} = I(T_A), V_{CE} = 20 \text{ V}, E = 0$$



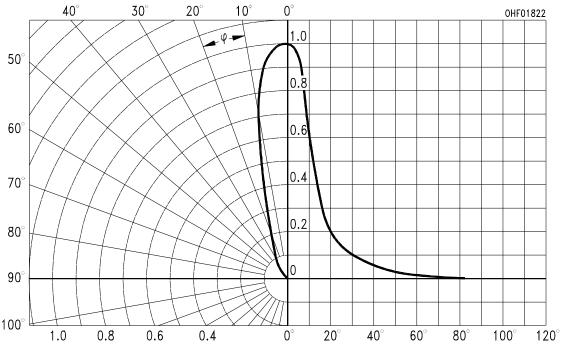
Power Consumption

$$P_{tot} = f(T_A)$$

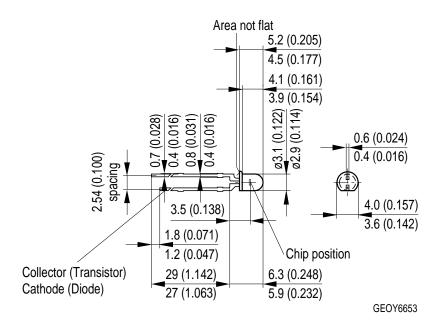


Directional Characteristics 1) page 9

$$S_{rel} = f(\phi)$$



Package Outline



Dimensions in mm (inch).

Package

3mm Radial (T 1), Epoxy



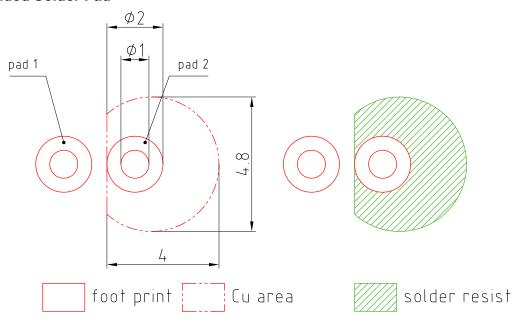
Approximate Weight:

0.2 g

Note

Packing information is available on the internet (online product catalog).

Recommended Solder Pad



E062.3010.188-01

Dimensions in mm.

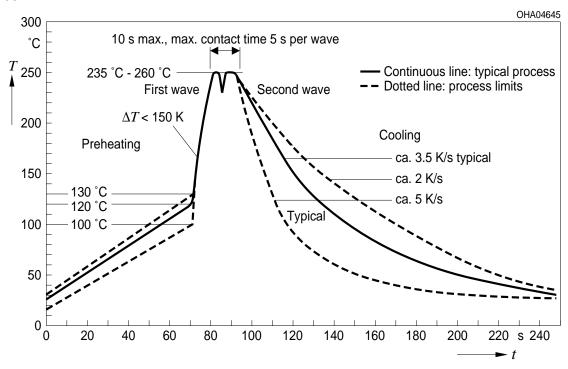
Note:

pad 1: emitter



TTW Soldering

IEC-61760-1 TTW



Disclaimer

Language english will prevail in case of any discrepancies or deviations between the two language wordings.

Attention please!

The information describes the type of component and shall not be considered as assured characteristics.

Terms of delivery and rights to change design reserved. Due to technical requirements components may contain dangerous substances.

For information on the types in question please contact our Sales Organization.

If printed or downloaded, please find the latest version in the Internet.

Packing

Please use the recycling operators known to you. We can also help you – get in touch with your nearest sales office. By agreement we will take packing material back, if it is sorted. You must bear the costs of transport. For packing material that is returned to us unsorted or which we are not obliged to accept, we shall have to invoice you for any costs incurred.

Components used in life-support devices or systems must be expressly authorized for such purpose! Critical components* may only be used in life-support devices** or systems with the express written approval of OSRAM OS.

- *) A critical component is a component used in a life-support device or system whose failure can reasonably be expected to cause the failure of that life-support device or system, or to affect its safety or the effectiveness of that device or system.
- **) Life support devices or systems are intended (a) to be implanted in the human body, or (b) to support and/or maintain and sustain human life. If they fail, it is reasonable to assume that the health and the life of the user may be endangered.



Glossary

Typical Values: Due to the special conditions of the manufacturing processes of LED, the typical data or calculated correlations of technical parameters can only reflect statistical figures. These do not necessarily correspond to the actual parameters of each single product, which could differ from the typical data and calculated correlations or the typical characteristic line. If requested, e.g. because of technical improvements, these typ. data will be changed without any further notice.



Published by OSRAM Opto Semiconductors GmbH Leibnizstraße 4, D-93055 Regensburg www.osram-os.com © All Rights Reserved.

EU RoHS and China RoHS compliant product 此产品符合欧盟 RoHS 指令的要求; 按照中国的相关法规和标准,不含有毒有害物质或元素。



X-ON Electronics

Largest Supplier of Electrical and Electronic Components

Click to view similar products for Phototransistors category:

Click to view products by Osram manufacturer:

Other Similar products are found below:

LTR-5576D PT17-21B/L41/TR8 QSD123A4R0 ASDL-6620-C22 OED-ST-8LR2 OED-STR44B90-TR PT15-21B/TR8 OED-STR851C100-TR W-TRS-5.5 IDCHIP001 BP 103-3/4 BPX 38-3 BPX 81-34 BPX 87 BPY 62 KPS-3227SP1C L-53P3BT L-53P3C L-93DP3BT LL-503PTC2E-1AD LL-S150PTC-1A LL-S150PTD-1A RPT-38PT3F SCM-014TBT86 SFH 309-56 SFH 310 FA SFH 320 SFH 320-3 SFH 320 FA SFH 320-Z SFH 3400-Z OP508FA TEMT1030 PGM5516-MP PGM5526-MP PGM5537-MP PGM5549-MP PGM5637D PGM5639D VTT7125H VTT1225H SFH 313 FA-34 BPX 83 VEMT4700F-GS08 OP830WSL PS5042 RPT-37PB3F RPM-075PTT86 SD1410-128L SFH 320 FA-4-Z