2SK932

ON Semiconductor®

N-Channel JFET 15V, 7.3 to 24mA, 50mS, CP

http://onsemi.com

Applications

· AM tuner RF amplifier, low-noise amplifier

Features

- · Adoption of FBET process
- · Large | yfs |
- · Small Ciss
- · Ultralow noise figure
- · Ultrasmall-sized package permitting 2SK932-applied sets to be made smaller and slimmer

Specifications

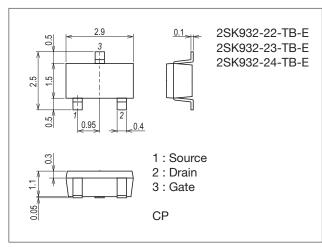
Absolute Maximum Ratings at Ta=25°C

Parameter	Symbol	Conditions	Ratings	Unit
Drain-to-Source Voltage	V _{DSX}		15	V
Gate-to-Drain Voltage	V _{GDS}		-15	V
Gate Current	IG		10	mA
Drain Current	ID		50	mA
Allowable Power Dissipation	PD		200	mW
Junction Temperature	Tj		150	°C
Storage Temperature	Tstg		-55 to +150	°C

Stresses exceeding those listed in the Maximum Ratings table may damage the device. If any of these limits are exceeded, device functionality should not be assumed, damage may occur and reliability may be affected.

Package Dimensions

unit : mm (typ) 7013A-011



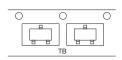
Product & Package Information

• Package : CP

• JEITA, JEDEC : SC-59, TO-236, SOT-23, TO-236AB

• Minimum Packing Quantity: 3,000 pcs./reel

Packing Type: TB



FANK LOT N

Marking

Electrical Connection



ORDERING INFORMATION

See detailed ordering and shipping information on page 2 of this data sheet.

Electrical Characteristics at Ta=25°C

Parameter	Symbol Conditions	Conditions	Ratings			Unit
Farameter		Conditions	min	typ	max	Offic
Gate-to-Drain Breakdown Voltage	V(BR)GDS	I _G =-10μA, V _{DS} =0V	-15			V
Gate-to-Source Leakage Current	IGSS	V _{GS} =-10V, V _{DS} =0V			-1.0	nA
Zero-Gate Voltage Drain Current	IDSS	V_{DS} =-5V, V_{GS} =0V	7.3*		24.0*	mA
Cutoff Voltage	V _{GS} (off)	V _{DS} =5V, I _D =100μA	-0.2	-0.6	-1.4	V
Forward Transfer Admittance	yfs	V _{DS} =5V, V _{GS} =0V, f=1kHz	25	50		mS
Input Capacitance	Ciss	V _{DS} =5V, V _{GS} =0V, f=1MHz		10		pF
Reverse Transfer Capacitance	Crss	VDS=5V, VGS=0V, I=TIVIEZ		3.0		pF
Noise Figure	NF	V_{DS} =5V, R_g =1k Ω , I_D =1mA, f=1kHz		1.5		dB

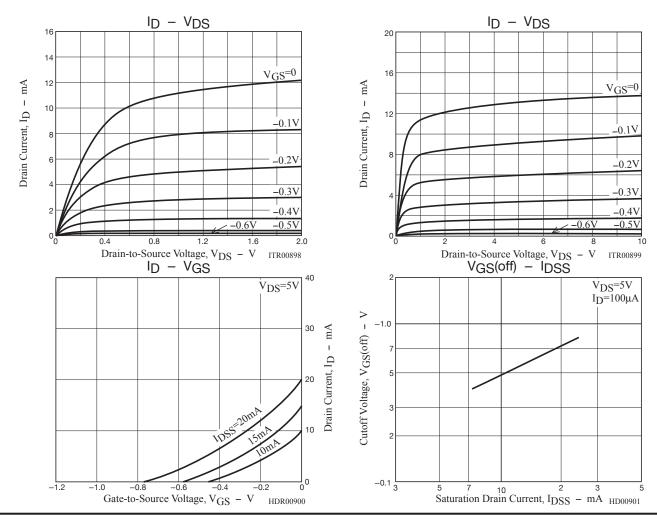
Product parametric performance is indicated in the Electrical Characteristics for the listed test conditions, unless otherwise noted. Product performance may not be indicated by the Electrical Characteristics if operated under different conditions.

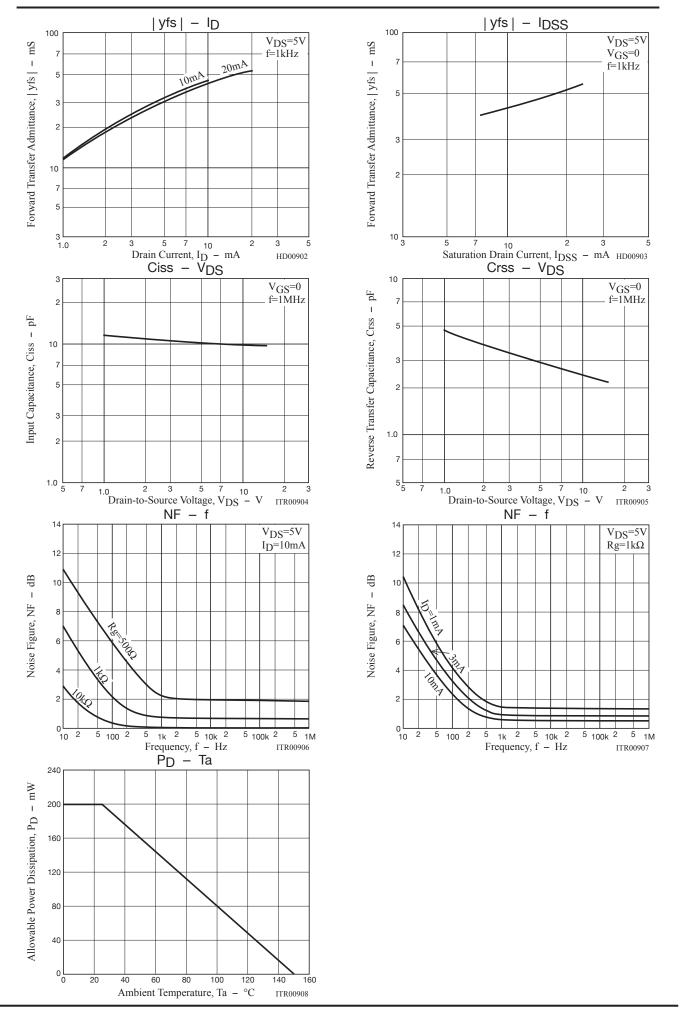
* : The 2SK932 is classified by IDSS as follows : (unit : mA)

Rank	22	23	24	
IDSS	7.3 to 12.0	10.0 to 17.0	14.5 to 24.0	

Ordering Information

Device	Package	Shipping	memo
2SK932-22-TB-E	СР	3,000pcs./reel	
2SK932-23-TB-E	CP	3,000pcs./reel	Pb Free
2SK932-24-TB-E	СР	3,000pcs./reel	



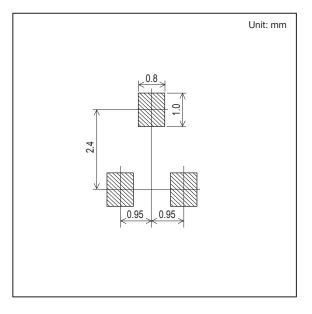


Outline Drawing

2SK932-22-TB-E, 2SK932-23-TB-E, 2SK932-24-TB-E

Mass (g) Unit 0.013 mm 5-0. 25 2. 9±0. 15 3 5±0.2 5±0.1 0. 4^{+0. 1} 0. 5-0. 15 2 0. 95 0.3±0. 1. 1±0.15 0.05±0.05 *1:Lot indication

Land Pattern Example



ON Semiconductor and the ON logo are registered trademarks of Semiconductor Components Industries, LLC (SCILLC). SCILLC owns the rights to a number of patents, trademarks, copyrights, trade secrets, and other intellectual property. A listing of SCILLC's product/patent coverage may be accessed at www.onsemi.com/site/pdf/Patent-Marking.pdf. SCILLC reserves the right to make changes without further notice to any products herein. SCILLC makes no warranty, representation or guarantee regarding the suitability of its products for any particular purpose, nor does SCILLC assume any liability arising out of the application or use of any product or circuit, and specifically disclaims any and all liability, including without limitation special, consequential or incidental damages. "Typical" parameters which may be provided in SCILLC data sheets and/or specifications can and do vary in different applications and actual performance may vary over time. All operating parameters, including "Typicals" must be validated for each customer application by customer's technical experts. SCILLC does not convey any license under its patent rights nor the rights of others. SCILLC products are not designed, intended, or authorized for use as components in systems intended for surgical implant into the body, or other applications intended to support or sustain life, or for any other application in which the failure of the SCILLC product could create a situation where personal injury or death may occur. Should Buyer purchase or use SCILLC products for any such unintended or unauthorized application, Buyer shall indemnify and hold SCILLC and its officers, employees, subsidiaries, affiliates, and distributors harmless against all claims, costs, damages, and expenses, and reasonable attorney fees arising out of, directly or indirectly, any claim of personal injury or death associated with such unintended or unauthorized use, even if such claim alleges that SCILLC was negligent regarding the design or manufacture of the part. SCILLC is an Equa

X-ON Electronics

Largest Supplier of Electrical and Electronic Components

Click to view similar products for JFET category:

Click to view products by ON Semiconductor manufacturer:

Other Similar products are found below:

MCH3914-8-TL-H F5606 2SK536-TB-E SMMBF4393LT1G 2SK2394-6-TB-E CPH3910-TL-E CPH5901F-TL-E CPH5901G-TL-E CPH5902H-TL-E 424147G TF202THC-4-TL-H MCH3914-7-TL-H MCH5908H-TL-E DSK5J01R0L CPH5902G-TL-E CPH5905G-TL-E CPH5905H-TL-E 2SK304E-SPA 2SK545-11D-TB-E 2SK771-5-TB-E 2SK2539-7-TB-E 2SK932-22-TB-E 2SK2394-7-TB-E NSVJ2394SA3T1G MMBFJ175LT3G SMPJ270TR 2SK208-GR(TE85L) MMBF4416 MMBF5103 MMBF5484 MMBFJ175 MMBFJ176 MMBFJ270 MMBF4393 NPT1004D 2SK1069-5-TL-E 2SA1781-6-TB-E NSVJ3910SB3T1G 2N5116 2N5116 CMPF4392 TR 2N4092 2N4093 CMPP6028 TR 2N4117 2N3958 SNJ450113 IFN3993 IFN5911 IFN406