

# Inductors for High Frequency Circuits

Multilayer Ceramic

**MLG-PPA Series** 

# MLG0603PPA Type

MLG0603PPA 060

0603 [0201 inch]\*

\* Dimensions Code JIS[EIA]

# REMINDERS FOR USING THESE PRODUCTS

Before using these products, be sure to request the delivery specifications.

## SAFETY REMINDERS

Please pay sufficient attention to the warnings for safe designing when using these products.

The storage period is less than 12 months. Be sure to follow the storage conditions (Temperature: 5 to 40°C, Humidity: 10 to 75% RF or less). If the storage period elapses, the soldering of the terminal electrodes may deteriorate.
On not use or store in locations where there are conditions such as gas corrosion (salt, acid, alkali, etc.).
<ul> <li>Before soldering, be sure to preheat components.</li> <li>The preheating temperature should be set so that the temperature difference between the solder temperature and chip temperature does not exceed 150°C.</li> </ul>
<ul> <li>Soldering corrections after mounting should be within the range of the conditions determined in the specifications.</li> <li>If overheated, a short circuit, performance deterioration, or lifespan shortening may occur.</li> </ul>
When embedding a printed circuit board where a chip is mounted to a set, be sure that residual stress is not given to the chip due to the overall distortion of the printed circuit board and partial distortion such as at screw tightening portions.
Self heating (temperature increase) occurs when the power is turned ON, so the tolerance should be sufficient for the set thermal design.
<ul> <li>Carefully lay out the coil for the circuit board design of the non-magnetic shield type.</li> <li>A malfunction may occur due to magnetic interference.</li> </ul>
Use a wrist band to discharge static electricity in your body through the grounding wire.
On not expose the products to magnets or magnetic fields.
On not use for a purpose outside of the contents regulated in the delivery specifications.
The products listed on this catalog are intended for use in general electronic equipment (AV equipment, telecommunications equipment, home appliances, amusement equipment, computer equipment, personal equipment, office equipment, measurement equipment, industrial robots) under a normal operation and use condition.  The products are not designed or warranted to meet the requirements of the applications listed below, whose performance and/or quality require a more stringent level of safety or reliability, or whose failure, malfunction or trouble could cause serious damage to society, person or property.
If you intend to use the products in the applications listed below or if you have special requirements exceeding the range or conditions

- (1) Aerospace/Aviation equipment
- (2) Transportation equipment (cars, electric trains, ships, etc.)
- (3) Medical equipment
- (4) Power-generation control equipment

set forth in the each catalog, please contact us.

- (5) Atomic energy-related equipment
- (6) Seabed equipment
- (7) Transportation control equipment

- (8) Public information-processing equipment
- (9) Military equipment
- (10) Electric heating apparatus, burning equipment
- (11) Disaster prevention/crime prevention equipment
- (12) Safety equipment
- (13) Other applications that are not considered general-purpose applications

When designing your equipment even for general-purpose applications, you are kindly requested to take into consideration securing protection circuit/device or providing backup circuits in your equipment.



# **Inductors for High Frequency Circuits Multilayer Ceramic**

Product compatible with RoHS directive Halogen-free Compatible with lead-free solders

# Overview of MLG0603PPA Type

#### FEATURES

- O High Q type inductor for high-frequency circuits.
- Compared to the MLG0603P Series, has low direct current resistance for compatibility with large currents, optimal for low power consumption.
- Advanced monolithic structure is formed using a multilayering and sintering process with ceramic and conductive materials for Highfrequency.

#### APPLICATION

Smart phones, tablet terminals, high frequency modules (PAs, VCOs, FEMs, etc.), W-LAN, UWB, tuners and other high frequency circuits for the mobile communication industry

#### ■ PART NUMBER CONSTRUCTION

MLG	0603	PPA	2N2	В	Т	000
Series nam	L×W×H Dimensions (mm)	Characteristics	Inductance (nH)	Inductance tolerance	Packaging style	Internal code
	0603 0.6×0.3×0.3	PPA	2N2 2.2	C ±0.2nH	T Taping	000
				J ±5%		

### ■ OPERATING TEMPERATURE RANGE, PACKAGE QUANTITY, PRODUCT WEIGHT

	Temperat	ure range	Package quantity	Individual weight
Type	Operating	Storage		
туре	temperature	temperature*		
	(°C)	(°C)	(pieces/reel)	(mg)
MLG0603PPA	-55 to +125	-55 to +125	15000	0.2

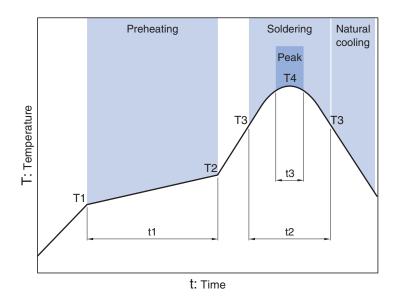
<sup>\*</sup> The Storage temperature range is for after the circuit board is mounted.

RoHS Directive Compliant Product: See the following for more details.https://product.tdk.com/info/en/environment/rohs/index.html

O Halogen-free: Indicates that CI content is less than 900ppm, Br content is less than 900ppm, and that the total CI and Br content is less than 1500ppm.



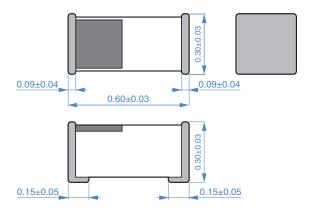
## ■ RECOMMENDED REFLOW PROFILE



Preheating		Soldering	I	Peak	Peak		
Temp.		Time	Temp.	Time	Temp.	Time	
T1	T2	t1	Т3	t2	T4	t3	
150°C	180°C	60 to 120s	230°C	30 to 60s	250 to 260°C	10s max.	



### ■SHAPE & DIMENSIONS



Dimensions in mm



### ■ RECOMMENDED LAND PATTERN



Dimensions in mm



### **■ ELECTRICAL CHARACTERISTICS**

#### **CHARACTERISTICS SPECIFICATION TABLE**

L		Q	L, Q measuring	Self-reson	ant	DC resist	tance	Rated current	Part No.*
			frequency	frequency					
(nH)	Tolerance	min.	(MHz)	(GHz)min.	(GHz)typ.	( $\Omega$ )max.	( $\Omega$ )typ.	(mA)max.	
2.2	±0.2nH	10	500	5.6	7.2	0.054	0.044	1400	MLG0603PPA2N2CT000
2.7	±0.2nH	10	500	5.5	7.1	0.065	0.057	1300	MLG0603PPA2N7CT000
3.3	±0.2nH	10	500	4.5	5.7	0.080	0.070	1200	MLG0603PPA3N3CT000
3.9	±0.2nH	10	500	4.4	5.6	0.100	0.093	1000	MLG0603PPA3N9CT000
4.7	±5%	10	500	3.9	5.0	0.138	0.109	900	MLG0603PPA4N7JT000

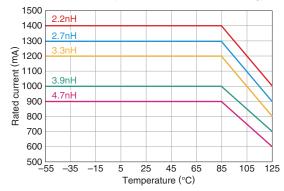
<sup>·</sup> Short bar residual inductance =0.48nH

#### O Measurement equipment

Measurement item	Product No.	Manufacturer
L, Q	4991A+16197A	Keysight Technologies
Self-resonant frequency	8720C	Keysight Technologies
DC resistance	Type-7561	Yokogawa

<sup>\*</sup> Equivalent measurement equipment may be used.

#### O Rated current vs. temperature characteristics (derating)





### **■ ELECTRICAL CHARACTERISTICS**

### **L, Q FREQUENCY CHARACTERISTICS TABLE**

L(nH)typ.					Q typ.					Part No.*
500MHz	800MHz	1.8GHz	2.0GHz	2.4GHz	500MHz	800MHz	1.8GHz	2.0GHz	2.4GHz	
2.2	2.2	2.3	2.3	2.4	20	25	35	36	39	MLG0603PPA2N2CT000
2.7	2.7	2.8	2.9	3.0	20	25	36	37	40	MLG0603PPA2N7CT000
3.3	3.3	3.5	3.6	3.9	16	19	26	27	28	MLG0603PPA3N3CT000
3.9	3.9	4.2	4.3	4.6	17	21	29	30	30	MLG0603PPA3N9CT000
4.7	4.7	5.1	5.4	5.9	16	19	26	26	26	MLG0603PPA4N7JT000

<sup>\*</sup> Please contact us for information on inductance tolerance, G ( $\pm 2\%$ ).

#### O Measurement equipment

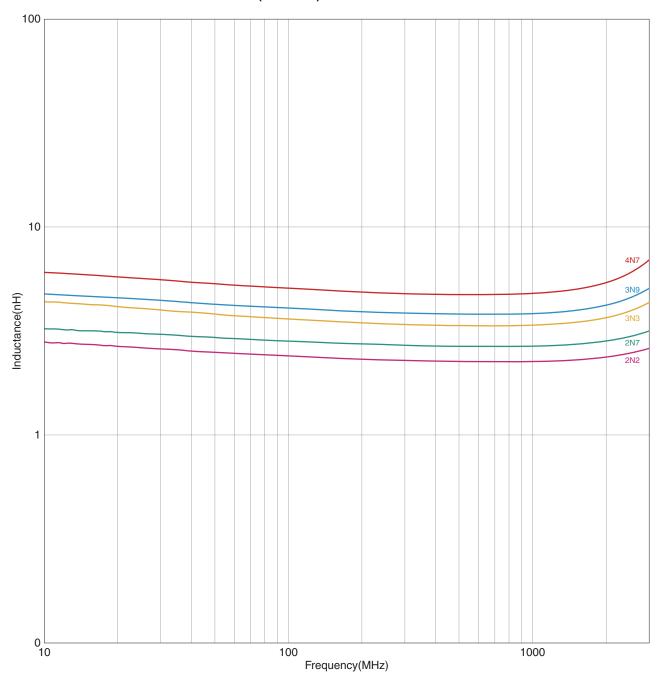
Product No.	Manufacturer
4991A+16197A	Keysight Technologies

<sup>\*</sup> Equivalent measurement equipment may be used.



## **ELECTRICAL CHARACTERISTICS**

□ L FREQUENCY CHARACTERISTICS GRAPH (EXAMPLE)



O Measurement equipment

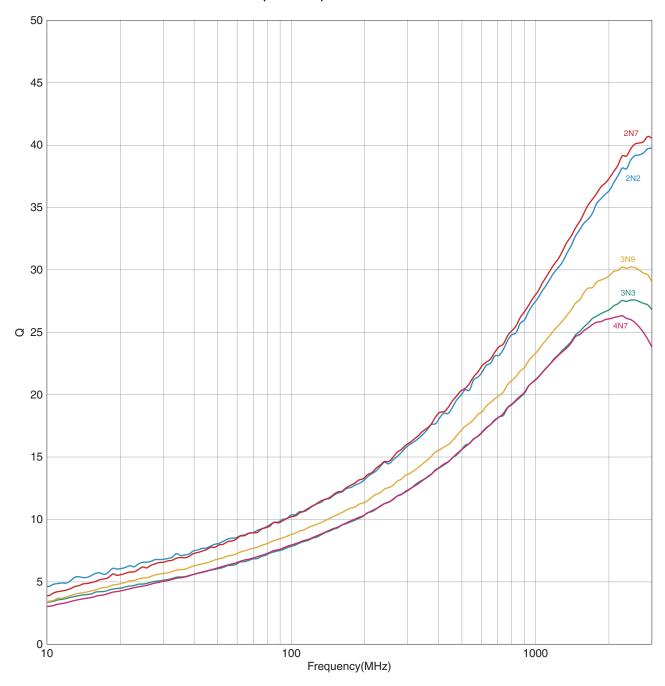
Product No.	Manufacturer
E4991A+16197A	Keysight Technologies

<sup>\*</sup> Equivalent measurement equipment may be used.



## **ELECTRICAL CHARACTERISTICS**

### □Q FREQUENCY CHARACTERISTICS GRAPH (EXAMPLE)



 $\bigcirc$  Measurement equipment

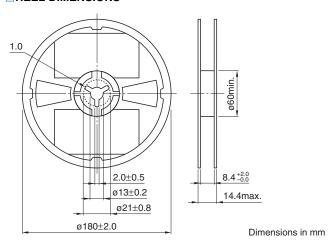
Product No.	Manufacturer
E4991A+16197A	Keysight Technologies

<sup>\*</sup> Equivalent measurement equipment may be used.

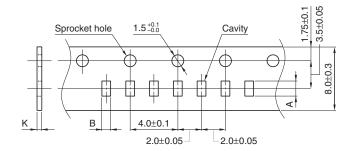


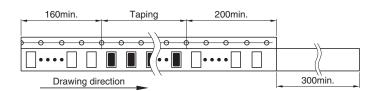
# ■PACKAGING STYLE

#### REEL DIMENSIONS



#### **TAPE DIMENSIONS**





Type	Α	В	K
MLG0603PPA	0.68+0.05	0.38+0.05	0.5 max

# **X-ON Electronics**

Largest Supplier of Electrical and Electronic Components

Click to view similar products for Fixed Inductors category:

Click to view products by TDK manufacturer:

Other Similar products are found below:

MLZ1608M6R8WTD25 MLZ1608N6R8LT000 MLZ1608N3R3LTD25 MLZ1608N3R3LTD00 MLZ1608N150LT000 MLZ1608N150WTD00 MLZ1608M150WTD00 MLZ1608M1SWTD00 MLZ1608M1SWTD00 MLZ1608N1R5WTD00 MLZ1608N1R5WTD00 MLZ1608N1R5WTD00 MLZ1608N1R5WTD00 B82432C1333K000 PCMB053T-1R0MS PCMB053T-1R5MS PCMB104T-1R5MS CR32NP-100KC CR32NP-151KC CR32NP-180KC CR32NP-181KC CR32NP-180KC CR32NP-181KC CR32NP-390KC CR32NP-390KC CR32NP-389MC CR32NP-680KC CR32NP-820KC CR32NP-8R2MC CR43NP-390KC CR43NP-560KC CR43NP-680KC CR54NP-181KC CR54NP-470LC CR54NP-820KC CR54NP-8R5MC MGDQ4-00004-P MGDU1-00016-P MHL1ECTTP18NJ MHL1JCTTD12NJ PE-51506NL PE-53601NL PE-53630NL PE-53824SNLT PE-62892NL PE-92100NL PG0434.801NLT PG0936.113NLT PM06-2N7 PM06-39NJ HC2LP-R47-R HC3-2R2-R HC8-1R2-R