
RD*G SERIES SPACE-SAVING D-SUBMINIATURE

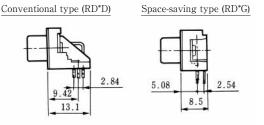
General

The "RD*G" Series Right-angled D-Subminiature connectors are specially developed to answer the needs for smaller and lighter equipment such as personal computers peripherals and workstations. The PCB mounting section has been reduced in size while the mating section maintains the same configuration as the conventional models. Female 9, 15 and 25 position sizes sre available.



Features

- 35% Space-saving is achieved in terms of depth and mounting area as compared to the conventional models (HIROSE's RD%D)
- (2) Weight is approximately 10% less than conventional models.
- (3) Full interchangeability in terms of mating with conventional D-Subminiature connectors. The mating section meets the international standard.
- (4) For smoother insertion and withdrawal, reliable partly gold-plated tulip-shaped contacts are used (same as the conventional models).
- (5) The lock pin grounding system which solders directly to the substrate eliminates troublesome hold down hardware.
- (6) Since they are fixed to the insulator (caulked), the metallic shells and lock pins do not become loose even when the lock screws are removed. This has improved assembly productivity of the units.



- (7) Two lock pin lengths for substrate thickness: t-1.2mm (0.05") and t-1.6mm (0.062") are available.
- (8) These are two Dip post lengths of 3.5mm and 2.8mm.
- (9) The new connectors are suitable for robotic insertion.
- (10) UL94V-0 insulator material offers excellent heat resistant and chemical resistant capability.
- (11) Metal shell structure offers improved grounding and EMI immunity.

Application

Electronic equipment such as personal computers, peripherals, workstations, measuring instruments, communications equipment, FA and control devices.

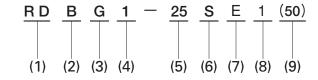
Electrical and Environmental

Electrical performance				
Current capacity	3A			
Voltage rating	350V AC			
Insulation resistance	5,000 ohms min. at 500V DC			
Contact resistance	25m ohms max at 100mA DC			
Withstanding voltage	1,250V AC r.m.s. for one minute			

Materials

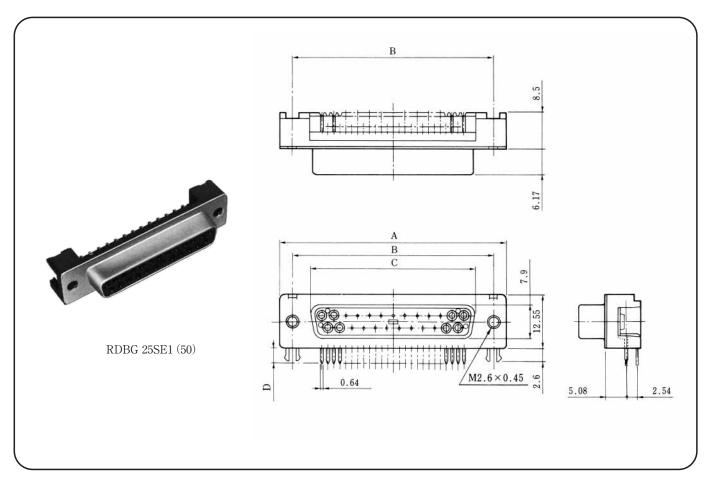
Materials				
Shell	Copper	Nickel plating		
Insulator	PBT	Black (UL94V-0)		
Contact	Copper alloy	Nickel plating + selective gold plating		
Lock pin	Copper alloy	Tin plating		

Ordering Informations



- (1) Series name: D Sub-right angled
- (2) Shell size: E (9), A (15), B (25)
- (3) Model type: G=Space saving type
- (4) Dip post length: Blank=3.5mm (.138") 1=2.8mm (.110")
- (5) No of contacts: 9, 15, 25
- (6) Connector style: S=Female
- (7) Mounting style: E=Grounding lock pin
- (8) Applicable board thickness: 1=(t1.6mm) 1.6mm (0.62"), 2=(t1.2mm) 1.2mm(0.50")
- (9) Specification contents(50): Nickel plating

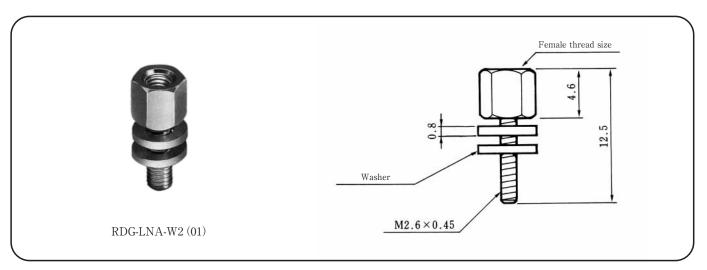
Female Connector



							Uı	nit: mm		
HRS No	Part No.	No. of Contacts	А	В	С	D	Applicable substrate thickness	RoHS		
CL211-5200-7-50	RDEG-9SE1 (50)	9 30.81	0	0 20.0	30.81 24.99	9 16.34		1.6		
CL211-5201-0-50	RDEG-9SE2 (50)		30.81 24.99	24.99 10.34		1.2	1			
CL211-5204-8-50	RDAG-15SE1 (50)	- 15 39.14	15	20.1.4	33.32	24.66	3.5	1.6		
CL211-5205-0-50	RDAG-15SE2 (50)		39.14	33.32	24.00	3.5	1.2			
CL211-5206-3-50	RDBG-25SE1 (50)	- 25	95	25	53.04	47.04	38.38		1.6	
CL211-5207-6-50	RDBG-25SE2 (50)		33.04	47.04	30.30		1.2	YES		
CL211-5250-5-50	RDEG1-9SE1 (50)	9	0	0	30.81	24.99	16.34		1.6	112.5
CL211-5251-8-50	RDEG1-9SE2 (50)		50.61	24.99	10.54		1.2			
CL211-5254-6-50	RDAG1-15SE1 (50)	15	15	39.14	33.32	24.66	2.8	1.6		
CL211-5255-9-50	RDAG1-15SE2 (50)		39.14	33.32	24.00	2.0	1.2			
CL211-5256-1-50	RDBG1-25SE1 (50)	- 25	53.04	47.04	38.38		1.6			
CL211-5257-4-50	RDBG1-25SE2 (50)		55.04	47.04	30.30		1.2			

Dec.1.2018 Copyright 2018 HIROSE ELECTRIC CO., LTD. All Rights Reserved.

Locking Screw

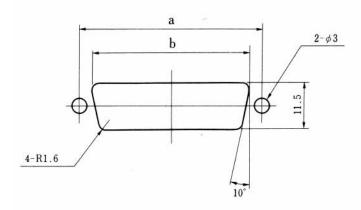


HRS No	Part No.	Female thread size	No. of washers	Applicable panel thickness	Packaging unit (per bag)	RoHS
CL211-5180-1-01	RDG-LNA (01)		0	1.6~2.0		
CL211-5181-4-01	RDG-LNA-W1 (01)	M2.6×0.45	1	0.8~1.2	100pieces	
CL211-5182-7-01	RDG-LNA-W2 (01)		2	0~0.4		YES
CL211-5183-0-01	RDG-LNA (4-40) (01)		0	1.6~2.0		TES
CL211-5184-2-01	RDG-LNA (4-40)-W1 (01)	No.4-40UNC	1	0.8~1.2	100pieces	
CL211-5185-5-01	RDG-LNA (4-40)-W2 (01)		2	0~0.4		

*All models are nickel-plated

Panel Mounting Dimensions

For hexagon locking screws



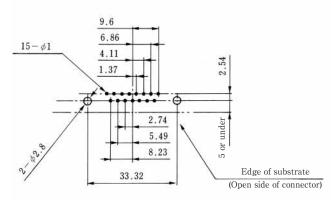
	Unit: mm			
Shell Size	а	b		
Е	24.99	20.2		
А	33.32	28.6		
В	47.04	42.3		

PC Board Layout (mm)

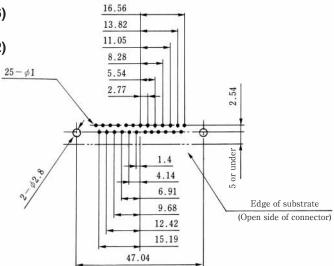
- RDEG-9SE1 (50) (Substrate thickness t=1.6)
- RDEG1-9SE1 (50) (Substrate thickness t=1.6)
- RDEG-9SE2 (50) (Substrate thickness t=1.2)
- RDEG1-9SE2 (50) (Substrate thickness t=1.2)

 $9-\phi1$ 2.74 1.37 1.37 24.99Edge of substrate (Open side of connector)

- RDEG-15SE1 (50) (Substrate thickness t=1.6)
- RDEG1-15SE1 (50) (Substrate thickness t=1.6)
- RDEG-15SE2 (50) (Substrate thickness t=1.2)
- RDEG1-15SE2 (50) (Substrate thickness t=1.2)



- RDEG-25SE1 (50) (Substrate thickness t=1.6)
- RDEG1-25SE1 (50) (Substrate thickness t=1.6)
- RDEG-25SE2 (50) (Substrate thickness t=1.2)
- RDEG1-25SE2 (50) (Substrate thickness t=1.2)



X-ON Electronics

Largest Supplier of Electrical and Electronic Components

Click to view similar products for D-Sub Standard Connectors category:

Click to view products by Hirose manufacturer:

Other Similar products are found below :

DCM37S732N DAM15P500 DEV09S364GTLF DEM09P032N DDM50P732N DAM15S332N 173109-2218 173109-2466 173109-2436 173109-2435 56F706-005-LI 56F711-015 015-0341-000 015-0372-008 015-8544-011 017041-0005 020419-0104 012-0515-000 012-9507-034 012-9507-114 012-9534-001 020745-0008 609-25P M24308/2-23Z M243082310F M243082410F M243082411F M24308/4-21 CT1A18-11PSA206 CT1N36-5SC CT2-16S-17PS CT2-20-15PCAU CT2-24-12PS CT2-24-28PSF127A206 CT2-32-9PC CT6F9767-14-4-14S-5PC CT6FA10SL-4PS CT7-18-10SC CT7-18-10SCAU CT7-18-12SCAU CT7-18-1PC CT7-18-1PCAU CT7-18-21SCAU M83513/01-FC M83723/76W24619 L/C M85049/48-3-2F 69001-865 6STD09PCM99B70X 6STD09SCM99B30X 6STD09SCT99S40X