⇔TDK

Inductors for decoupling circuits Soft termination KLZ-HR series (for automotive)





#### FEATURES

- O The KLZ series include inductors for decoupling circuits that have top-class DC superimposition characteristics and low DC resistance.
- O They are compatible with wide frequency band noise, from low to high frequency.
- O Guide electric property resin absorbs external stress, and mechanical stress, resistance force to thermal shock is improved.
- Easing by conductive resin thermal stress, and respond for High-temperature environment of 150°C, too.
- Operating temperature range: -55 to +150°C (including self-temperature rise)

O Compliant with AEC-Q200

#### APPLICATION

Automotive equipment, smart phones, tablet terminals, note PCs, various modules such as camera modules, DSCs, video games, portable memory audio devices, navigation systems, PNDs, WLANs, SSDs

O Application guides: Car Infotainment

#### PART NUMBER CONSTRUCTION

KLZ	2012	М	HR	1R0	W	Т	D25
Series name	L×W×H dimensions 2.0×1.25×0.85 mm 2.0×1.25×1.25 mm	Product internal code	Specifications (Grade)	Inductance (µH)	Characteristic type	Packaging style	Internal code

#### CHARACTERISTICS SPECIFICATION TABLE

Туре	L		Thickness	L measuring	g conditions	DC resistance	Isat*1	Itemp*2	Part No.
			т	Frequency	Current				
	(µH)	Tolerance	(mm)	(MHz)	(mA)	<b>(</b> Ω <b>)±30%</b>	(mA)	(mA)	
	1.0	±20%	1.25	2	0.1	0.10	700	800	KLZ2012MHR1R0HTD25
Liltro lorgo	2.2	±20%	1.25	2	0.1	0.16	400	600	KLZ2012MHR2R2HTD25
Ultra-large current	3.3	±20%	1.25	2	0.1	0.20	350	500	KLZ2012MHR3R3HTD25
current	4.7	±20%	1.25	2	0.1	0.34	300	400	KLZ2012MHR4R7HTD25
	10.0	±20%	1.25	2	0.1	0.68	200	300	KLZ2012MHR100HTD25
	1.00	±20%	0.85	10	1.0	0.10	280	900	KLZ2012AHR1R0WTD25
Lorgo	2.20	±20%	0.85	10	1.0	0.15	210	650	KLZ2012AHR2R2WTD25
Large current	4.70	±20%	0.85	2	0.1	0.30	180	500	KLZ2012MHR4R7WTD25
current	22.0	±20%	1.25	2	0.1	1.25	100	220	KLZ2012PHR220WTD25
	47.0	±20%	1.25	2	0.1	3.70	50	170	KLZ2012MHR470WTD25
Low resistance	100.0	±20%	1.25	2	0.1	3.50	30	140	KLZ2012NHR101LTD25

\*1 Current assumed when inductance ratio has decreased by 50% max..

\*2 Current assumed when temperature has risen to 20°C max. (reference value). Operating temperature environment at this time: 130°C max.

#### Measurement equipment

Measurement item	Product No.	Manufacturer
L	4294A+16034G	Keysight Technologies
DC resistance	Type-7561	Yokogawa

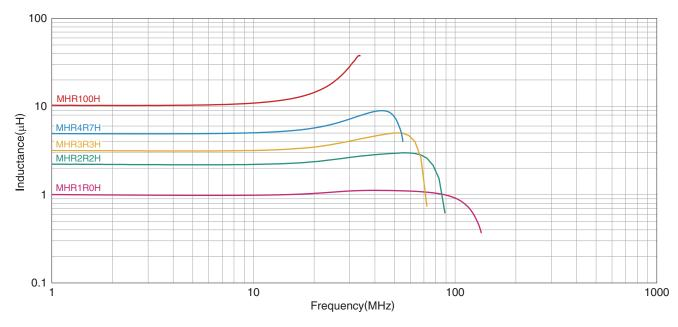
\* Equivalent measurement equipment may be used.



20181212

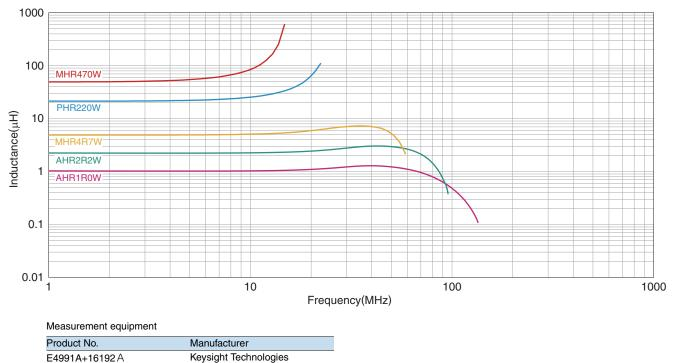
# KLZ2012-HR type

#### L FREQUENCY CHARACTERISTICS H CHARACTERISTIC PRODUCT



Measurement equipment	Measurement equipment				
Product No.	Manufacturer				
E4991A+16192A	Keysight Technologies				
* Equivalent measurement equipment may be used.					

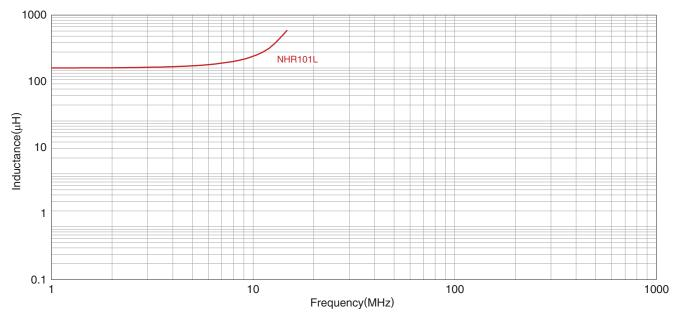
### L FREQUENCY CHARACTERISTICS W CHARACTERISTIC PRODUCT



\* Equivalent measurement equipment may be used.

Please be sure to request delivery specifications that provide further details on the features and specifications of the products for proper and safe use. Please note that the contents may change without any prior notice due to reasons such as upgrading. (2/9)

### L FREQUENCY CHARACTERISTICS L CHARACTERISTIC PRODUCT



#### Measurement equipment

Product No.	Manufacturer	
E4991A+16192A	Keysight Technologies	
* Equivalent measurement equipment may be used.		

Please be sure to request delivery specifications that provide further details on the features and specifications of the products for proper and safe use.

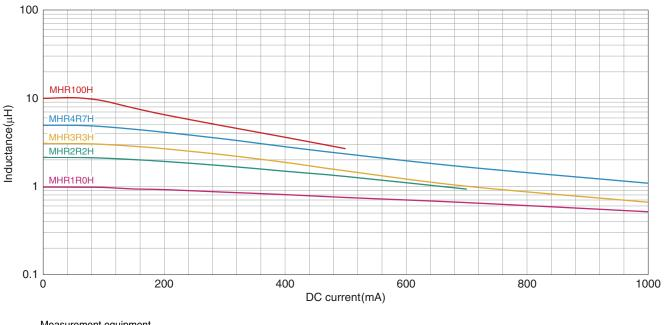
 (3/9)

 Please note that the contents may change without any prior notice due to reasons such as upgrading.

 20181212

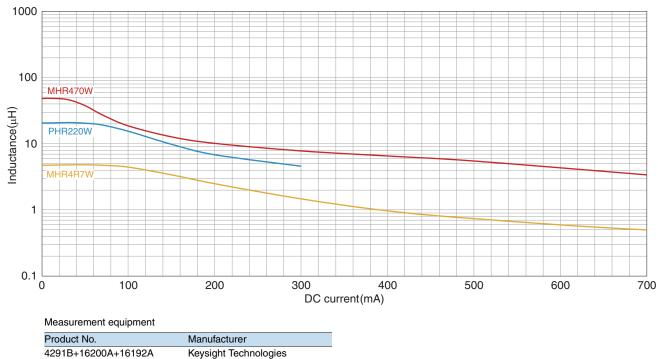
# KLZ2012-HR type

#### ■ INDUCTANCE VS. DC BIAS CHARACTERISTICS H CHARACTERISTIC PRODUCT



Measurement equipment	
Product No.	Manufacturer
4291B+16200A+16192A	Keysight Technologies
* Equivalent measurement e	equipment may be used.

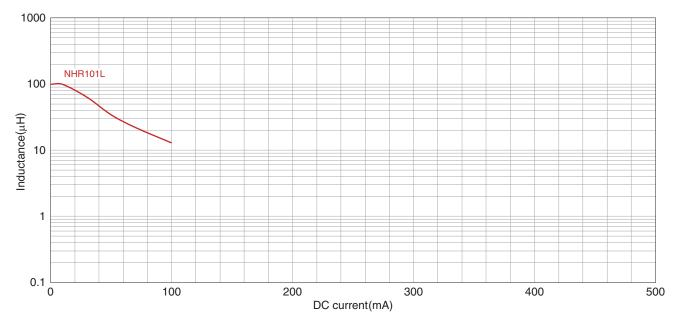
### ■ INDUCTANCE VS. DC BIAS CHARACTERISTICS W CHARACTERISTIC PRODUCT



\* Equivalent measurement equipment may be used.

Please be sure to request delivery specifications that provide further details on the features and specifications of the products for proper and safe use. Please note that the contents may change without any prior notice due to reasons such as upgrading. (4/9)

### ■ INDUCTANCE VS. DC BIAS CHARACTERISTICS L CHARACTERISTIC PRODUCT



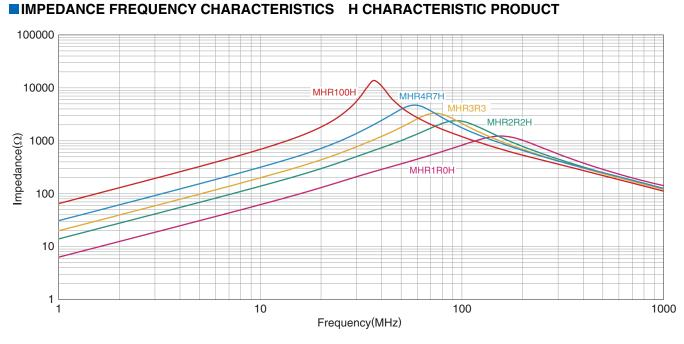
Measurement equipment

Product No.	Manufacturer
4291B+16200A+16192A	Keysight Technologies

\* Equivalent measurement equipment may be used.

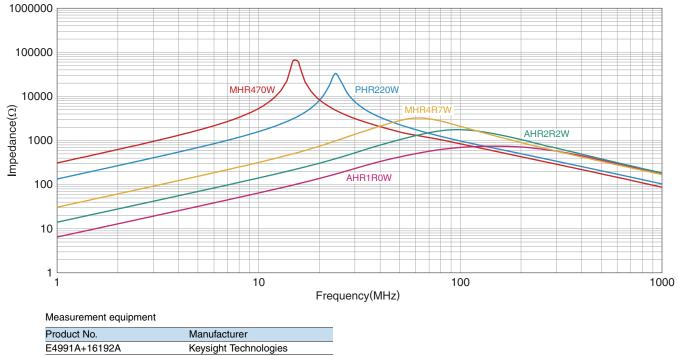
Please be sure to request delivery specifications that provide further details on the features and specifications of the products for proper and safe use.
(5/9)
Please note that the contents may change without any prior notice due to reasons such as upgrading.
20181212

# KLZ2012-HR type



Measurement equipment	Measurement equipment				
Product No.	Manufacturer				
E4991A+16192A	Keysight Technologies				
* Equivalent measurement equipment may be used.					

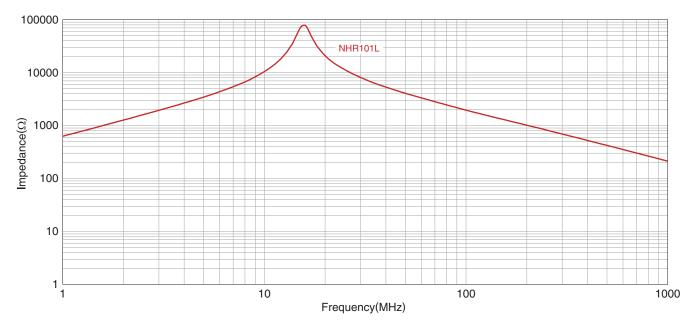
## ■ IMPEDANCE FREQUENCY CHARACTERISTICS W CHARACTERISTIC PRODUCT



\* Equivalent measurement equipment may be used.

Please be sure to request delivery specifications that provide further details on the features and specifications of the products for proper and safe use. (6/9) Please note that the contents may change without any prior notice due to reasons such as upgrading.

#### ■ IMPEDANCE FREQUENCY CHARACTERISTICS L CHARACTERISTIC PRODUCT



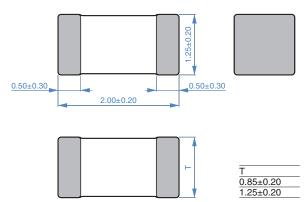
Measurement equipment

Product No.	Manufacturer		
E4991A+16192A	Keysight Technologies		
* Equivalant massurament equipment may be used			

\* Equivalent measurement equipment may be used.

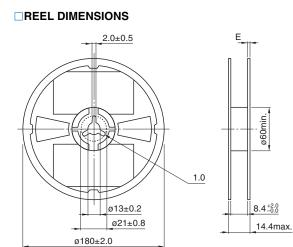
Please be sure to request delivery specifications that provide further details on the features and specifications of the products for proper and safe use.
(7/9)
Please note that the contents may change without any prior notice due to reasons such as upgrading.
20181212

### SHAPE & DIMENSIONS



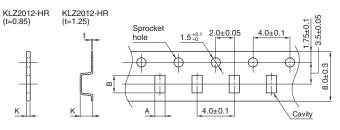
Dimensions in mm

#### PACKAGING STYLE



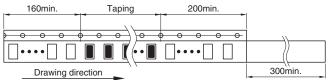
Dimensions in mm

#### **TAPE DIMENSIONS**



Dimensions in mm

Туре		A	В	К
KLZ2012-HR	t=0.85	1.5±0.2	2.3±0.2	1.1 max.
KLZZUIZ-FIN	t=1.25	1.5±0.2	2.3±0.2	1.5 max.



(8/9)

#### **PACKAGE QUANTITY**

Package	t=0.85mm	4000 pcs/reel
quantity	t=1.25mm	2000 pcs/reel

#### **TEMPERATURE RANGE, INDIVIDUAL WEIGHT**

Туре	Operating temperature range*	Storage temperature range**	Individual weight		
t=0.85mm	–55 to +150 °C	–55 to +150 °C	10 mg		
t=1.25mm	–55 to +150 °C	–55 to +150 °C	14 mg		
* Operating to	Operating temperature range includes self-temperature rise				

Operating temperature range includes self-temperature rise. \*\* The storage temperature range is for after the assembly.

#### RECOMMENDED LAND PATTERN

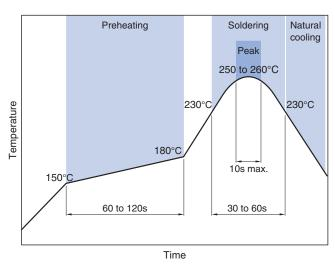


Dimensions in mm

Dimensions in mm

A Please be sure to request delivery specifications that provide further details on the features and specifications of the products for proper and safe use. Please note that the contents may change without any prior notice due to reasons such as upgrading. 20181212

### RECOMMENDED REFLOW PROFILE



### **REMINDERS FOR USING THESE PRODUCTS**

Before using these products, be sure to request the delivery specifications.

# SAFETY REMINDERS

Please pay sufficient attention to the warnings for safe designing when using this products.

<ul> <li>The storage period is less than 12 months. Be sure to follow the storage conditions (temperature: 5 to 40°C, humidity: 10 to 75% RH or less).</li> <li>If the storage period elapses, the soldering of the terminal electrodes may deteriorate.</li> </ul>	
O Do not use or store in locations where there are conditions such as gas corrosion (salt, acid, alkali, etc.).	
O Before soldering, be sure to preheat components.	
	e difference between the solder temperature and chip temperature
<ul> <li>Soldering corrections after mounting should be within the range of If overheated, a short circuit, performance deterioration, or lifespan</li> </ul>	-
O When embedding a printed circuit board where a chip is mounted to a set, be sure that residual stress is not given to the chip due to the overall distortion of the printed circuit board and partial distortion such as at screw tightening portions.	
Self heating (temperature increase) occurs when the power is turned ON, so the tolerance should be sufficient for the set thermal design.	
<ul> <li>Carefully lay out the coil for the circuit board design of the non-mag A malfunction may occur due to magnetic interference.</li> </ul>	netic shield type.
$\bigcirc$ Use a wrist band to discharge static electricity in your body through	the grounding wire.
○ Do not expose the products to magnets or magnetic fields.	
$\bigcirc$ Do not use for a purpose outside of the contents regulated in the delivery specifications.	
<ul> <li>The products listed on this catalog are intended for use in general electronic equipment (AV equipment, telecommunications equipment, home appliances, amusement equipment, computer equipment, personal equipment, office equipment, measurement equipment, industrial robots) under a normal operation and use condition.</li> <li>The products are not designed or warranted to meet the requirements of the applications listed below, whose performance and/or quality require a more stringent level of safety or reliability, or whose failure, malfunction or trouble could cause serious damage to society, person or property.</li> <li>If you intend to use the products in the applications listed below or if you have special requirements exceeding the range or conditions set forth in the each catalog, please contact us.</li> </ul>	
<ul> <li>(1) Aerospace/aviation equipment</li> <li>(2) Transportation equipment (electric trains, ships, etc.)</li> <li>(3) Medical equipment</li> <li>(4) Power-generation control equipment</li> <li>(5) Atomic energy-related equipment</li> <li>(6) Seabed equipment</li> <li>(7) Transportation control equipment</li> <li>When designing your equipment even for general-purpose application tection circuit/device or providing backup circuits in your equipment.</li> </ul>	<ul> <li>(8) Public information-processing equipment</li> <li>(9) Military equipment</li> <li>(10) Electric heating apparatus, burning equipment</li> <li>(11) Disaster prevention/crime prevention equipment</li> <li>(12) Safety equipment</li> <li>(13) Other applications that are not considered general-purpose applications</li> <li>applications</li> </ul>

A Please be sure to request delivery specifications that provide further details on the features and specifications of the products for proper and safe use. Please note that the contents may change without any prior notice due to reasons such as upgrading. (9/9)

### **X-ON Electronics**

Largest Supplier of Electrical and Electronic Components

Click to view similar products for Fixed Inductors category:

Click to view products by TDK manufacturer:

Other Similar products are found below :

MLZ1608M6R8WTD25 MLZ1608N6R8LT000 MLZ1608N3R3LTD25 MLZ1608N3R3LT000 MLZ1608N150LT000 MLZ1608M150WTD25 MLZ1608M3R3WTD25 MLZ1608M3R3WT000 MLZ1608M150WT000 MLZ1608A1R5WT000 MLZ1608N1R5LT000 B82432C1333K000 PCMB053T-1R0MS PCMB053T-1R5MS PCMB104T-1R5MS CR32NP-100KC CR32NP-151KC CR32NP-180KC CR32NP-181KC CR32NP-1R5MC CR32NP-390KC CR32NP-3R9MC CR32NP-680KC CR32NP-820KC CR32NP-8R2MC CR43NP-390KC CR43NP-560KC CR43NP-680KC CR54NP-181KC CR54NP-470LC CR54NP-820KC CR54NP-8R5MC MGDQ4-00004-P MGDU1-00016-P MHL1ECTTP18NJ MHL1JCTTD12NJ PE-51506NL PE-53601NL PE-53630NL PE-53824SNLT PE-62892NL PE-92100NL PG0434.801NLT PG0936.113NLT PM06-2N7 PM06-39NJ HC2LP-R47-R HC2-R47-R HC3-2R2-R HC8-1R2-R