



# Pulse transformers

For LAN interface (1000BASE-T/2.5GBASE-T/5GBASE-T, PoE+[600mA])



**ALT4532P** 

4532 [1812 inch]\*

\* Dimensions Code JIS[EIA]



# REMINDERS FOR USING THESE PRODUCTS

Before using these products, be sure to request the delivery specifications.

# SAFETY REMINDERS

Please pay sufficient attention to the warnings for safe designing when using this products.

⚠ REMINDERS
The storage period is less than 12 months. Be sure to follow the storage conditions (temperature: 5 to 40°C, humidity: 10 to 75% RH o less).  If the storage period elapses, the soldering of the terminal electrodes may deteriorate.
Do not use or store in locations where there are conditions such as gas corrosion (salt, acid, alkali, etc.).
Before soldering, be sure to preheat components.  The preheating temperature should be set so that the temperature difference between the solder temperature and chip temperature does not exceed 150°C.
Soldering corrections after mounting should be within the range of the conditions determined in the specifications. If overheated, a short circuit, performance deterioration, or lifespan shortening may occur.
When embedding a printed circuit board where a chip is mounted to a set, be sure that residual stress is not given to the chip due to the overall distortion of the printed circuit board and partial distortion such as at screw tightening portions.
Self heating (temperature increase) occurs when the power is turned ON, so the tolerance should be sufficient for the set therma design.
Carefully lay out the coil for the circuit board design of the non-magnetic shield type.  A malfunction may occur due to magnetic interference.
Use a wrist band to discharge static electricity in your body through the grounding wire.
Do not expose the products to magnets or magnetic fields.
Do not use for a purpose outside of the contents regulated in the delivery specifications.
The products listed on this catalog are intended for use in general electronic equipment (AV equipment, telecommunications equipment, home appliances, amusement equipment, computer equipment, personal equipment, office equipment, measurement equipment, industrial robots) under a normal operation and use condition.  The products are not designed or warranted to meet the requirements of the applications listed below, whose performance and/or quality require a more stringent level of safety or reliability, or whose failure, malfunction or trouble could cause serious damage to society

- (1) Aerospace/aviation equipment
- (2) Transportation equipment (cars, electric trains, ships, etc.)
- (3) Medical equipment

person or property.

(4) Power-generation control equipment

set forth in the each catalog, please contact us.

- (5) Atomic energy-related equipment
- (6) Seabed equipment
- (7) Transportation control equipment

- (8) Public information-processing equipment
- (9) Military equipment
- (10) Electric heating apparatus, burning equipment
- (11) Disaster prevention/crime prevention equipment
- (12) Safety equipment
- (13) Other applications that are not considered general-purpose applications

When designing your equipment even for general-purpose applications, you are kindly requested to take into consideration securing protection circuit/device or providing backup circuits in your equipment.

If you intend to use the products in the applications listed below or if you have special requirements exceeding the range or conditions



# **Pulse transformers**

Product compatible with RoHS directive
Halogen-free
Compatible with lead-free solders

## For LAN interface

(1000BASE-T/2.5GBASE-T/5GBASE-T, PoE+[600mA])

# **Overview of the ALT series**


#### FEATURES

- O The ALT series contains wound chip type pulse transformers developed for LANs.
- Ocompatible with 1000BASE-T/2.5GBASE-T/5GBASE-T PoE+[600mA].
- O High-quality product that uses auto winding.
- Oconforms to the RoHS directive.

#### APPLICATION

LAN interfaces of various devices including network devices, communication equipment, digital consumer electronics, etc.

#### ■ PART NUMBER CONSTRUCTION



## ■ OPERATING TEMPERATURE RANGE, PACKAGE QUANTITY, PRODUCT WEIGHT

	Temperat	ure range	Package quantity	Individual weight
Туре	Operating temperature*	Storage temperature**		
	(°C)	(°C)	(pieces/reel)	(mg)
ALT4532P	-40 to +105	-40 to +85	2,000	160

<sup>\*</sup> Operating temperature range includes self-temperature rise.

<sup>\*\*</sup> The storage temperature range is for after the assembly.

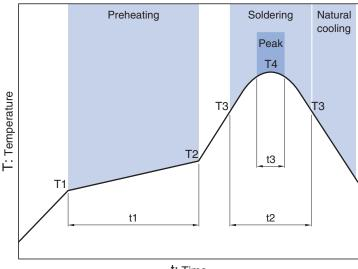
RoHS Directive Compliant Product: See the following for more details.https://product.tdk.com/info/en/environment/rohs/index.html

O Halogen-free: Indicates that CI content is less than 900ppm, Br content is less than 900ppm, and that the total CI and Br content is less than 1500ppm.



# **Overview of the ALT series**

# ■ RECOMMENDED REFLOW PROFILE



t: Time

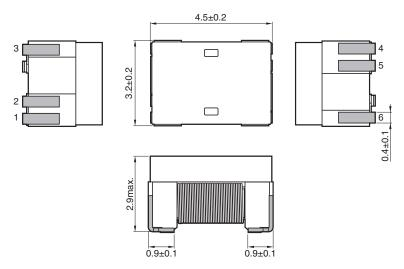
Preheating		Soldering	l	Peak		
Temp. Time		Temp.	Time	Temp.	Time	
T1	T2	t1	Т3	t2	T4	t3
150°C	180°C	60 to 120s	230°C	10 to 30s	245°C	5s max.



# **ALT** series

# **ALT4532P** type

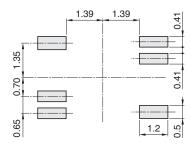
### **SHAPE & DIMENSIONS**





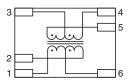
Dimensions in mm

# ■ RECOMMENDED LAND PATTERN



Dimensions in mm

## **■CIRCUIT DIAGRAM**



There is no directivity.



# ALT series ALT4532P type

## ■ ELECTRICAL CHARACTERISTICS

#### **CHARACTERISTICS SPECIFICATION TABLE**

Turn ratio	Inductance [DC bias 8mA, 100kHz]	Insertion loss	Inter-winding stray capacitance [100kHz]	Rated current*	Thickness T	Part No.
162:534	①-② ⑤-④	12-54				
	(μH)min.	(dB)max.	(pF)max.	(mA)max.	(mm)max.	
1CT : 1CT	180	0.9 at 1-100MHz 1.4 at 100-200MHz	35	600	2.9	ALT4532P-181-T05G

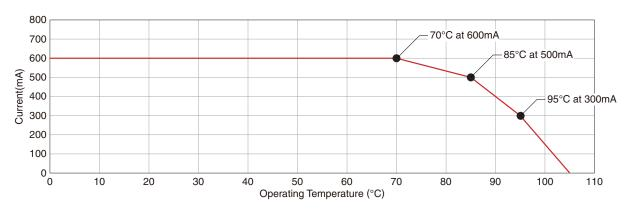
<sup>\*</sup> Temperature derating was considered for the rated current.

## O Measurement equipment

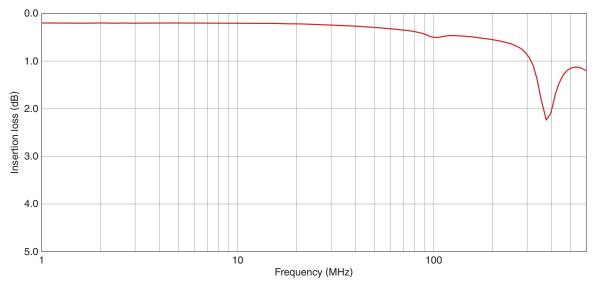
Measurement item	Product No.	Manufacturer
Inductance	4284A	Keysight Technologies
Insertion loss	E5071C	Keysight Technologies
Inter-winding stray capacitance	4284A	Keysight Technologies

<sup>\*</sup> Equivalent measurement equipment may be used.

### ☐ TEMPERATURE CHARACTERISTICS (DERATING)



#### ☐ INSERTION LOSS VS. FREQUENCY CHARACTERISTICS



O Measurement equipment

Product No.	Manufacturer
E5071C	Keysight Technologies

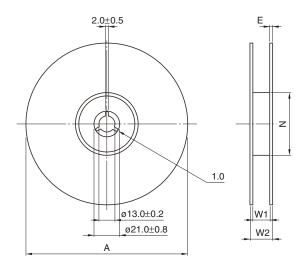
<sup>\*</sup> Equivalent measurement equipment may be used.



# **ALT** series

# Packaging style

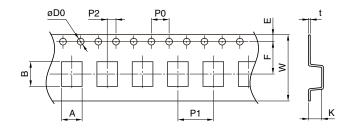
### **REEL DIMENSIONS**



Туре	Α	W1	W2	N	Е	
ALT4532P	<b>ALT4532P</b> ø330±2		17.5±1	100±1	2 typ.	

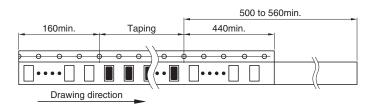
Dimensions in mm

## **TAPE DIMENSIONS**



Dimensions in mm

Туре	Α	В	ØD0	Е	F	P0	P1	P2	W	K	t
ALT4532P	3.6±0.1	4.9±0.1	1.5+0.1/0	1.75±0.1	5.5±0.05	4.0±0.1	8.0±0.1	2.0±0.1	12.0±0.2	3.25max.	0.3±0.05



Dimensions in mm

# **X-ON Electronics**

Largest Supplier of Electrical and Electronic Components

Click to view similar products for Pulse Transformers category:

Click to view products by TDK manufacturer:

Other Similar products are found below:

IF-18-0269-N PHT-068 PT5010 PE-65457NLT T60403-D4721-X088 H1183NLT CTX33-18971-R HM2108NLT PA1825NLT

HM0068ANLT PA0510NL PE-6292 P0584ANL CX2044LNL PG1427.001NLT Q4470-CLB 750313723 TGMR-512V6LF HM1331NL

TGMR-430V8LF TGMR-501V6LF 76615/1C B82804A0304A225 TGM-040P3RL IT 238 HM41-11210LF TGM-210NSRL TGM240NSRL TGMR-511V6LF TGM-240NSLF TGM-030P3RL CTX16-17360 ITNA-0239-D202 TGM-H280V8LF TGM-340NARL T60403D4097-X052 ITRB-0239-D502 TGM-H240V8LF 78601/2JC-R TGAD-292NARL HX6096NLT 78601/2MC-R T60403-D4215-X177

78613/1JC 600PA H1183NL TGMR-502V6LF CTX02-13664 TGMR-380V6LF T60403-F5046-X008