

## Vishay Semiconductors

# **Small Signal Fast Switching Diode**



#### **FEATURES**

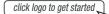
- Silicon epitaxial planar diode
- · For general purpose and switching
- AEC-Q101 qualified available
- Base P/N-E3 RoHS-compliant, commercial grade





- Base P/N-HE3 RoHS-compliant, AEC-Q101 qualified
- Material categorization: for definitions of compliance please see <a href="https://www.vishav.com/doc?99912"><u>www.vishav.com/doc?99912</u></a>

### **DESIGN SUPPORT TOOLS**





#### **MECHANICAL DATA**

Case: SOD-123

Weight: approx. 10.3 mg
Packaging codes / options:

18/10K per 13" reel (8 mm tape), 10K/box 08/3K per 7" reel (8 mm tape), 15K/box

PARTS TABLE					
PART	ORDERING CODE TYPE MARKING CIRCUIT CONFIGURATION		REMARKS		
1N4150W	1N4150W-E3-08 or 1N4150W-E3-18	A4	Single	Tape and reel	
	1N4150W-HE3-08 or 1N4150W-HE3-18	A4	Single		

ABSOLUTE MAXIMUM RATINGS (T <sub>amb</sub> = 25 °C, unless otherwise specified)						
PARAMETER	TEST CONDITION	SYMBOL	VALUE	UNIT		
Repetitive peak reverse voltage		$V_{RRM}$	50	V		
Maximum average forward rectified current		I <sub>F(AV)</sub>	200	mA		
Maximum power dissipation (1)		P <sub>tot</sub>	410	mW		

THERMAL CHARACTERISTICS (T <sub>amb</sub> = 25 °C, unless otherwise specified)					
PARAMETER	TEST CONDITION	SYMBOL	VALUE	UNIT	
Thermal resistance junction to ambient air (1)		R <sub>thJA</sub>	375	K/W	
Maximum junction temperature		T <sub>j</sub>	150	°C	
Storage temperature range		T <sub>stg</sub>	-65 to +150	°C	
Operating temperature range		T <sub>op</sub>	-55 to +150	°C	

#### Note

(1) Valid provided that electrodes are kept at ambient temperature

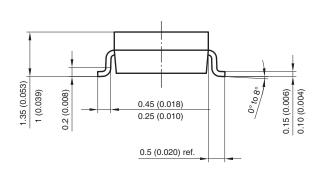


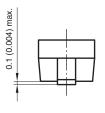
### www.vishay.com

# Vishay Semiconductors

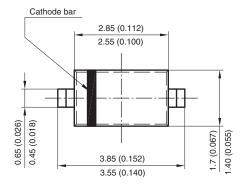
<b>ELECTRICAL CHARACTERISTICS</b> (T <sub>amb</sub> = 25 °C, unless otherwise specified)						
PARAMETER	TEST CONDITION	SYMBOL	MIN.	TYP.	MAX.	UNIT
	I <sub>F</sub> = 1 mA	V <sub>F</sub>	0.540		0.620	V
	I <sub>F</sub> = 10 mA	V <sub>F</sub>	0.660		0.740	V
Forward voltage	I <sub>F</sub> = 50 mA	$V_{F}$	0.760		0.860	V
	I <sub>F</sub> = 100 mA	V <sub>F</sub>	0.820		0.920	V
	I <sub>F</sub> = 200 mA	V <sub>F</sub>	0.870		1	V
Reverse current	V <sub>R</sub> = 50 V	I <sub>R</sub>			100	nA
neverse current	V <sub>R</sub> = 50 V, T <sub>j</sub> = 150 °C	I <sub>R</sub>			100	μΑ
Diode capacitance	$V_R = 0$ , $f = 1$ MHz, $V_{HF} = 50$ mV	C <sub>D</sub>			2.5	pF
Reverse recovery time	$I_F = I_R = (10 \text{ to } 100) \text{ mA}$ $I_R = 0.1 \text{ x } I_R, R_L = 100 \Omega$	t <sub>rr</sub>			4	ns

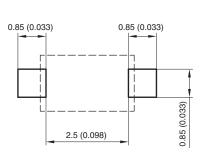
### PACKAGE DIMENSIONS in millimeters (inches): SOD-123





Mounting Pad Layout





Rev. 4 - Date: 24. Sep. 2009 Document no.: S8-V-3910.01-001 (4)



## **Legal Disclaimer Notice**

Vishay

## **Disclaimer**

ALL PRODUCT, PRODUCT SPECIFICATIONS AND DATA ARE SUBJECT TO CHANGE WITHOUT NOTICE TO IMPROVE RELIABILITY, FUNCTION OR DESIGN OR OTHERWISE.

Vishay Intertechnology, Inc., its affiliates, agents, and employees, and all persons acting on its or their behalf (collectively, "Vishay"), disclaim any and all liability for any errors, inaccuracies or incompleteness contained in any datasheet or in any other disclosure relating to any product.

Vishay makes no warranty, representation or guarantee regarding the suitability of the products for any particular purpose or the continuing production of any product. To the maximum extent permitted by applicable law, Vishay disclaims (i) any and all liability arising out of the application or use of any product, (ii) any and all liability, including without limitation special, consequential or incidental damages, and (iii) any and all implied warranties, including warranties of fitness for particular purpose, non-infringement and merchantability.

Statements regarding the suitability of products for certain types of applications are based on Vishay's knowledge of typical requirements that are often placed on Vishay products in generic applications. Such statements are not binding statements about the suitability of products for a particular application. It is the customer's responsibility to validate that a particular product with the properties described in the product specification is suitable for use in a particular application. Parameters provided in datasheets and / or specifications may vary in different applications and performance may vary over time. All operating parameters, including typical parameters, must be validated for each customer application by the customer's technical experts. Product specifications do not expand or otherwise modify Vishay's terms and conditions of purchase, including but not limited to the warranty expressed therein.

Except as expressly indicated in writing, Vishay products are not designed for use in medical, life-saving, or life-sustaining applications or for any other application in which the failure of the Vishay product could result in personal injury or death. Customers using or selling Vishay products not expressly indicated for use in such applications do so at their own risk. Please contact authorized Vishay personnel to obtain written terms and conditions regarding products designed for such applications.

No license, express or implied, by estoppel or otherwise, to any intellectual property rights is granted by this document or by any conduct of Vishay. Product names and markings noted herein may be trademarks of their respective owners.

# **X-ON Electronics**

Largest Supplier of Electrical and Electronic Components

Click to view similar products for Diodes - General Purpose, Power, Switching category:

Click to view products by Vishay manufacturer:

Other Similar products are found below:

MCL4151-TR3 MMBD3004S-13-F RD0306T-H RD0506LS-SB-1H RGP30G-E373 DSE010-TR-E BAQ333-TR BAQ335-TR BAQ33-GS18 BAS1602VH6327XT BAV17-TR BAV19-TR BAV301-TR BAW27-TAP HSC285TRF-E NSVBAV23CLT1G NTE525 1SS181-TP 1SS184-TP 1SS193,LF 1SS193-TP 1SS400CST2RA SBAV99LT3G SDAA13 LL4448-GS18 SHN2D02FUTW1T1G LS4150GS18 LS4151GS08 SMMBD7000LT3G FC903-TR-E 1N4449 1N4934-E3/73 1SS226-TP APT100DL60HJ RFUH20TB3S RGP30G-E354 RGP30M-E3/73 D291S45T MCL4151-TR BAS 16-02V H6327 BAS 21U E6327 BAS 28 E6327 BAS33-TAP BAS 70-02V H6327 BAV300-TR BAV303-TR3 BAW27-TR BAW56DWQ-7-F BAW56M3T5G BAW75-TAP