**Data Sheet** 


# **Doodle Labs ACM-DB-3 Industrial Wi-Fi Transceiver**

Dual Band – 5.x and 2.4 GHz, 3x3 MIMO, IEEE802.11ac transceiver

### **Product Family Overview**

Doodle Labs' portfolio of Industrial Wi-Fi transceivers offer the industry's best-in-class performance. These transceivers have high transmit power to achieve long range and offer the rugged construction to withstand operation in the extended temperature range. In addition, our transceivers feature high interference immunity that allows successful operation in today's congested Wi-Fi environments. The transceivers are FCC, CE, and IC certified and have been deployed in numerous demanding applications.

Figure 1. Top and bottom views of transceiver.





### **Target Applications**

The Doodle Labs Industrial Wi-Fi transceivers meet the demanding needs of customers across a broad range of industries. Examples include:

- Unmanned Vehicles Drones
- Unmanned Robots
- Industrial IoT applications
- Rugged/Military requirements with extended temperature and vibration resiliency
- Mesh Networking deployments
- Passenger Wi-Fi access aboard airplanes and trains
- Streaming HD Video Surveillance Cameras
- Wireless Infrastructure in harsh operating conditions of the Oil/Gas fields and Mines

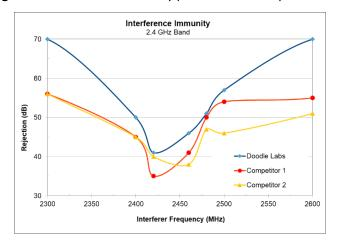


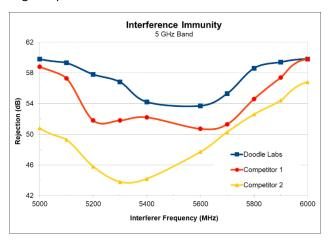
#### **Features**

Best-in-class features include:

- Modular FCC, CE and IC certifications to expedite system integration
- Integrated LNA for best-in-class Rx sensitivity to pick up low energy signals from mobile phones
- Up to 30 dBm of RF power to get the largest possible area coverage
- Extended temperature range from -40C to +85C.
- Electrical Stress protection on Antenna ports for outdoor operation
- Long product life cycle to meet the needs of Industrial IoT applications
- High interference immunity for Wi-Fi congested environment
- Hardware "RF Kill" feature to meet the FAA requirement for airborne applications
- High band isolation to support concurrent dual band operation for multi-band routers

Figure 2. Interference immunity performance compared to leading competitors.





## **ACM-DB-3 Specifications**

Table 1. Technical Specifications.

Ordering Code	ACM-DB-3M with MMCX connectors ACM-DB-3U with U.FL connectors
Special Features	<ul> <li>Extended lifespan with planned availability for long time</li> <li>Extreme Reliability, IPC Class 2 standard with Class 3 options</li> <li>Compliant to MIL-STD-202G, Qualified for high shock/vibration environments</li> </ul>
MAC Chipset	Qualcomm Atheros: QCA9890-BR4B with Extended Temperature range
Software Support	Open Source Linux Drivers <u>ath10k</u> for 11ac models <u>OpenWRT</u> (Wireless Router/Linux OS)



Contor Fraguency Bongo	5.180 GHz ~ 5.825 GHz 2.412 GHz ~ 2.484 GHz
Center Frequency Range	This varies by the regulatory domain
Channel Bandwidth*	20, 40 and 80 MHz channels
Radio Modulation/Data Rates (Dynamic Link Adaptation)	802.11ac: MCS0-9 (5.x GHz) 802.11a: 6, 9, 12, 18, 24, 36, 48 and 54 Mbps (5.x GHz) 802.11n: MCS0-23 (5.x and 2.4 GHz) 802.11b/g: 1, 2, 5.5, 6, 9, 11, 12, 18, 24, 36, 48 and 54 Mbps (2.4 GHz)
802.11ac Wave 1 Capabilities	<ul> <li>802.11 dynamic frequency selection (DFS) as an AP and Client</li> <li>Packet aggregation: A-MPDU (Tx/Rx), A-MSDU (Tx/Rx), Maximal ratio combining (MRC), Cyclic shift diversity (CSD), Frame aggregation, block ACK, 802.11e compatible bursting, Spatial multiplexing, cyclic-delay diversity (CDD), low-density parity check (LDPC), Space Time Block Code (STBC)</li> <li>Phy data rates up to 1.3 Gbps (80 MHz channel)</li> </ul>
802.11n version 2.0 Capabilities	<ul> <li>802.11 dynamic frequency selection (DFS) as an AP and Client</li> <li>Packet aggregation: A-MPDU (Tx/Rx), A-MSDU (Tx/Rx), Maximal ratio combining (MRC), Cyclic shift diversity (CSD), Frame aggregation, block ACK, 802.11e compatible bursting, Spatial multiplexing, cyclic-delay diversity (CDD), low-density parity check (LDPC), Space Time Block Code (STBC)</li> <li>Phy data rates up to 450 Mbps (40 MHz channel)</li> </ul>
Operating Modes	AP, Client, and Adhoc modes for Access Point, PtP, PtmP, and Mesh networks
MAC Protocol	TDD with Carrier Sense Multiple Access with Collision Avoidance (CSMA/CA)
Wireless Error Correction	FEC, ARQ
Wireless Data Security	128 bit AES, WEP, TKIP and WAPI hardware encryption. Support for IEEE 802.11d, e, h, i, k, r, v, w and time stamp standards
FIPS Certification	<ul> <li>Small packet size (96 bytes) in AES encryption at full packet rate.</li> <li>FIPS 140-2, Level 2 (Temper Evidence Shield), Loop back mode to facilitate FIPS AES certification.</li> </ul>



**Table 2.** Tx and Rx performance at 5 GHz.

Tx/Rx Specification	Radio Modulation	Coding Rate	Tx Power (±2dBm)²	Rx Sensitivity (Typ)
5 GHz (20 MHz Channel) – 11ac models				
802.11a, STBC	BPSK	1/2	27	-96
802.11a	64 QAM	3/4	22	-81
802.11ac, 802.11n	BPSK	1/2	27	-96
802.11ac, 802.11n	16 QAM	3/4	25	-84
802.11ac, 802.11n	64 QAM	5/6	22	-75
802.11ac	256 QAM	3/4	20	-72
5 GHz (40 MHz Channel) – 11ac models				
802.11ac, 802.11n	BPSK	1/2	27	-93
802.11ac, 802.11n	16 QAM	3/4	25	-81
802.11ac, 802.11n	64 QAM	5/6	22	-75
802.11ac	256 QAM	5/6	20	-68
5 GHz (80 MHz Channel) – 11ac models				
802.11ac	BPSK	1/2	26	-87
802.11ac	16 QAM	3/4	24	-78
802.11ac	64 QAM	5/6	21	-72
802.11ac	256 QAM	5/6	19	-65



**Table 3.** Tx and Rx performance at 2.4 GHz.

Tx/Rx Specification	Radio Modulation	Coding Rate	Tx Power (±2dBm) <sup>2</sup>	Rx Sensitivity (Typ)	
2.4 GHz (20 MHz Channel) – 11ac models					
802.11b Single Stream, STBC	1 Mbps	ССК	29	-100	
802.11g	64 QAM	3/4	24	-80	
802.11n	BPSK	1/2	29	-95	
802.11n	16 QAM	3/4	27	-83	
802.11n	64 QAM	5/6	24	-76	
2.4 GHz (40 MHz Channel) – 11ac models					
802.11n	BPSK	1/2	29	-91	
802.11n	16 QAM	3/4	27	-80	
802.11n	64 QAM	5/6	24	-73	

Note 1: It is advantageous to use the smallest channel bandwidth that can support the throughput requirements. Smaller bandwidths provide more channels to choose and help avoid interference issues.

Note 2: Total Tx power for all streams. Max allowed Tx power depends on the regulatory domain. De-rating of -1 dBm for U.FL connector.



 Table 4. Additional RF performance information.

Antenna Signal Strength	-35 to -85 dBm (Recommended), Absolute Maximum=+12 dBm
Interference Immunity	SAW filters on RF ports for immunity against high power cellular transmissions in the neighboring 2.4 GHz bands.
Antenna port isolation for concurrent operation	Up to +10 dBm signal strength for 5 GHz signal without degrading 2.4 GHz operation  Up to +5 dBm signal strength for 2.4 GHz signal without degrading 5.x GHz operation
Integrated Antenna Port Protection	10 kV
Receiver LNA Gain	>10 dB
Receiver Adjacent Channel Rejection (ACR)	>18 dB @ 11a, 6 Mbps (Typ)
Receiver Alternate Channel Rejection (ALCR)	>35 dB @ 11a, 6 Mbps (Typ)
Receive chain Noise Figure	+6 dB
Transmitter Adjacent Channel Leakage Power Ratio (ACLR)	45 dB (Fc ± ChBW)
Transmitter Spurious Emission Suppression	-40 dBc
RF Power control	In 0.5 dBm steps. Accuracy of power calibration loop ±2 dBm. Each transceiver individually calibrated and tested.
RF Hardware Disable (RF Kill)	Pin 20 of miniPCI-E interface. (Required for FAA compliance)
Control for External Power Amp	DC biased signal over RF ports
Spectral Analysis	8 bit resolution spectral FFTs available for software analysis



**Table 5.** Physical, Environment, and Other Specifications.

Host Interface	miniPCI-Express 1.2 Standard
Host CPU Board	Any CPU board with miniPCIe interface with minimum 6 mm connector height
Operating Voltage	3.3 Volts from miniPCI-Express connector
Power Consumption	5.3W @ Max power, in continuous data transfer mode on all chains 2.5W @ 20 dBm power (ETSI max), in continuous data transfer mode on all chains 0.9W in continuous data receive mode 250 mW in Sleep mode
Shield case temperature range (Operating)	-40°C to +85°C
Humidity (Operating)	0% – 95% (Non-condensing)
Dimensions	30x50x7 mm, 12 grams. High Res Photos – Mechanical drawings and 3D-CAD files available upon request
MTBF	27 years
Regulatory Requirements	Designed and Verified to meet various regulatory requirements. Formal testing and approval is required based on the Integrator's particular host platform and antenna type. The Integrator is also responsible for obtaining all required regulatory approvals in target markets for the finished product.
FCC ID	2AG87DLM168-3
CE/ETSI	Conforms with all the requirements of the European Directive 1999/5/EC – EN 301 893 V1.8.1, EN 300 328 V.1.8.1, EN 301 489-1 V1.9.2, EN 301 489-17 V2.2.1, EN 60950-1:2006 + A11:2009 + A1:2010 + A12:2011+ A2:2013
Industry Canada (IC)	21411-DLM1683
RoHS/WEEE Compliance	Yes. 100% Recyclable/Biodegradable packaging

### **X-ON Electronics**

Largest Supplier of Electrical and Electronic Components

Click to view similar products for WiFi Modules (802.11) category:

Click to view products by Doodle Labs manufacturer:

Other Similar products are found below:

SX-PCEAN2C-SP BCM43602KMLG 7265.NGWG.W ENW-49801A1JF WH-M2SD50NBT SX-680-2700-SP RN171-IRM481 FXX-3061-MIX 9668C52W10E EMIO-1533-00A2 EWM-W162M201E ISM43340-L77-TR BCM4352KMLG BCM43520KMLG BCM43217KMLG 7265.NGWWB.W PPC-WL-KIT02-R11 RC-CC2640-A M113DH3200PS3Q0 SX-PCEAN2c WT-01F WT32-S1 WT-01N ESP32-WROVER-IB(8MB) ESP32-WROOM-32D(16MB) ESP-WROOM-02D(4MB) ESP32-WROVER(IPEX 4MB) EAR00370 EAR00373 EAR00364 ATSAMW25H18-MR210PB1961 3168.NGWG MY-WF003U EWM-W188M201E EWM-W190H01E EWM-W190H02E 2700442 1012 1030 MOD-NRF8001 BTM-112 WIZFI250-H WT51822-S4AT WT8266-S2 TDKEZWIFI WIZFI210-CA RN171XVS-I/RM MRF24WG0MA-I/RM ATWILC1000-MR1100B ATWILC1000-MR110PB