

This is a thin, low-profile 2.0mm pitch connector 8.0mm in height after mounting and 4.5mm in width. It is designed to meet the demand for high-density connection of internal wires to printed circuit boards. It is compact, highly reliable and low in cost.

- Reliable contact
- Fully shrouded header
- Printed circuit board retention mechanism
- Surface mount model (SMT)

Specifications ——

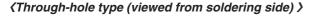
- Current rating: 2A AC, DC (AWG #24)
- Voltage rating: 100V AC, DC
- Temperature range: -25°C to +85°C (including temperature rise in applying
- electrical current) • Contact resistance: Initial value/ 10m Ω max. After environmental testing/ 20m Ω max.
- Insulation resistance: 1,000M Ω min.
- Withstanding voltage: 800V AC/ minute
- Applicable wire: AWG #32 to #24
- Applicable PC board thickness: 0.8 to 1.6mm
- * In using the products, refer to "Handling Precaution for Terminal and Connector" described on our website (Technical documents of Product information page).
- * Contact JST for details.
- * RoHS2 compliance.

Standards -

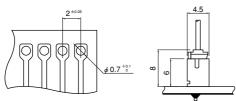
Recognized E60389

Side entry type

A R75087



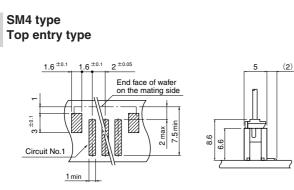




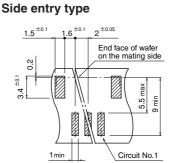
Note: 1. Tolerances are non-cumulative: ±0.05mm for all centers. 2. Hole dimensions differ according to the kind of PC board and piercing method. If PC boards made of hard material are used, the hole dimensions should be larger. The dimensions above should serve as a guideline. Contact JST for details.

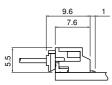
SM4 type

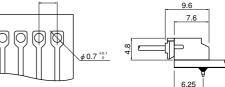
⟨SMT type (viewed from component side) ⟩



Note: 1. Tolerances are non-cumulative: ±0.05mm for all centers. 2. The dimensions above should serve as a guideline. Contact JST for details.

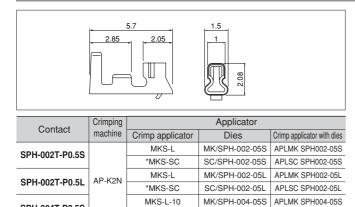






PH CONNECTOR

Contact



Model No.		Q'ty /				
Model No.	mm ²	AWG #	Insulation O.D. (mm)	reel		
SPH-002T-P0.5S	$0.05 \sim 0.22$	30~24	0.9~1.5	0.000		
SPH-002T-P0.5L	0.08 ~ 0.22	28~24	0.8~1.5	8,000		
SPH-004T-P0.5S	0.032~0.08	32~28	0.5~0.9	10,000		
Material and Finish						

Phosphor bronze, tin-plated (reflow treatment)

RoHS2 compliance Note:

APLSC SPH004-05S

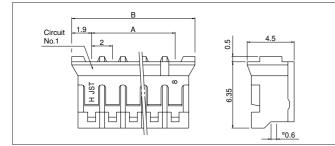
1. Contact JST for gold-plated products.

2. SPH-002T-P0.5L is low-insertion force type contact, for easier insertion/ withdrawal, which would be less resistant to the vibration. The crimp height is different from the standard.

3. Contact JST for details.

SPH-004T-P0.5S Note: *Strip-crimp applicator

Housing



*MKS-SC-10

SC/SPH-004-05S

<For reference> As the color identification,

the following alphabet shall be put in the underlined part. For availability, delivery and minimum order quantity, contact JST.

ex. PHR-2-00

(blank)...natural (white)

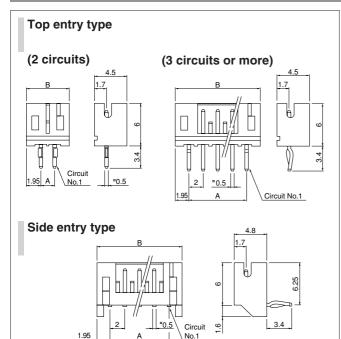
BK...black R...red TR...tomato red BL...blue Y...yellow

L...lemon yellow M...green D...orange N...brown

P...purple PK...pink H...gray LE...light blue

FY...vivid yellow DPK...dark pink

Through-hole type shrouded header



No.1

Circuits	Model No.	Dimens	Dimensions (mm)			
		A	B	Q'ty / box		
2	PHR-2	2.0	5.8	1,000		
3	PHR-3	4.0	7.8	1,000		
4	PHR-4	6.0	9.8	1,000		
5	PHR-5	8.0	11.8	1,000		
6	PHR-6	10.0	13.8	1,000		
7	PHR-7	12.0	15.8	1,000		
8	PHR-8	14.0	17.8	1,000		
9	PHR-9	16.0	19.8	1,000		
10	PHR-10	18.0	21.8	1,000		
11	PHR-11	20.0	23.8	1,000		
12	PHR-12	22.0	25.8	1,000		
13	PHR-13	24.0	27.8	1,000		
14	PHR-14	26.0	29.8	1,000		
15	PHR-15	28.0	31.8	1,000		
16	PHR-16	30.0	33.8	1,000		

PA 66, UL94V-0, natural (white)

RoHS2 compliance

0	Model No.		Dimensions (mm)		Q'ty / box	
Circuits	Top entry type	Side entry type	A	В	Top entry type	Side entry typ
2	B2B-PH-K-S	S2B-PH-K-S	2.0	5.9	1,000	1,000
3	B3B-PH-K-S	S3B-PH-K-S	4.0	7.9	1,000	1,000
4	B4B-PH-K-S	S4B-PH-K-S	6.0	9.9	1,000	500
5	B5B-PH-K-S	S5B-PH-K-S	8.0	11.9	1,000	500
6	B6B-PH-K-S	S6B-PH-K-S	10.0	13.9	1,000	500
7	B7B-PH-K-S	S7B-PH-K-S	12.0	15.9	500	500
8	B8B-PH-K-S	S8B-PH-K-S	14.0	17.9	500	250
9	B9B-PH-K-S	S9B-PH-K-S	16.0	19.9	500	250
10	B10B-PH-K-S	S10B-PH-K-S	18.0	21.9	500	250
11	B11B-PH-K-S	S11B-PH-K-S	20.0	23.9	500	250
12	B12B-PH-K-S	S12B-PH-K-S	22.0	25.9	400	250
13	B13B-PH-K-S	S13B-PH-K-S	24.0	27.9	250	250
14	B14B-PH-K-S	S14B-PH-K-S	26.0	29.9	250	250
15	B15B-PH-K-S	S15B-PH-K-S	28.0	31.9	250	200
16	B16B-PH-K-S	S16B-PH-K-S	30.0	33.9	250	200

Material and Finish

Post: Brass, copper-undercoated, tin-plated (reflow treatment) Wafer: PA 66, UL94V-0, natural (white)

RoHS2 compliance This product displays (LF)(SN) on a label.

<For reference> As the color identification,

the following alphabet shall be put in the underlined part.

For availability, delivery and minimum order quantity, contact JST.

ex. B2B-PH-K-oo

S...natural (white)

K...black R...red TR...tomato red

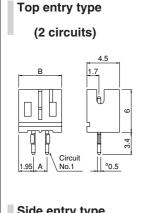
E...blue Y...yellow L...lemon yellow M...green

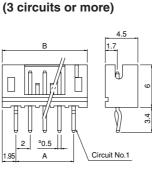
O...orange N...brown P...purple PK...pink H...gray

LE...light blue FY...vivid yellow (blank)...ivory

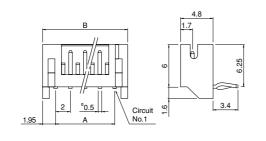
PH CONNECTOR

Through-hole type shrouded header (Low insertion force type)





Side entry type



Circuito	Model No.		Dimensions (mm)		Q'ty / box		
Circuits	Top entry type	Side entry type	Α	В	Top entry type	Side entry type	
2	B2B-PH-KL	S2B-PH-KL	2.0	5.9	1,000	1,000	
3	B3B-PH-KL	S3B-PH-KL	4.0	7.9	1,000	1,000	
4	B4B-PH-KL	S4B-PH-KL	6.0	9.9	1,000	500	
5	B5B-PH-KL	S5B-PH-KL	8.0	11.9	1,000	500	
6	B6B-PH-KL	S6B-PH-KL	10.0	13.9	1,000	500	
7	B7B-PH-KL	S7B-PH-KL	12.0	15.9	500	500	
8	B8B-PH-KL	S8B-PH-KL	14.0	17.9	500	250	
9	B9B-PH-KL	S9B-PH-KL	16.0	19.9	500	250	
10	B10B-PH-KL	S10B-PH-KL	18.0	21.9	500	250	
11	B11B-PH-KL	S11B-PH-KL	20.0	23.9	500	250	
12	B12B-PH-KL	S12B-PH-KL	22.0	25.9	400	250	
13	B13B-PH-KL	S13B-PH-KL	24.0	27.9	250	250	
14	B14B-PH-KL	S14B-PH-KL	26.0	29.9	250	200	
15	B15B-PH-KL	S15B-PH-KL	28.0	31.9	250	200	
16	B16B-PH-KL	S16B-PH-KL	30.0	33.9	250	200	

Material and Finish Post: Copper alloy, copper-undercoated, tin-plated (reflow treatment)

Wafer: PA 66, UL94V-0, gray

RoHS2 compliance This product displays (LF)(SN) on a label. <For reference> As the color identification,

the following alphabet shall be put in the underlined part.

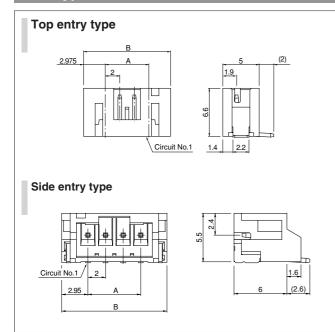
For availability, delivery and minimum order quantity, contact JST.

B2B-PH-KL-oo ex.

(blank)...gray

R...red E...blue S...natural (white)

SMT type shrouded header



	Model No.		Dime	O !! (
Circuits	Top entry type	Side entry type	А	В		Q'ty / reel
				Top entry type	Side entry type	1001
2	B2B-PH-SM4-TB	S2B-PH-SM4-TB	2.0	7.95	7.9	1,000
3	B3B-PH-SM4-TB	S3B-PH-SM4-TB	4.0	9.95	9.9	1,000
4	B4B-PH-SM4-TB	S4B-PH-SM4-TB	6.0	11.95	11.9	1,000
5	B5B-PH-SM4-TB	S5B-PH-SM4-TB	8.0	13.95	13.9	1,000
6	B6B-PH-SM4-TB	S6B-PH-SM4-TB	10.0	15.95	15.9	1,000
7	B7B-PH-SM4-TB	S7B-PH-SM4-TB	12.0	17.95	17.9	1,000
8	B8B-PH-SM4-TB	S8B-PH-SM4-TB	14.0	19.95	19.9	1,000
9	B9B-PH-SM4-TB	S9B-PH-SM4-TB	16.0	21.95	21.9	1,000
10	B10B-PH-SM4-TB	S10B-PH-SM4-TB	18.0	23.95	23.9	1,000
11	B11B-PH-SM4-TB	S11B-PH-SM4-TB	20.0	25.95	25.9	1,000
12	B12B-PH-SM4-TB	S12B-PH-SM4-TB	22.0	27.95	27.9	1,000
13	B13B-PH-SM4-TB	S13B-PH-SM4-TB	24.0	29.95	29.9	1,000
14	B14B-PH-SM4-TB	S14B-PH-SM4-TB	26.0	31.95	31.9	1,000
15	B15B-PH-SM4-TB	S15B-PH-SM4-TB	28.0	33.95	33.9	1,000
16	B16B-PH-SM4-TB	—	30.0	35.95	-	1,000

Material and Finish

Post: Copper alloy, copper-undercoated, tin-plated (reflow treatment) Wafer: PA, UL94V-0, natural (ivory) Solder tab: Brass, copper-undercoated, tin-plated (reflow treatment)

RoHS2 compliance This product displays (LF)(SN) on a label. Note: Contact JST for the top entry type headers with suction cap.

<For reference> As the color identification,

the following alphabet shall be put in the underlined part. For availability, delivery and minimum order quantity, contact JST.

ex. B2B-PH-SM4-oo-TB

(blank)...natural (ivory) R...red E...blue M...green L...lemon yellow K...black DPK...dark pink

JST 3

X-ON Electronics

Largest Supplier of Electrical and Electronic Components

Click to view similar products for Headers & Wire Housings category:

Click to view products by JST manufacturer:

Other Similar products are found below :

95000-104TRLF 10135584-644402LF DF62W-EP2022PCA 95000-106TRLF DF62W-2022SCA DF62W-EP2022PC 2203348 DF62W-2022SC 1084018 1029039 1084017 802-10-012-10-002000 1112640 1112639 000-34000 0009482033 0009507031 57102-S06-03LF 57202-S52-04LF PCN6-15S-2.5E 0039019024 58102-G61-06LF 582553-1 0009508121 0022285053 0050291907 018731A LY20-4P-DT1-P1E-BR 02.125.8002.8 60101931 60598-1 (Cut Strip) M1625-3R/100 61062-3 61082-181009 636-1427 638009-1 641938-9 641991-4 644168-1 647662-1 65039-019ELF 65817-002LF 65817-015LF 65863-015LF 66207-023LF 67016-026LF 67046-001LF 67095-007LF 67230-005LF 68002-116