
High voltage resistance chip resistors

**KTR** series

## Features

ROHM

- 1) Twice the rated voltage of conventional products..
- 2) Perfect for use in high voltage circuit. (Camera Flash circuit, etc)
- 3) ROHM resistors have obtained ISO9001 / ISO / TS16949 certification.
- 4) Corresponds to AEC-Q200.



## Products list

Part No.	Siz	ze	Rated power (70°C)	Limiting plement voltage	Temperature coefficient	Resistance tolerance	Resistance range		Operating temperature range	Automotive grade available
	(mm)	(inch)	(W)	(V)	(ppm/°C)	om/°C) (%) (Ω)		)	(°C)	avaliable
					<u>+2</u> 00	F(±1%)	1≦R≦10	(E24/96 series)		
KTR03	1608	0603	0.10	350	±100	F(±1%)	10≦R≦10M	(E24/96 series)	-55 ~ +155	Yes
				<u>+200</u>	J(±5%)	1≦R≦10M	(E24 series)			
KTR10	2012	0805	0.125	400	±100	F(±1%)	1≦R≦10M	(E24/96 series)	-55 ~ +155	Yes
NINIU	2012	0005	0.125	400	<u>+200</u>	J(±5%)	1≦R≦10M	(E24 series)	-55 ~ +155	res
KTR18	3216	1206	0.25	500	±100	F(±1%)	1≦R≦10M	(E24/96 series)	-55 ~ +155	Yes
<b>NIKIO</b>	3210	1200	0.25	500	<u>+2</u> 00	J(±5%)	1≦R≦10M	(E24 series)	-55 ~ +155	res
KTR25	3225	1210	0.33	0.33 600 ±100	±100	F(±1%)	1≦R≦10M	(E24/96 series)	-55 ~ +155	Yes
NI R23	5225	1210	0.33	000	<u>+200</u>	J(±5%)	1≦R≦10M	(E24 series)	-55~ +155	103

Ρ

1/4

\* E24 : Standard products, E96 : Custom products.

1

03 (1608 [0603])

10 (2012 [0805])

18 (3216 [1206])

25 (3225 [1210])

0

## Part number description

K T R
-------

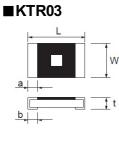
Part No. Size (mm [inch]) KTR (High voltage resistance chip resistors)

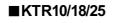
Packaging specifications code						
Part No.	Code	Packaging specifications	Quantity / Reel			
KTR03	EZP	Paper tape (4mmPtch)	5,000			
KTR10	EZP	Paper tape (4mmPtch)	5,000			
KTR18	EZP	Paper tape (4mmPtch)	5,000			
KTR25	JZP	Embossed tape (4mm Ptch)	4,000			

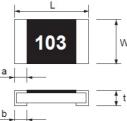
Resistance tolerance	Nominal resistance					
F( ±1% ) J ( ±5% )	Resistance code, 3 or 4 digits. 000 denotes jumper type.					
0(10/0)	Resistance Resistance tolerance code	•				
	F : 4 digits					
	J : 3 digits					
	EX.)					
	$1\Omega = 1R00 (\pm 1\%)$					
	1R0 (±5%)					
	10Ω = 10R0 (±1%)					
	100 (±5%)					
1MΩ = 1004 (±1%)						
	105 (±5%)					

100

## •Chip resistor dimensions and markings







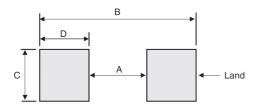
<Marking method>

There are three or four digits used for the calculation number w according to IEC code and "R" is used for the decimal point.

(Unit:mm)

Part No.	(mm)	(inch)	L	W	t	а	b	Marking existence
KTR03	1608	0603	1.60 ±0.10	0.80 ±0.10	0.45±0.10	0.30 ±0.20	0.30±0.20	No*
KTR10	2012	0805	2.00 ±0.10	1.25±0.10	0.55 ±0.10	0.30 ±0.20	0.40±0.20	Yes
KTR18	3216	1206	3.20 ±0.15	1.60±0.15	0.55 ±0.10	0.30 ±0.25	0.50 ±0.25	Yes
KTR25	3225	1210	3.20 ±0.15	2.50 ±0.15	0.55 ±0.10	0.30 ±0.25	0.50±0.25	Yes
	•						*Onlywi	th spuare mark

## •Land pattern example

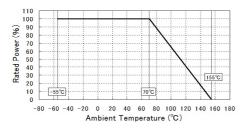


				(Unit:mm)
Dimensions Part No.	А	В	С	D
KTR03	1.0	2.0	0.8	0.5
KTR10	1.2	2.6	1.15	0.7
KTR18	2.2	4.0	1.5	0.9
KTR25	2.2	4.0	2.3	0.9

### •Derating curve

When the ambient temperature exceeds 70°C, power dissipation must be adjusted according to the derating curves below.

#### KTR03/10/18/25



## Characteristics

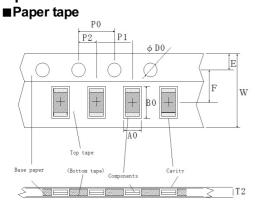
Testitems	Guaranteed >	Test conditions		
lest tierns	Resistor type	lest conditions		
Resistance	See P.1	20°C		
Variation of resistance with temperature	See P.1	Measurement: +25/-55, +25/+125°C		
Overload	±(2.0%+0.1Ω)	Test voltage is the smaller one of ① or ② ①Rated voltage(current)×2.5, 2s ②Maximum overload voltage ※		
Solderability	Anew uniform coating of minimum of 95% of the surface being immersed and no soldering damage.	Rosin-ethanol solution(25% weight) Soldering condition:245±5°C Duration of immersion:2.0±0.5s		
Resistance to soldering heat	$\pm(1.0\% \pm 0.05\Omega)$ No remarkable abnormality on the appearance.	Soldering condition: 260±5°C Duration of immersion: 10±1s		
Rapid change of temperature	±(1.0%+0.05Ω)	Test temp:-55°C~+125°C 5cycle		
Damp heat, steady state	±(3.0%+0.1Ω)	40°C, 93%(Relative humidity) Test time: 1,000h		
Endurance at 70°C	±(3.0%+0.1Ω)	Rated voltage(current),70°C 1.5h:ON-0.5h:OFF Test time : 1,000h		
Endurance	±(3.0%+0.1Ω)	155°C Test time : 1,000h		
Resistance to solvent	±(1.0%+0.05Ω)	23±5°C Immersion cleaning, Solvent: 2-propanol		
Bend strength of the end face plating	$\pm(1.0\% \pm 0.05\Omega)$ Without mechanical damage such as breaks.	-		

#### Maximum overload voltage (Test voltage)

KTR03	KTR10	KTR18	KTR25
500V	800V	1000V	1200V

Compliance Standard(s) : IEC60115-8 JISC 5201-8

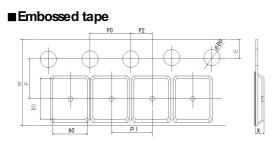
## •Tape dimensions



_	_				(Unit:mm)
Part No.	W	F	E	A0	B0
KTR03	8.0±0.3	3.5±0.05	1.75±0.1	1.1±0.1	1.9±0.1
KTR10	8.0 <u>±</u> 0.3	3.5±0.05	1.75 <i>±</i> 0.1	1.65 <sup>+0.2</sup> -0.1	2.4 <sup>+0.2</sup> -0.1
KTR18	8.0±0.3	3.5±0.05	1.75±0.1	1.95 <sup>+0.1</sup> -0.05	3.5 <sup>+0.15</sup> -0.05

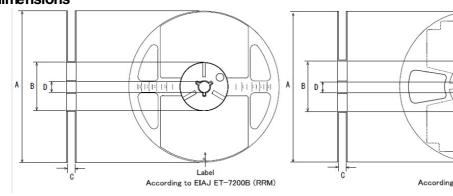
Part No.	D0	P0	P1	P2	K
KTR03	Ф1.5 <sup>+0.1</sup>	4.0±0.1	4.0±0.1	2.0±0.05	MAX1.1
KTR10	Ф1.5 <sup>+0.1</sup>	4.0±0.1	4.0±0.1	2.0±0.05	MAX1.1
KTR18	Ф1.5 <sup>+0.1</sup>	4.0±0.1	4.0±0.1	2.0±0.05	MAX1.1

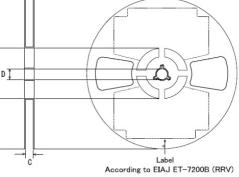




-					(Unit : mm)
Part No.	W	F	E	A0	B0
	8.0±0.3	3.5±0.05	1.75±0.1	3.0±0.1	3.5±0.1
KTR25	D0	P0	P1	P2	K
	Ф1.5 <sup>+0.1</sup> 0	4.0±0.1	4.0±0.1	2.0±0.05	MAX1.1

Reel dimensions





				(Unit : mm)
Part No.	А	В	С	D
KTR03				
KTR10	Ф180 <sup>0</sup> , г	Φ60 <sup>+1</sup>	9 <sup>+1.0</sup>	Ф13±0.2
KTR18	<sup>Φ100</sup> -1.5	400 <sub>0</sub>	<sup>9</sup> 0	ΨI3±0.2
KTR25				

# Notice

#### **Precaution on using ROHM Products**

1. If you intend to use our Products in devices requiring extremely high reliability (such as medical equipment <sup>(Note 1)</sup>, aircraft/spacecraft, nuclear power controllers, etc.) and whose malfunction or failure may cause loss of human life, bodily injury or serious damage to property ("Specific Applications"), please consult with the ROHM sales representative in advance. Unless otherwise agreed in writing by ROHM in advance, ROHM shall not be in any way responsible or liable for any damages, expenses or losses incurred by you or third parties arising from the use of any ROHM's Products for Specific Applications.

(Note1) Medical Equipment Classification of the Specific Ap	pplications
---	-------------

JAPAN	USA	EU	CHINA
CLASSI	CLASSI	CLASS II b	CLASSII
CLASSⅣ		CLASSⅢ	CLASSII

2. ROHM designs and manufactures its Products subject to strict quality control system. However, semiconductor products can fail or malfunction at a certain rate. Please be sure to implement, at your own responsibilities, adequate safety measures including but not limited to fail-safe design against the physical injury, damage to any property, which a failure or malfunction of our Products may cause. The following are examples of safety measures:

[a] Installation of protection circuits or other protective devices to improve system safety

[b] Installation of redundant circuits to reduce the impact of single or multiple circuit failure

- 3. Our Products are not designed under any special or extraordinary environments or conditions, as exemplified below. Accordingly, ROHM shall not be in any way responsible or liable for any damages, expenses or losses arising from the use of any ROHM's Products under any special or extraordinary environments or conditions. If you intend to use our Products under any special or extraordinary environments or conditions (as exemplified below), your independent verification and confirmation of product performance, reliability, etc, prior to use, must be necessary:
  - [a] Use of our Products in any types of liquid, including water, oils, chemicals, and organic solvents
  - [b] Use of our Products outdoors or in places where the Products are exposed to direct sunlight or dust
  - [c] Use of our Products in places where the Products are exposed to sea wind or corrosive gases, including Cl<sub>2</sub>, H<sub>2</sub>S, NH<sub>3</sub>, SO<sub>2</sub>, and NO<sub>2</sub>
  - [d] Use of our Products in places where the Products are exposed to static electricity or electromagnetic waves
  - [e] Use of our Products in proximity to heat-producing components, plastic cords, or other flammable items
  - [f] Sealing or coating our Products with resin or other coating materials
  - [g] Use of our Products without cleaning residue of flux (even if you use no-clean type fluxes, cleaning residue of flux is recommended); or Washing our Products by using water or water-soluble cleaning agents for cleaning residue after soldering
  - [h] Use of the Products in places subject to dew condensation
- 4. The Products are not subject to radiation-proof design.
- 5. Please verify and confirm characteristics of the final or mounted products in using the Products.
- 6. In particular, if a transient load (a large amount of load applied in a short period of time, such as pulse. is applied, confirmation of performance characteristics after on-board mounting is strongly recommended. Avoid applying power exceeding normal rated power; exceeding the power rating under steady-state loading condition may negatively affect product performance and reliability.
- 7. De-rate Power Dissipation depending on ambient temperature. When used in sealed area, confirm that it is the use in the range that does not exceed the maximum junction temperature.
- 8. Confirm that operation temperature is within the specified range described in the product specification.
- 9. ROHM shall not be in any way responsible or liable for failure induced under deviant condition from what is defined in this document.

#### Precaution for Mounting / Circuit board design

- 1. When a highly active halogenous (chlorine, bromine, etc.) flux is used, the residue of flux may negatively affect product performance and reliability.
- 2. In principle, the reflow soldering method must be used on a surface-mount products, the flow soldering method must be used on a through hole mount products. If the flow soldering method is preferred on a surface-mount products, please consult with the ROHM representative in advance.

For details, please refer to ROHM Mounting specification

#### **Precautions Regarding Application Examples and External Circuits**

- 1. If change is made to the constant of an external circuit, please allow a sufficient margin considering variations of the characteristics of the Products and external components, including transient characteristics, as well as static characteristics.
- 2. You agree that application notes, reference designs, and associated data and information contained in this document are presented only as guidance for Products use. Therefore, in case you use such information, you are solely responsible for it and you must exercise your own independent verification and judgment in the use of such information contained in this document. ROHM shall not be in any way responsible or liable for any damages, expenses or losses incurred by you or third parties arising from the use of such information.

#### **Precaution for Electrostatic**

This Product is electrostatic sensitive product, which may be damaged due to electrostatic discharge. Please take proper caution in your manufacturing process and storage so that voltage exceeding the Products maximum rating will not be applied to Products. Please take special care under dry condition (e.g. Grounding of human body / equipment / solder iron, isolation from charged objects, setting of lonizer, friction prevention and temperature / humidity control).

#### Precaution for Storage / Transportation

- 1. Product performance and soldered connections may deteriorate if the Products are stored in the places where:
  - [a] the Products are exposed to sea winds or corrosive gases, including Cl2, H2S, NH3, SO2, and NO2
  - [b] the temperature or humidity exceeds those recommended by ROHM
  - [c] the Products are exposed to direct sunshine or condensation
  - [d] the Products are exposed to high Electrostatic
- 2. Even under ROHM recommended storage condition, solderability of products out of recommended storage time period may be degraded. It is strongly recommended to confirm solderability before using Products of which storage time is exceeding the recommended storage time period.
- 3. Store / transport cartons in the correct direction, which is indicated on a carton with a symbol. Otherwise bent leads may occur due to excessive stress applied when dropping of a carton.
- 4. Use Products within the specified time after opening a humidity barrier bag. Baking is required before using Products of which storage time is exceeding the recommended storage time period.

#### **Precaution for Product Label**

A two-dimensional barcode printed on ROHM Products label is for ROHM's internal use only.

#### **Precaution for Disposition**

When disposing Products please dispose them properly using an authorized industry waste company.

#### Precaution for Foreign Exchange and Foreign Trade act

Since concerned goods might be fallen under listed items of export control prescribed by Foreign exchange and Foreign trade act, please consult with ROHM in case of export.

#### **Precaution Regarding Intellectual Property Rights**

- All information and data including but not limited to application example contained in this document is for reference only. ROHM does not warrant that foregoing information or data will not infringe any intellectual property rights or any other rights of any third party regarding such information or data.
- 2. ROHM shall not have any obligations where the claims, actions or demands arising from the combination of the Products with other articles such as components, circuits, systems or external equipment (including software).
- 3. No license, expressly or implied, is granted hereby under any intellectual property rights or other rights of ROHM or any third parties with respect to the Products or the information contained in this document. Provided, however, that ROHM will not assert its intellectual property rights or other rights against you or your customers to the extent necessary to manufacture or sell products containing the Products, subject to the terms and conditions herein.

#### **Other Precaution**

- 1. This document may not be reprinted or reproduced, in whole or in part, without prior written consent of ROHM.
- 2. The Products may not be disassembled, converted, modified, reproduced or otherwise changed without prior written consent of ROHM.
- 3. In no event shall you use in any way whatsoever the Products and the related technical information contained in the Products or this document for any military purposes, including but not limited to, the development of mass-destruction weapons.
- 4. The proper names of companies or products described in this document are trademarks or registered trademarks of ROHM, its affiliated companies or third parties.

#### **General Precaution**

- 1. Before you use our Products, you are requested to carefully read this document and fully understand its contents. ROHM shall not be in any way responsible or liable for failure, malfunction or accident arising from the use of any ROHM's Products against warning, caution or note contained in this document.
- 2. All information contained in this document is current as of the issuing date and subject to change without any prior notice. Before purchasing or using ROHM's Products, please confirm the latest information with a ROHM sales representative.
- 3. The information contained in this document is provided on an "as is" basis and ROHM does not warrant that all information contained in this document is accurate and/or error-free. ROHM shall not be in any way responsible or liable for any damages, expenses or losses incurred by you or third parties resulting from inaccuracy or errors of or concerning such information.

# **X-ON Electronics**

Largest Supplier of Electrical and Electronic Components

Click to view similar products for Thick Film Resistors category:

Click to view products by ROHM manufacturer:

Other Similar products are found below :

MCR03EZPFX3162 MCR004YZPJ332 201007J022KT4E 201007F1653T4E 201007F6652T4E 0603WAF137KT5E RTT204702FTE RTT203000FTE RTT2056R0FTE CR2010F470KE04Z RTT018451FTH RTT021802DTH 0402WGF510LTCE 0201WMJ0200TEE TR0603B26K7P0550Z 0201WMF5102TEE 1210W2J047KT5E YLR12-2-4F-W YLR12-2-30F-W HOT(0.25x1.3)-3.2-0R-I HOT(0.4x1.5)-5.2-0R-I HoT(0.45x1.5)-8.2-0R-I 0201WMF1103TEE 0201WMF7152TEE 1210W2J0124T5E 201007J010LT4E 201007J0360T4E 201007J0430T4E 1206W4F5231T5E 1210W2J0620T5E 201007J0822T4E 0201WMF1005TCE 0201WMF1212TCE 0201WMF1373TCE 0201WMF1400TCE 0201WMF2000TEE 0201WMF226JTCE 0201WMF2672TCE 0201WMF2803TCE 0201WMF357JTCE 0201WMF3743TCE 0201WMF430JTCE 0201WMF4990TCE 0201WMF5104TCE 0201WMF510JTEE 0201WMF5110TCE 0201WMF6652TEE 0201WMF6812TCE 0201WMF8200TCE 0201WMF9093TCE