

Subminiature Microtron® Fuses

MCRW Series, Fast-Acting, Wire-in-Air





Description

- · Axial-leaded fast-acting thru-hole fuse
- · Matte tin-plated copper lead wires
- High temperature epoxy plastic body, UL 94V0
- · Low resistance values

Electrical Characteristics		
% of Amp Rating Opening Time		
100%	4 hours minimum	
200%	5 seconds maximum	

Agency Information


- UL Recognition Guide & File numbers: JDYX2 & E195337.
- CSA Certification Record No: LR 701159 & Class No: 1422 30 and 1422 01.

Environmental Data

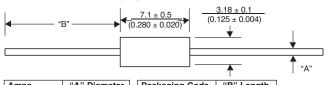
- Shock resistance: MIL-STD-202, Method 213B, Test Condition I (Sawtooth)
- Vibration resistance: MIL-STD-202, Method 201 (10-55Hz x 3 axis/ no load)
- · Moisture resistance: MIL-STD-202F, Method 106
- Soldering heat resistance: MIL-STD-202, Method 210 Top side (260°C, 20 sec)
- Salt spray: MIL-STD-202, Method 101, Test Condition B (48 Hours)
- Solderability MIL-STD-202, Method 208H
- Operating Temperating: -55°C to 125°C

Ordering

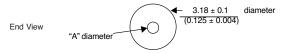
 Specify packaging and product code (i.e., TR1/MCRW100mA)



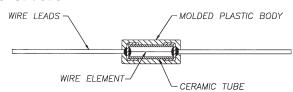
Dimensions - mm (in)



Amps	"A" Diameter	Packaging Code	"B" Length
100mA - 7A	0.025"	BK1	1.5"
10A - 15A	0.032"	TR1	1.13"



Construction



Specifications							
Part Number	Voltage Rating Vac/dc		rupting j* (amps) Vdc	Resistance (Ω)** Typical	Typical Melt I²t†	Typical Voltage Drop‡	
MCRW100mA	125	50	300	15.5	0.0006	3.00	
MCRW125mA	125	50	300	2.2	0.0009	0.61	
MCRW150mA	125	50	300	1.6	0.0015	0.54	
MCRW200mA	125	50	300	1.2	0.002	0.48	
MCRW250mA	125	50	300	0.85	0.004	0.43	
MCRW300mA	125	50	300	0.62	0.008	0.39	
MCRW375mA	125	50	300	0.49	0.012	0.35	
MCRW500mA	125	50	300	0.33	0.023	0.31	
MCRW750mA	125	50	300	0.19	0.056	0.25	
MCRW1A	125	50	300	0.13	0.10	0.22	
MCRW1.5A	125	50	300	0.07	0.25	0.18	
MCRW2A	125	50	300	0.054	0.27	0.24	
MCRW2.5A	125	50	300	0.041	0.50	0.22	
MCRW3A	125	50	300	0.031	0.9	0.20	
MCRW4A	125	50	300	0.023	1.6	0.19	
MCRW5A	125	50	300	0.018	3	0.17	
MCRW7A	125	50	300	0.012	7	0.15	
MCRW10A	125	50	300	0.007	21	0.098	
MCRW12A	125	50	300	0.006	35	0.093	
MCRW15A	125	50	300	0.004	63	0.088	

^{*} AC Interrupting Rating (Measured at designated voltage, 100%) DC Interrupting Rating (Measured at designated voltage, rise time of less than 50 microseconds, battery source)

COOPER Bussmann

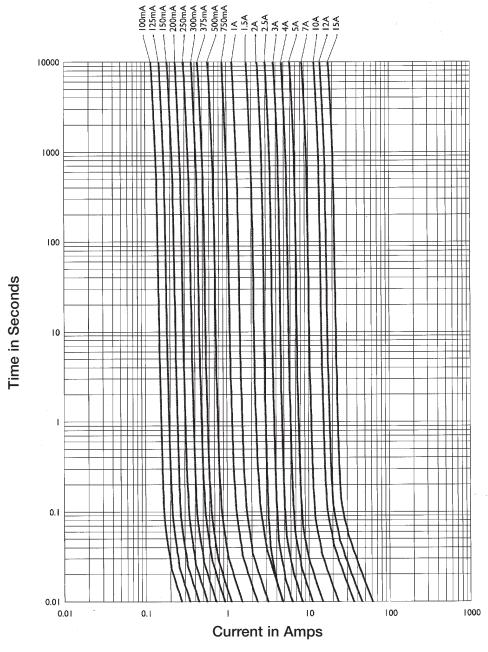
Data Sheet 4074

0709 BU-SB09024 Page 1 of 2

^{**} DC Cold Resistance (Measured at 10% of rated current)
† Typical Melting I²t (Measured with a battery bank at rated DC voltage, 10x-rated current, rise time of calibrated circuit less than 50 microseconds)

Typical Voltage Drop (Measured at rated current after temperature stabilizes)

Time-Current Curve



Packaging Code		
Packaging Code Prefix	Description	
BK1	1,000 fuses in bulk	
TR1	2,500 fuses on tape-and-reel per EIA-296-F @ 5 mm pitch and 52.4mm inside tape spacing	

The only controlled copy of this Data Sheet is the electronic read-only version located on the Cooper Bussmann Network Drive. All other copies of this document are by definition uncontrolled. This bulletin is intended to clearly present comprehensive product data and provide technical information that will help the end user with design applications. Cooper Bussmann reserves the right, without notice, to change design or construction of any products and to discontinue or limit distribution of any products. Cooper Bussmann also reserves the right to change or update, without notice, any technical information contained in this bulletin. Once a product has been selected, it should be tested by the user in all possible applications.

Life Support Policy: Cooper Bussmann does not authorize the use of any of its products for use in life support devices or systems without the express written approval of an officer of the Company. Life support systems are devices which support or sustain life, and whose failure to perform, when properly used in accordance with instructions for use provided in the labeling, can be reasonably expected to result in significant injury to the user.

© 2009 Cooper Bussmann St. Louis, MO 63178 www.cooperbussmann.com









0709 BU-SB09024 Page 2 of 2 Data Sheet 4074

X-ON Electronics

Largest Supplier of Electrical and Electronic Components

Click to view similar products for eaton manufacturer:

Other Similar products are found below:

BK1-S506-500-R BK-MDL-3-R BK1-S506-6-3-R BK1-S506-2-R MPI4040R4-1R5-R TDC600-10A 89096-015 8946K153 8961K155 M22-D-R-GB0/K11 M22-L-R/R M22S-ST-GB12 630NHG3B 63ET 6422 6580 CTX20-16-52LP-R CWL530FI CXM/CO/GP/R/BB 6HD36 714125 MBO-2 ESR5-NO-41-24VAC-DC 7314K36 7321K2 F02A-1-1/2A F02A-1-1/2AS F02A-1AS F02A-2AS F02A-3/4A F03A250V12A F03B125V4A MCR-4 MDA-2-8/10-R MDA-30A MDA-V-1/16 F60C500V10AS F60C500V15AS 7563K84 7634K36 MDQ-3/16 MDQ-7/10 MDQ-V-1/10 MDQ-V-1/14 MDQ-V-1/16 MDQ-V-1/2 MDQ-V-3/16 MDQ-V-3/16 MDQ-V-3/8 MDQ-V-6/10