

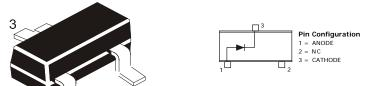
Continental Device India Limited

An ISO/TS 16949, ISO 9001 and ISO 14001 Certified Company





SILICON PLANAR SWITCHING DIODE



CMBD4148

SOT-23 Formed SMD Package

Marking CMBD4148 = 5H

High Speed Switching Diode

ABSOLUTE MAXIMUM RATINGS

DESCRIPTION	SYMBOL	VALUE	UNIT
Continuous Reverse Voltage	V _R	75	V
Repetitive Peak Reverse Voltage	V _{RRM}	100	V
Repetitive Peak Forward Voltage	I _{FRM}	500	mA
Forward Current	I _F	215	mA
Non Repetitive Peak Forward Current			
(per crystal)			
t=1 ms	I _{FSM}	4.0	Α
t=1ms	I _{FSM}	1.0	А
t=1s	I _{FSM}	0.5	Α
Storage Temperature Range	T _{stg}	- 55 to + 150	°C
Operating Junction Temperature	T _i	150	°C

THERMAL RESISTANCE

Junction to Ambient in free air	R _{th (j-a)}	500	K/W				

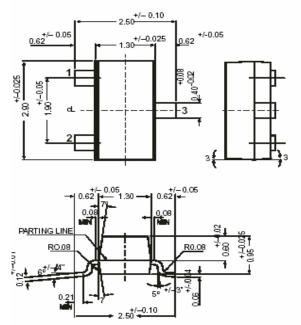
ELECTRICAL CHARACTERISTICS (T_a =25°C unless specified otherwise) per diode

DESCRIPTION	SYMBOL	TEST CONDITION	MIN	MAX	UNIT
Forward Voltage	V_{F}	I _F =10mA		1.0	V
Reverse Voltage Leakage Current	I _R	V _R =20V		25	nA
		V _R =75V		5.0	μΑ
		V _R =25V, T _J =150°C		30	μΑ
Forward Recovery Voltage	V_{fr}	$I_F=10\text{mA}, t_p=20\text{ns}$		1.75	V
Recovery Charge	Qs	I_F =10mA, to V_R =5V, R_L =100 Ω		45	рС
Diode Capacitance	C _d	V _R =0V, f=1MHz		2.0	pF
Reverse Recovery Time	t _{rr}	I_F =10mA to I_R =60mA R_L =100 Ω , measured at 1mA		4.0	ns

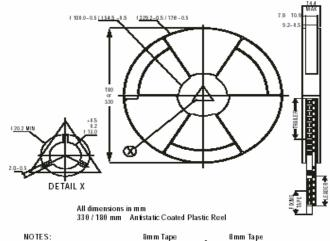
CMBD4148REV_2 161007E

SOT-23 Formed SMD Package

SOT-23 Formed SMD Package



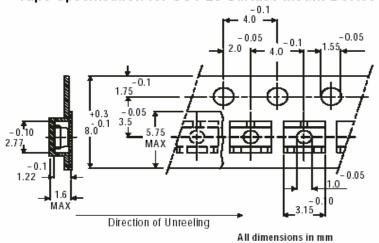
SOT-23 Package Reel Information Reel specifications for Packing (13"/7" reels)



| Size of Reel | Size of Reel | Size of Reel | 330 mm (13") | 180 mm (7") | No. of Devices | 10,000 Pcs | 3,000 Pcs

- The bandoler of 330 mm reel contains at least 10,000 devices.
 The bandoler of 180 mm reel contains at least 3,000 devices.
- No more than 0.5% missing devices / reel. 50 empty compartments for 330 mm reel.
 empty compartments for 180 mm reel.
- Three consecutive empty places might be found provided this gap is followed by 6
 consecutive devices.
- The carrier tape (leader) starts with at least 75 empty positions (equivalent to 330 mm). In order to fix the carrier tape a self adhesive tape of 20 to 50 mm is applied. At the end of the bandolier at least 40 empty positions (equivalent to 160 mm) are there.

Tape Specification for SOT-23 Surface Mount Device



Packing Detail

racking betain									
PACKAGE	STANDARD PACK		INNER CARTON BOX		OUTER CARTON BOX				
	Details	Net Weight/Oty	Size	Qty	Size	Oty	GrWt		
SOT-23 T&R	3K/reel	136 gm/3K pcs	3" x 7.5" x 7.5"	12 K	17" x 15" x 13.5"	192 K	12 kgs		
			9"x9"x9"	51 K	19" x 19" x 19"	408 K	28 kgs		
	10K/reel	415 gm/10K pcs	13" x 13" x 0.5"	10 K	17" x 15" x 13.5"	300 K	16 kgs		

CMBD4148REV_2 161007E

Customer Notes CMBD4148

SOT-23 Formed SMD Package

Component Disposal Instructions

- 1. CDIL Semiconductor Devices are RoHS compliant, customers are requested to please dispose as per prevailing Environmental Legislation of their Country.
- 2. In Europe, please dispose as per EU Directive 2002/96/EC on Waste Electrical and Electronic Equipment (WEEE).

Disclaimer

The product information and the selection guides facilitate selection of the CDIL's Semiconductor Device(s) best suited for application in your product(s) as per your requirement. It is recommended that you completely review our Data Sheet(s) so as to confirm that the Device(s) meet functionality parameters for your application. The information furnished on the CDIL Web Site/CD are believed to be accurate and reliable. CDIL however, does not assume responsibility for inaccuracies or incomplete information. Furthermore, CDIL does not assume liability whatsoever, arising out of the application or use of any CDIL product; neither does it convey any license under its patent rights nor rights of others. These products are not designed for use in life saving/support appliances or systems. CDIL customers selling these products (either as individual Semiconductor Devices or incorporated in their end products), in any life saving/support appliances or systems or applications do so at their own risk and CDIL will not be responsible for any damages resulting from such sale(s).

CDIL strives for continuous improvement and reserves the right to change the specifications of its products without prior notice.



CDIL is a registered Trademark of
Continental Device India Limited
C-120 Naraina Industrial Area, New Delhi 110 028, India.
Telephone + 91-11-2579 6150, 4141 1112 Fax + 91-11-2579 5290, 4141 1119
email@cdil.com www.cdilsemi.com

CMBD4148REV_2 161007E

X-ON Electronics

Largest Supplier of Electrical and Electronic Components

Click to view similar products for Diodes - General Purpose, Power, Switching category:

Click to view products by CDIL manufacturer:

Other Similar products are found below:

MCL4151-TR3 MMBD3004S-13-F RD0306T-H RD0506LS-SB-1H RGP30G-E373 DSE010-TR-E BAQ333-TR BAQ335-TR BAQ33-GS18 BAS1602VH6327XT BAV17-TR BAV19-TR BAV301-TR BAW27-TAP HSC285TRF-E NSVBAV23CLT1G NTE525 1SS181-TP 1SS184-TP 1SS193,LF 1SS193-TP 1SS400CST2RA SBAV99LT3G SDAA13 LL4448-GS18 SHN2D02FUTW1T1G LS4150GS18 LS4151GS08 SMMBD7000LT3G FC903-TR-E 1N4449 1N4934-E3/73 1SS226-TP APT100DL60HJ RFUH20TB3S RGP30G-E354 RGP30M-E3/73 D291S45T MCL4151-TR BAS 16-02V H6327 BAS 21U E6327 BAS 28 E6327 BAS33-TAP BAS 70-02V H6327 BAV300-TR BAV303-TR3 BAW27-TR BAW56DWQ-7-F BAW56M3T5G BAW75-TAP