

# **High Efficiency Thyristor**

1200 V


20 A

1.31 V

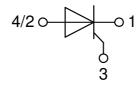
# Single Thyristor

Part number

CS19-12ho1S



Backside: anode



## Features / Advantages:

- Thyristor for line frequency
- Planar passivated chip
- Long-term stability

## **Applications:**

- Line rectifying 50/60 Hz
- Softstart AC motor control
- DC Motor control
- Power converter AC power control
- Lighting and temperature control

Package: TO-263 (D2Pak)

- Industry standard outline
- RoHS compliant
- Epoxy meets UL 94V-0

#### Terms \_Conditions of usage:

The data contained in this product data sheet is exclusively intended for technically trained staff. The user will have to evaluate the suitability of the product for the intended application and the completeness of the product data with respect to his application. The specifications of our components may not be considered as an assurance of component characteristics. The information in the valid application- and assembly notes must be considered. Should you require product information in excess of the data given in this product data sheet or which concerns the specific application of your product, please contact the sales office, which is responsible for you.

Due to technical requirements our product may contain dangerous substances. For information on the types in question please contact the sales office, which is responsible for you.

Should you intend to use the product in aviation, in health or live endangering or life support applications, please notify. For any such application we urgently recommend

to perform joint risk and quality assessments;
the conclusion of quality agreements;

- to establish joint measures of an ongoing product survey, and that we may make delivery dependent on the realization of any such measures.

IXYS reserves the right to change limits, conditions and dimensions.

Data according to IEC 60747 and per semiconductor unless otherwise specified

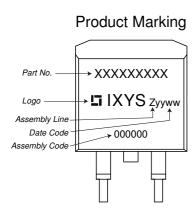
20150827b



Thyristo				<b>"</b> 	Ratings	1	!
Symbol	Definition	Conditions		min.	typ.	max.	Un
V <sub>RSM/DSM</sub>	max. non-repetitive reverse/forwa	rd blocking voltage	$T_{VJ} = 25^{\circ}C$			1300	
V <sub>RRM/DRM</sub>	max. repetitive reverse/forward bl	<u> </u>	$T_{VJ} = 25^{\circ}C$			1200	<u> </u>
R/D	reverse current, drain current	$V_{R/D} = 1200 \text{ V}$	$T_{VJ} = 25^{\circ}C$			50	μ
		$V_{R/D} = 1200 \text{ V}$	$T_{VJ} = 125^{\circ}C$			1	m
V <sub>T</sub>	forward voltage drop	$I_T = 20 A$	$T_{VJ} = 25^{\circ}C$			1.32	,
		$I_{T} = 40 \text{ A}$				1.65	,
		$I_T = 20 \text{ A}$	T <sub>vJ</sub> = 125°C			1.31	
		$I_T = 40 \text{ A}$				1.73	
I <sub>TAV</sub>	average forward current	T <sub>C</sub> = 110°C	T <sub>vJ</sub> = 125°C			20	
T(RMS)	RMS forward current	180° sine				31	
V <sub>T0</sub>	threshold voltage		T <sub>v.i</sub> = 125°C			0.86	
r <sub>⊤</sub>	slope resistance   for power lo	ess calculation only	***			22	m!
R <sub>thJC</sub>	thermal resistance junction to cas	e e				0.7	K/V
R <sub>thCH</sub>	thermal resistance case to heatsin				0.50		K/V
P <sub>tot</sub>	total power dissipation		T <sub>C</sub> = 25°C		0.00	170	۷
TSM	max. forward surge current	t = 10 ms; (50 Hz), sine	$T_{V,I} = 45^{\circ}C$			180	
TSM	max. Torward barge barrent	t = 8.3  ms; (60 Hz), sine	$V_R = 0 V$			195	
		t = 0.5  ms;  (50  Hz),  sine t = 10  ms;  (50  Hz),  sine	$T_{VJ} = 125^{\circ}C$			155	
		, , , , , , , , , , , , , , , , , , , ,					į
lo.	value for fueing	t = 8,3 ms; (60 Hz), sine	$V_R = 0 V$			165	Δ.
l²t	value for fusing	t = 10 ms; (50 Hz), sine	$T_{VJ} = 45^{\circ}C$			160	A <sup>2</sup>
		t = 8,3 ms; (60 Hz), sine	$V_R = 0 V$			160	A <sup>2</sup>
		t = 10 ms; (50 Hz), sine	$T_{VJ} = 125$ °C			120	A <sup>2</sup>
_		t = 8,3 ms; (60 Hz), sine	$V_R = 0 V$		_	115	
C,	junction capacitance	$V_R = 230 V f = 1 MHz$	$T_{VJ} = 25^{\circ}C$		9		р
$P_{GM}$	max. gate power dissipation	t <sub>P</sub> = 30 μs	$T_{c} = 125^{\circ}C$			5	٧
		t <sub>P</sub> = 300 μs				2.5	٧
P <sub>GAV</sub>	average gate power dissipation					0.5	٧
(di/dt) <sub>cr</sub>	critical rate of rise of current	$T_{VJ} = 150 {}^{\circ}\text{C}; f = 50 \text{Hz}$ re	petitive, $I_T = 60 \text{ A}$			150	<b>A</b> /μ
		$t_P = 200 \mu\text{s}; di_G/dt = 0.15 \text{A/}\mu\text{s};$					
		$I_{G} = 0.15 A; V = \frac{2}{3} V_{DRM}$ no	on-repet., $I_T = 20 \text{ A}$			500	$A/\mu$
(dv/dt) <sub>cr</sub>	critical rate of rise of voltage	$V = \frac{2}{3} V_{DRM}$	$T_{VJ} = 150$ °C			500	V/µ
		R <sub>GK</sub> = ∞; method 1 (linear voltag	ge rise)				
<b>V</b> <sub>GT</sub>	gate trigger voltage	$V_D = 6 V$	$T_{VJ} = 25^{\circ}C$			1.5	١
			$T_{VJ} = -40$ °C			2.5	,
I <sub>GT</sub>	gate trigger current	$V_D = 6 V$	$T_{VJ} = 25^{\circ}C$			28	m
u.		J.	$T_{VJ} = -40$ °C			50	m
V <sub>GD</sub>	gate non-trigger voltage	$V_D = \frac{2}{3} V_{DRM}$	$T_{VJ} = 150^{\circ}C$			0.2	,
I <sub>GD</sub>	gate non-trigger current	- D / C - DHM	. vg			3	m
-gb   <sub>L</sub>	latching current	t <sub>n</sub> = 10 μs	T <sub>vJ</sub> = 25°C			75	m
IL	latering current	r				73	1117
	holding ourrent	$I_G = 0.1 \text{ A}; \text{ di}_G/\text{dt} = 0.1 \text{ A}/\mu\text{s}$				<b>E</b> 0	m
l <sub>H</sub>	holding current	$V_D = 6 V R_{GK} = \infty$	$T_{VJ} = 25^{\circ}C$			50	m
t <sub>gd</sub>	gate controlled delay time	$V_D = \frac{1}{2} V_{DRM}$	$T_{VJ} = 25^{\circ}C$			2	μ
-		$I_G = 0.1 \text{ A}; di_G/dt = 0.1 \text{ A/}\mu\text{s}$					
t <sub>q</sub>	turn-off time	$V_R = 100 \text{ V}; I_T = 20 \text{ A}; V = \frac{2}{3}$			150		μ
		$di/dt = 10 A/\mu s dv/dt = 20 V/$	/μs t <sub>p</sub> = 200 μs				1 1 1



Package	Package TO-263 (D2Pak)			Ratings			
Symbol	Definition	Conditions	min.	typ.	max.	Unit	
I <sub>RMS</sub>	RMS current	per terminal			35	Α	
T <sub>VJ</sub>	virtual junction temperature		-40		125	°C	
T <sub>op</sub>	operation temperature		-40		100	°C	
T <sub>stg</sub>	storage temperature		-40		150	°C	
Weight				2		g	
<b>F</b> <sub>c</sub>	mounting force with clip		20	1	60	N	



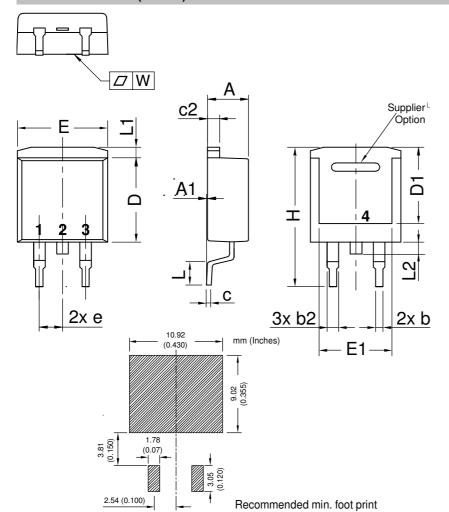
Ordering	Ordering Number	Marking on Product	Delivery Mode	Quantity	Code No.
Standard	CS19-12ho1S	CS19-12ho1S	Tape & Reel	800	501313
Alternative	CS19-12ho1S-TUB	CS19-12ho1S	Tube	50	473340

Similar Part	Package	Voltage class
CS19-12ho1	TO-220AB (3)	1200
CS19-08ho1	TO-220AB (3)	800
CS19-08ho1S	TO-263AB (D2Pak) (2)	800

Equiva	alent Circuits for	Simulation	* on die level	T <sub>vJ</sub> = 125 °C
$I \rightarrow V_0$	$R_0$	Thyristor		
V <sub>0 max</sub>	threshold voltage	0.86		V
$R_{0\;max}$	slope resistance *	19		mΩ

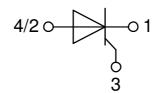


# Outlines TO-263 (D2Pak)



Dim.	Millimeter		Inches		
DIIII.	min	max	min	max	
Α	4.06	4.83	0.160	0.190	
A1	typ. 0.10		typ. 0.004		
A2	2.	41	0.095		
b	0.51	0.99	0.020	0.039	
b2	1.14	1.40	0.045	0.055	
С	0.40	0.74	0.016	0.029	
c2	1.14	1.40	0.045	0.055	
D	8.38	9.40	0.330	0.370	
D1	8.00	8.89	0.315	0.350	
D2	2.5		0.098		
Е	9.65	10.41	0.380	0.410	
E1	6.22	8.50	0.245	0.335	
е	2,54 BSC		0,100 BSC		
e1	4.28		0.169		
Н	14.61	15.88	0.575	0.625	
L	1.78	2.79	0.070	0.110	
L1	1.02	1.68	0.040	0.066	
W	typ. 0.02	0.040	typ. 0.0008	0.002	

All dimensions conform with and/or within JEDEC standard.





## **Thyristor**

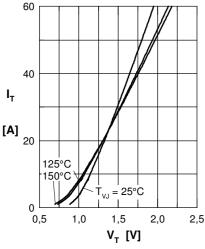


Fig. 1 Forward characteristics

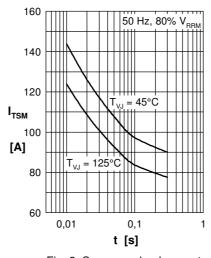


Fig. 2 Surge overload current

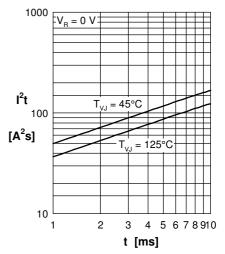


Fig. 3 I<sup>2</sup>t versus time (1-10 ms)

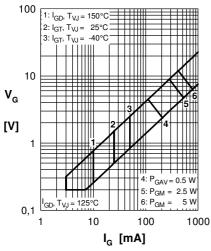


Fig. 4 Gate trigger characteristics

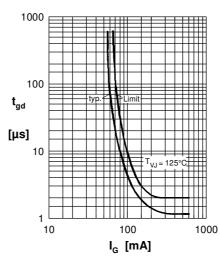


Fig. 5 Gate controlled delay time

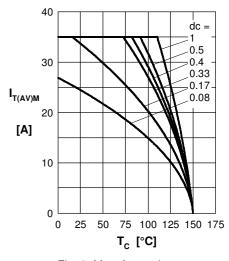


Fig. 6 Max. forward current at case temperature

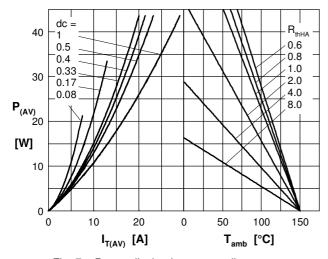


Fig. 7a Power dissipation versus direct output current Fig. 7b and ambient temperature

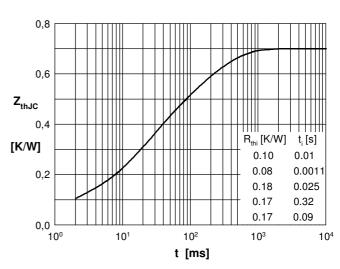


Fig. 8 Transient thermal impedance junction to case

# **X-ON Electronics**

Largest Supplier of Electrical and Electronic Components

Click to view similar products for SCRs category:

Click to view products by IXYS manufacturer:

Other Similar products are found below:

NTE5428 NTE5448 NTE5457 NTE5511 T1500N16TOF VT T720N18TOF T880N14TOF T880N16TOF TN1205H-6G TN1215-800B-TR
TS110-7UF TT104N12KOF-A TT104N12KOF-K TT162N16KOF-A TT162N16KOF-K TT330N16AOF VS-111RKI120PBF VS-16RIA100
VS-22RIA20 VS-2N5206 VS-2N685 VS-40TPS08A-M3 VS-50RIA10 057219R T1190N16TOF VT T1220N22TOF VT T201N70TOH
T830N14TOF T830N18TOF TD92N16KOF-A TT250N12KOF-K VS-ST180S12P0V VS-25RIA40 VS-16RIA120 VS-30TPS08PBF
TN1215-800G-TR NTE5427 NTE5442 X0405NF 1AA2 VS-ST300S20P0PBF T2160N28TOF VT TT251N16KOF-K VS-22RIA100 VS16RIA40 CR02AM-8#F00 VS-ST110S12P0VPBF TD250N16KOF-A GA301A VS-ST110S16P0 VS-10RIA10