# **SIEMENS**

#### Data sheet

### 3SU1102-0AB60-1BA0



ILLUMINATED PUSHBUTTON, 22MM, ROUND, PLASTIC, WHITE, FLAT BUTTON, MOMENTARY CONTACT TYPE, WITH HOLDER, 1NO, LED MODULE, WITH INTEGRATED LED 24V AC/DC, SCREW TERMINAL

Fig	ure	simi	lar
-----	-----	------	-----

product brand name	SIRIUS ACT
Product designation	Commanding and signaling devices
Design of the product	Pushbutton
Manufacturer article number	
<ul> <li>of supplied contact module</li> </ul>	3SU1400-1AA10-1BA0
<ul> <li>of supplied LED module</li> </ul>	3SU1401-1BB60-1AA0
<ul> <li>of the supplied holder</li> </ul>	3SU1500-0AA10-0AA0
<ul> <li>of the supplied actuator</li> </ul>	3SU1002-0AB60-0AA0

Actuator:		
Design of the operating mechanism	illuminated pushbutton with flat button	
Manner of function of the actuating element	Momentary contact type	
Product expansion optional Light source	Yes	
Color		
<ul> <li>of the actuating element</li> </ul>	White	
Material of the actuating element	plastic	
Shape of the actuating element	round	
Outer diameter of the actuating element	29.45 mm	
Number of contact modules	1	
Type of unlocking device	without	

Front ring:	
Product component front ring	Yes
Design of the front ring	Standard
Material of the front ring	plastic
Color of the front ring	black

Holder:	
Material of the holder	Plastic
Dionley.	
Display: Number of LED modules	1
General technical data:	
Product function	
positive opening	No
Product component	
Light source	Yes
Insulation voltage	
Rated value	320 V
Degree of pollution	3
Shock resistance	
• acc. to IEC 60068-2-27	Sinusoidal half-wave 50 g / 11 ms
Vibration resistance	
• acc. to IEC 60068-2-6	10 500 Hz: 5g
Surge voltage resistance Rated value	4 kV
Operating frequency maximum	3 600 1/h
Mechanical service life (switching cycles)	0.000.000
• typical	3 000 000
Electrical endurance (switching cycles)	40.000
• typical	10 000 000
Thermal current	10 A
Protection class IP	IP66, IP67, IP69(IP69K)
of the terminal	IP20
Equipment marking	
• acc. to DIN EN 61346-2	P
• acc. to DIN EN 81346-2	P
Design of the fuse link for short-circuit protection of	gG / Dz 10 A, quick-acting / Dz 10 A
the auxiliary switch with type of assignment 1 required	
Continuous current of the C characteristic MCB	10 A
Operating voltage	
• with AC	
— at 50 Hz Rated value	5 500 V
— at 60 Hz Rated value	5 500 V
• for DC Rated value	
— maximum	500 V
— minimum	5 V
— IIIIIIIIIIII	
Power Electronics:	
Contact reliability	One maloperation per 100 million (17 V, 5 mA), one maloperation

per 10 million (5 V, 1 mA)

Supply voltage:	
Supply voltage 1 of the light source with AC	
at 50 Hz Rated value	24 V
at 60 Hz Rated value	24 V
Supply voltage 1 of the light source for DC	
Rated value	24 V
Auxiliary circuit:	
Number of NC contacts	
• for auxiliary contacts	0
Number of NO contacts	
for auxiliary contacts	1
Number of CO contacts	
for auxiliary contacts	0
Design of the contact of the auxiliary contacts	Silver alloy
Connections/ Terminals:	
Type of electrical connection	
<ul> <li>of modules and accessories</li> </ul>	Screw-type terminal
Type of connectable conductor cross-section	
<ul><li>solid with core end processing</li></ul>	2x (0.5 0.75 mm²)
<ul> <li>solid without core end processing</li> </ul>	2x (1.0 1.5 mm²)
• finely stranded with core end processing	2x (0.5 1.5 mm²)
• finely stranded without core end processing	2x (1,0 1,5 mm²)
• for AWG conductors	2x (18 14)
Tightening torque	
<ul> <li>with screw-type terminals</li> </ul>	0.8 0.9 N·m
1	
Type of light source	LED
Color of the light source	white
Color of the light source	Willie
Ambient conditions:	
Ambient temperature	
during operation	-25 +70 °C
during storage	-40 +80 °C
Installation/ mounting/ dimensions:	
Mounting type	front mounting
of modules and accessories	Front plate mounting
Height	40 mm
Width	30 mm
Shape of the installation opening	round
Mounting diameter	22 mm

#### Certificates/ approvals:

Information- and Downloadcenter (Catalogs, Brochures,...) http://www.siemens.com/industrial-controls/catalogs

Industry Mall (Online ordering system)

http://www.siemens.com/industrymall

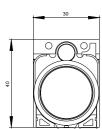
#### Cax online generator

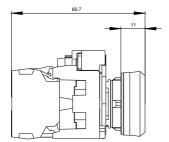
http://support.automation.siemens.com/WW/CAXorder/default.aspx?lang=en&mlfb=3SU11020AB601BA0

Service&Support (Manuals, Certificates, Characteristics, FAQs,...)

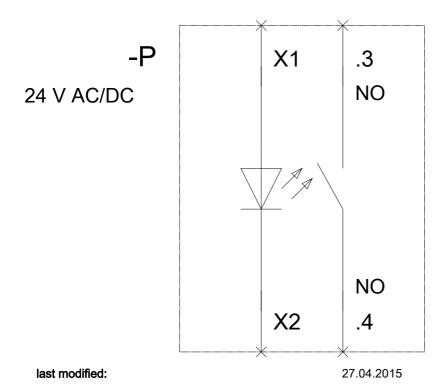
https://support.industry.siemens.com/cs/ww/en/ps/3SU11020AB601BA0

Image database (product images, 2D dimension drawings, 3D models, device circuit diagrams, EPLAN macros, ...) <a href="http://www.automation.siemens.com/bilddb/cax\_de.aspx?mlfb=3SU11020AB601BA0&lang=en">http://www.automation.siemens.com/bilddb/cax\_de.aspx?mlfb=3SU11020AB601BA0&lang=en</a>









## **X-ON Electronics**

Largest Supplier of Electrical and Electronic Components

Click to view similar products for Siemens manufacturer:

Other Similar products are found below:

5SJ4101-7HG40 5SJ4130-7HG40 5SL6120-7 5ST2144 5ST2167 5SX2125-7 5SX2132-7 5SX2320-7 5SX2340-7 5SX9200 5SY4106-8

5SY6220-7 6EP1334-3BA10-8AB0 6EP1935-6MD31 6EP3333-8SB00-0AY0 6ES5451-7LA11 6ES7322-1BF01-0AA0 6GK7142-7BX000AX0 6GK7177-1FA10-0AA0 D11CEU1 PD63F160 FXD63B175 8WA1011-2SF25 8WA1721 8WA1815 8WA8848-0AC 8WA8-8480AM 8WA8-848-0AN 8WA8-848-0AT 8WA8-848-0AX 8WA8-848-0BD 8WA8-848-0BF 8WA8-848-0BL 8WA8-848-0BP 8WA8-8480BQ 14DP32AC81 ED21B100 B32523-.47@400V-J B65541-T25-A48 B65549-E4-X23 B65812-B1512-T1 B66317-G0000-X127 B66337G0500-X127 B66417-G-X167 B82724-J 8WA1201 8WA1854 8WA1870 8WA8-848-0AK 8WA8-848-0AV